Sheffield Office Market

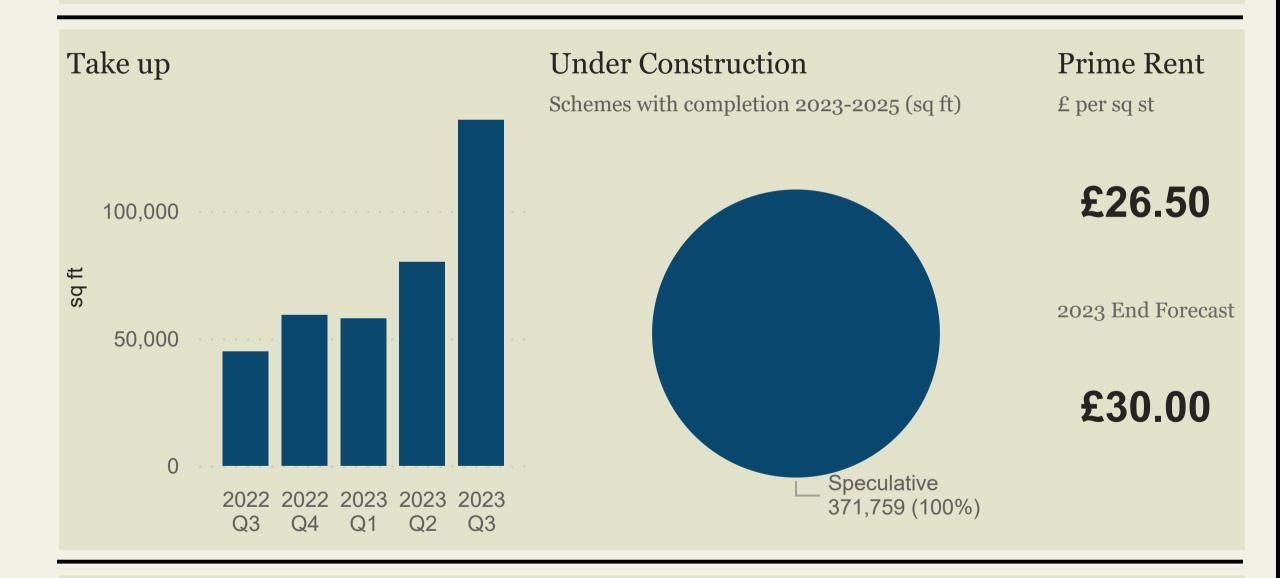
Q3 2023

Updated Quarterly, our dashboards provide a concise synopsis of activity in the UK regional office markets



Occupational

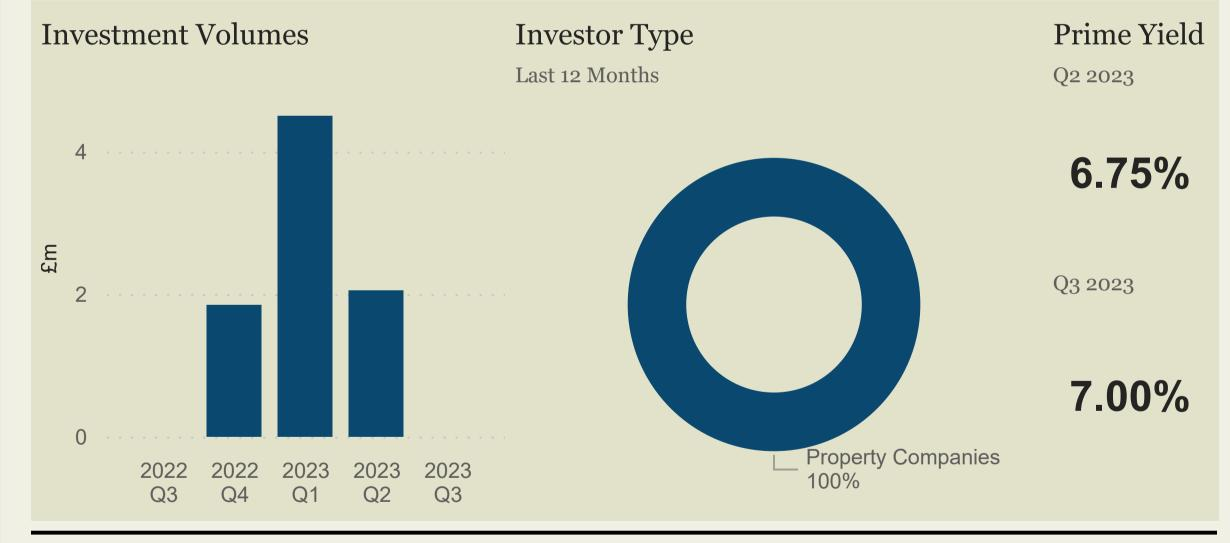
Demand Supply Grade A Number of Most Active Sector Vacancy Rate Take up Availability Deals sq ft sq ft **Professional** 135,942 22 6.75% 327,000 Services




	Headline	Building	Occupier	Size (sq ft)
Tran	Γransaction	Endeavour, Sheffield Digital Campus	BT Group	65,000

Investment

£0	-100%	0	7.00%	8.50%	0.5% (PA 2023-2027)	
Volumes £m	Qtr vs 10-Year Average	Number of Deals	Prime City Centre	Prime OOT	Forecast Total Return	
Activity			Yields	Yields		



Headline Building Price Purchaser Vendor
Transaction - - - - -





Peter Whiteley

++44 114 241 3903

Partner, Sheffield Commercial

peter.whiteley@knightfrank.com



