

GLOBAL LIFESTYLE REVIEW

A comparison of favourable tax locations and lifestyle factors

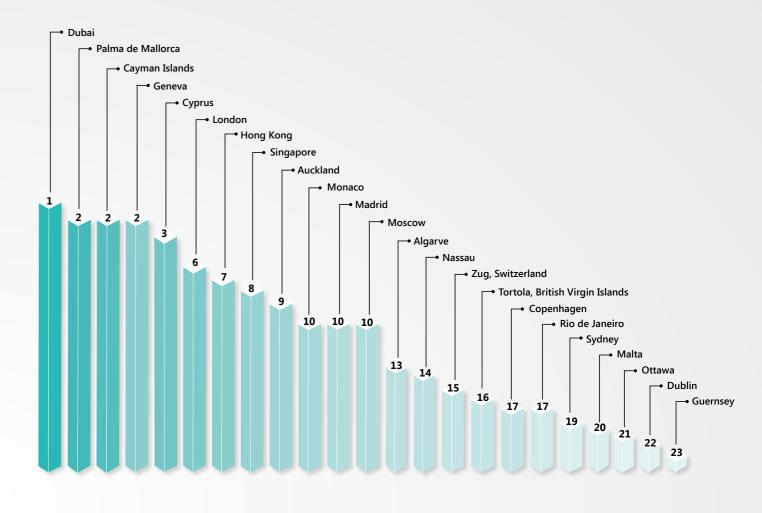
INTRODUCTION

Knight Frank is often approached by private individuals considering a relocation for their businesses and families. Usually initiated having been advised by wealth management and taxation teams, clients are often asked to focus on destinations that will maximise the efficiency of their tax arrangements rather than those offering the best lifestyle.

The Knight Frank Global Lifestyle review was therefore developed as a guide for individuals considering the lifestyle element of a potential location alongside the recommendations of their advisors. With our global network now extending to over 370 offices worldwide, Knight Frank is uniquely positioned to use the extensive experience and local area knowledge of our native teams to provide this initial overview. Should a particular location be of specific interest, our teams are on hand to provide more in-depth analysis. We have avoided making any suggestions regarding the potential taxation benefits of each location as this is not our area of expertise. If more bespoke advice is required this should be sought from a specialist.

We hope you enjoy this review, Knight Frank is on hand to advise and provide you with knowledge on lifestyle rather than fiscal savings alone to help you make an informed decision on your relocation and investments.

LIFESTYLE RANKINGS

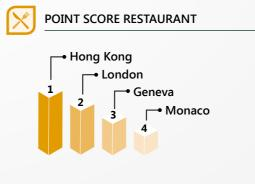


KEY FINDINGS

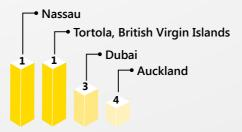
Whilst the rest of this report provides more in-depth observations on each of the selected locations, we felt that it may be interesting to note the overall leading locations, taking what we believe to be the key lifestyle factors into account.

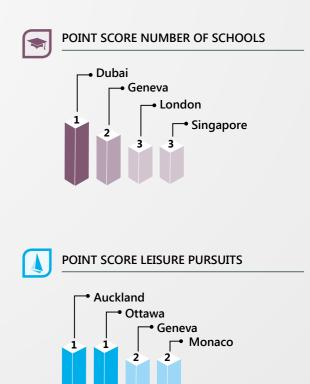
For the majority of individuals, these key factors were: education, climate, leisure pursuits and the availability of quality restaurants. Interestingly the majority of the more traditional locations did well in certain categories, but were further down the list on others. This gave us a clear message that if you want to find the best location across the board, providing there was a reasonable presentation in each category, consistency was key. On this basis, Dubai came out on top as it boasted a top three position in three out of the four categories, while the Cayman Islands and Mallorca were consistently strong but without very high scores in any given area. Of the other major cities, Geneva came out on top, closely followed by Hong Kong as both could offer strong figures in the education and restaurant categories, but were down in the sunshine index compared to others.

KEY LIFESTYLE RANKINGS



POINT SCORE HOURS OF SUNSHINE





LIFESTYLE COMPARISON

We felt that it might also be interesting to consider the different factors that may motivate a client when considering the lifestyle element of their relocation.

For example, whilst a young entrepreneur will want certain factors to support their lifestyle, a family is focused on different considerations. We therefore decided to demonstrate this by selecting three rather typical client genres; the entrepreneur, the family and the retiring couple.

The Entrepreneur

Moving due to success of a business, this individual needs political stability, ease of travel, good climate and an array of restaurants and bars for personal and business entertainment.

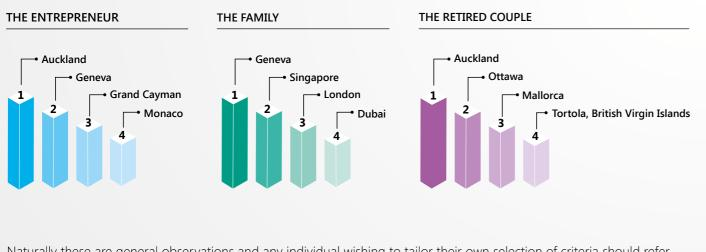
The Family

The initial drivers may be similar, however education and security are the key considerations. Leisure pursuits are also important to entertain a young family and entice them to stay at home during the holidays.

The Retired Couple

Quality of life, cost of living and personal security are the chief drivers, with a degree of interest in leisure pursuits, but mainly in ease of travel both for holidays and to visit family. After discussions with many clients on this subject, healthcare was often mentioned as another clear factor. All locations in our list offer numerous hospitals, but only a few offer specific medical speciality centres making it hard to make a comparison.

The overall outcome is very interesting with all three groups showing different results except for strong representation from both Auckland and Geneva. This was mainly due to being the top two locations in the Mercer's Quality of Living rankings and having low political risk. They also offer a variety of leisure pursuits and a well serviced airport. The results were as follows:



Naturally these are general observations and any individual wishing to tailor their own selection of criteria should refer to the databank on the last two pages of this report.

ICON SUITE

This icon suite has been developed to provide a quick reference guide to the Global Taxation Locations section of this review.

ICON		RESULTS BASED O
(Hours of sunshine	How many days of
	Cost of a premium bottle of champagne	What is the current 5* hotel or bar?
×	Number of Michelin starred restaurants	How many Michelir
	Number of international schools	How many internati
×	Distance to the airport	Is there a major inte three of the followin
	Available leisure pursuits	Which leisure pursui
	Average cost of a litre of petrol	What has been the
	Political risk	The risk of loss whe country's political st of assets, or restricti
0	Quality of life	Mercer conducts th companies and oth them on internatior 221 cities, ranked a
	Cost of living	Mercer's Cost of Liv calculate the cost of services. Discerning buy goods and serv
%	Property market performance	Residential market a Report 2013) (High

ON THE FOLLOWING RESPONSES

sunshine are there per year?

cost of a bottle of premium champagne in a

n starred restaurants (1* or above) are there?

tional schools are there within a 50km radius of the city?

ernational airport within 50km and a direct flight from ng: London, Paris, New York, Singapore and Moscow?

uits are located in the city or nearby (within 50km)?

average cost of a litre of petrol over the last 12 months?

en investing in a given country caused by changes in a structure or policies, such as tax laws, tariffs, expropriation tion in repatriation of profits.

he Quality of Living survey annually to help multinational ner organisations compensate employees fairly when placing nal assignments. Mercer's Quality of Living Index list covers against New York as the base city (Low = good).

ving information provides all the key elements needed to of living allowances, which is based on over 200 goods and g vendors reflect only those outlets where expatriates can vices of international quality (Low = good).

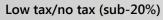
average price changes (PIRI data - Knight Frank Wealth n = good).

GLOBAL TAXATION MAP

Explanation of international taxation systems

ENGLAND DENMARK IRELAND 2 SWITZERLAND CHANNEL ISLANDS CANADA MONACO PORTUGAL CYPRUS GIBRALTAR UNITED ARAB EMIRATES MALTA THE BAHAMAS SPAIN BRITISH VIRGIN ISLANDS CAYMAN ISLANDS SINGAPORE BRAZIL

Α



Countries who offer a headline rate of tax on income and capital gains of 20% or less.

Remittance basis

В

Countries who offer a regime whereby foreigners can pay tax on their foreign income or capital gains in accordance with the amount remitted to that country.



C Favourable tax regime for new residents

Countries who offer tax breaks for new residents to their country on passive income and capital gains, or on pensions and/or income from employment.

RUSSIA



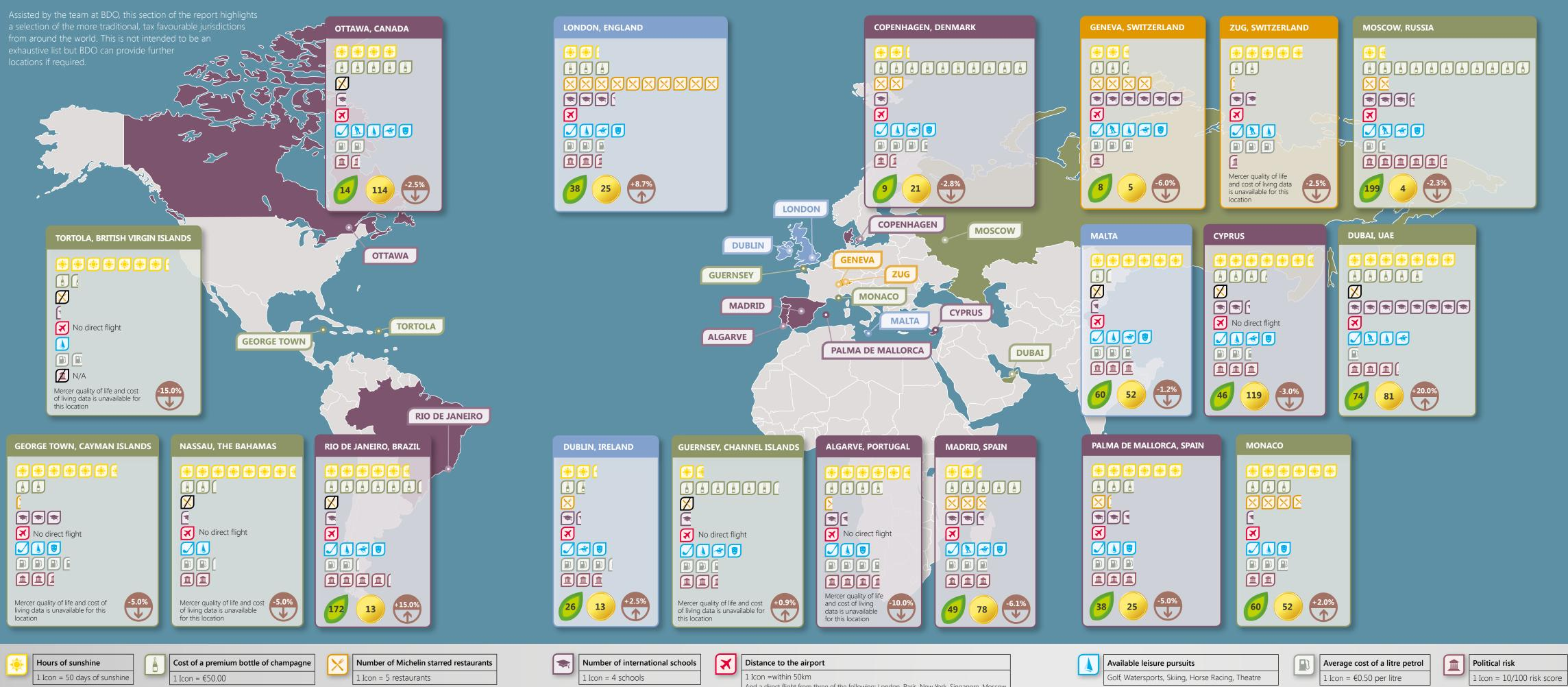
D Lump sum

Countries who offer a lump sum tax regime where an agreed amount of tax can be paid on an annual basis regardless of actual income earned and capital gains realised.

GLOBAL TAXATION LOCATIONS

THE AMERICAS

EUROPE AND MIDDLE EAST



And a direct flight from three of the following: London, Paris, New York, Singapore, Moscow

ASIA PACIFIC









DATA

How many days of sunshine are there per year?

City/Location				
Nassau	365	1		
Tortola, British Virgin Islands	365	1		
Dubai	350	3		
Auckland	348	4		
Cyprus	320	5		
Cayman Islands	320	5		
Palma de Mallorca	300	7		
Monaco	300	7		
Malta	300	7		
Rio de Janeiro	280	10		
Algarve	270	11		
Sydney	245	12		
Zug	240	13		
Singapore	186	14		
Ottawa	185	15		
Hong Kong	150	16		
Geneva	138	17		
Copenhagen	122	18		
Madrid	120	19		
London	120	20		
Dublin	113	21		
Moscow	82	22		
Guernsey	76	23		
Source: The Knight Frank Global Network				

City	Conversion to Euros	Conversion to US\$	Ranking
Malta	€63.50	\$82.74	1
Tortola, British Virgin Islands	€76.00	\$100.00	2
Dublin	€80.00	\$104.24	3
Auckland	€90.00	\$117.27	4
Singapore	€94.00	\$122.48	5
Cayman Islands	€104.00	\$138.12	6
Zug	€106.00	\$138.12	7
Nassau	€114.00	\$148.54	8
Geneva	€124.00	\$161.57	9
Palma de Mallorca	€140.00	\$182.42	10
Monaco	€150.00	\$195.45	11
Sydney	€157.00	\$204.57	12
London	€162.00	\$211.09	13
Cyprus	€175.00	\$228.03	14
Algarve	€195.00	\$254.09	15
Rio de Janeiro	€239.00	\$311.42	16
Dubai	€246.00	\$322.00	17
Madrid	€250.00	\$325.00	18
Ottawa	€274.00	\$357.02	19
Guernsey	€315.00	\$150.00	20
Hong Kong	€416.00	\$542.05	21
Copenhagen	€499.00	\$650.20	22
Moscow	€544.00	\$708.83	23
		Exchange rate	e as at April 2013

How many international schools are there within 50km radius of the city?

City	Number of international schools within 50km radius	School	Day student 16-18yrs	Conversion to US\$	Ranking
Dubai	32	American Academy of Dubai	AED 69,186	\$18,834	1
Geneva	25	International School of Geneva	CHF 30,755	\$31,701	2
London	13	ACS Cobham International School	£11,575	\$17,900	3
Singapore	13	Chatsworth International School	S\$26,735	\$20,761	3
Moscow	13	International School of Moscow	€20,235.00	\$26,306	3
Cayman Islands	12	Cayman International School	CI\$16,066	\$19,051	6
Palma de Mallorca	10	Institut D'Educacio Secundaria Son Pacs	€9,510	\$12,363	7
Madrid	10	Kings College	€9,590	\$12,487	7
Cyprus	9	American International School in Cyprus	€13,080	\$17,004	8
Hong Kong	9	Canadian International School of Hong Kong	HK\$ 140,300	\$18,070	8
Zug	7	International School of Zug	CHF 32,000	\$33,817	11
Algarve	6	International School of the Algarve	€16,000	\$22,000	12
Dublin	5	International School of Dublin	€8,200	\$10,660	13
Copenhagen	4	Copenhagen International School	Krone 138,000	\$22,989	14
Sydney	4	International Grammar School	AUS\$15,276	\$23,619	14
Guernsey	3	No Baccalaureate fee-paying school	£8,151	\$12,390	16
Auckland	3	St Cuthberts School	NZ\$18,920	\$16,000	16
Ottawa	3	Elmwood school	CAD 20,400	\$19,800	16
Rio de Janeiro	3	American School of Rio de Janeiro	R\$65,328	\$32,354	16
Malta	2	Verdala International School	€7,686	\$9,992	20
Nassau	2	St Andrews School	BSD\$12,000	\$12,000	20
Monaco	2	International School of Monaco	€19,800	\$25,740	20
Tortola, British Virgin Islands	1	Cedar International School	\$15,986	\$15,986	21
				Source: The Knight Fi	ank Global Net

How many Michelin starred restaurants (1* or above) are there?

City	How many Michelin-starred restaurants are there?	Ranking
Hong Kong	69	1
London	49	2
Geneva	20	3
Monaco	18	4
Madrid	14	5
Copenhagen	10	6
Moscow	7	7
Palma de Mallorca	5	8
Dublin	4	9
Algarve	2	10
Zug	1	11
Cayman Islands	1	11
Dubai	0	12
Singapore	0	12
Rio de Janeiro	0	12
Cyprus	0	12
Sydney	0	12
Malta	0	12
Guernsey	0	12
Ottawa	0	12
Auckland	0	12
Nassau	0	12
Tortola, British Virgin Islands	0	12

Source: The Knight Frank Global Network

How far is the closest major International Airport?

	York, Singapore and Moscow?	Ranking
1.6km	N	1
5km	Y	2
5.2km	N	3
6km	Y	4
8km	Y	5
10km	Y	6
10.3km	Y	7
11.5km	Y	8
11.8km	N	9
12.8km	Y	10
13km	N	11
13.7km	N	12
14.5km	Y	13
15km	Y	14
20km	Y	15
22km	Y	16
23km	Y	17
24km	Y	18
31km	Y	19
43km	Υ	20
50km	Υ	21
55km	N	22
78km	N	23
	5.2km 6km 6km 10km 10.3km 11.5km 11.5km 12.8km 13.7km 13.7km 14.5km 14.5km 20km 22km 23km 23km 24km 31km 43km 50km 55km	Szkm N 6km Y 8km Y 10km Y 10km Y 10.3km Y 11.5km Y 11.8km N 12.8km Y 13km N 13.7km N 14.5km Y 20km Y 20km Y 22km Y 23km Y 24km Y 31km Y 31km Y 50km Y 55km N 78km N

What leisure pursuits are located in or nearby?

City/Location	What le	isure pursu	its are located i	n or nearby (with	nin 50km)	Total
	Golf	Skiing	Watersports	Horse Racing	Theatre	(out of 5
Auckland	1	1	1	1	1	5
Ottawa	1	1	1	1	1	5
Madrid	1	1	0	1	1	4
Singapore	1	0	1	1	1	4
London	1	0	1	1	1	4
Dubai	1	1	1	1	0	4
Rio de Janeiro	1	0	1	1	1	4
Cyprus	1	0	1	1	1	4
Copenhagen	1	0	1	1	1	4
Malta	1	0	1	1	1	4
Moscow	1	1	0	1	1	4
Guernsey	1	0	1	1	1	4
Geneva	1	1	1	0	1	4
Monaco	1	1	1	0	1	4
Algarve	1	0	1	0	1	3
Sydney	1	0	1	0	1	3
Hong Kong	0	0	1	1	1	3
Cayman Islands	1	0	1	0	1	3
Palma de Mallorca	1	0	1	0	1	3
Dublin	1	0	0	1	1	3
Zug	1	1	1	0	0	3
Nassau	1	0	1	0	0	2
Tortola, British Virgin Islands	0	0	1	0	0	1
				So	urce: The Kr	night Frank

What has been the average cost of a litre of petrol over the last 12 months?

City/Location	What has been the average cost of a litre of petrol over the last 12 months?	Conversion to Euros	Conversion to US\$	
Dubai	0.47 USD	€0.38	\$0.47	1
Moscow	£0.60	€0.75	\$0.93	2
Tortola, British Virgin Islands	\$1.05	€0.80	\$0.99	3
Ottawa	CAD 1.26	€1.01	\$1.26	4
Singapore	S\$1.70	€1.07	\$1.32	5
Nassau	BSD\$1.45	€1.10	\$1.36	6
Sydney	AUS\$1.45	€1.14	\$1.41	7
Rio de Janeiro	R\$2.90 (approximatelly US\$1.53)	€1.16	\$1.43	8
Guernsey	£1.16	€1.26	\$1.56	9
Cyprus	€1.30	€1.30	\$1.61	10
Malta	€1.35	€1.35	\$1.67	11
Auckland	NZ\$2.13	€1.37	\$1.70	12
Geneva	CHF 1.67	€1.39	\$1.72	13
Monaco	€1.39	€1.39	\$1.72	13
Madrid	€1.40	€1.40	\$1.73	15
Palma de Mallorca	€1.41	€1.41	\$1.75	16
Zug	CHF 1.80	€1.50	\$1.86	17
Cayman Islands	US\$1.90	€1.54	\$1.90	18
Dublin	€1.60	€1.60	\$1.98	19
London	£1.33	€1.66	\$2.06	20
Hong Kong	HK\$16	€1.66	\$2.06	20
Copenhagen	£1.37	€1.71	\$2.12	22
Algarve	€1.76	€1.76	\$2.18	23

Cost of Living

City	Mercer Ranking	Ranking
Cyprus	119	1
Ottawa	114	2
Mumbai	95	3
Dubai	81	4
Madrid	78	5
Munich	78	5
Dublin	72	7
Palma de Mallorca	66	8
Auckland	56	9
Malta	52	10
Monaco	52	10
Guernsey	52	10
Cayman Islands	52	10
London	25	14
Copenhagen	21	15
Rio de Janeiro	13	16
Sydney	11	17
Hong Kong	9	18
Singapore	6	19
Geneva	5	20
Moscow	4	21
Algarve	N/A	
Zug	N/A	
Nassau	N/A	
Tortola, British Virgin Islands	N/A	

What is the political risk?

Ranking 1 1 2 3 </th <th></th> <th></th>		
 1 1 2 3 3 3 3 3 3 3 3 3 4 5 		
3 4 5)	Ranking
3 4 5		1
3 4 5		1
3 4 5		2
3 4 5		3
4 5		3
		4
Global Network		5
CICCUI I ICCITOIR	Globa	al Network

City	Risk score (100 = most risky)	Ranking
Zug	5	1
Geneva	10	2
Auckland	10	2
Singapore	11	4
Hong Kong	15	5
Copenhagen	15	5
Ottawa	17	7
Sydney	18	8
Nassau	20	9
Monaco	22	10
Cayman Islands	25	11
London	26	12
Guernsey	26	12
Dublin	28	14
Malta	28	14
Cyprus	30	16
Palma de Mallorca	30	16
Madrid	30	16
Dubai	33	19
Algarve	35	20
Rio de Janiero	43	21
Moscow	54	22
Tortola, British Virgin Islands	N/A	23
		Source : EIU

Quality of Living

City	Mercer Ranking (Low = Good, High = Worst)	Ranking
Auckland	3	1
Geneva	8	2
Copenhagen	9	3
Sydney	11	4
Ottawa	14	5
Singapore	25	6
Dublin	26	7
London	38	8
Palma de Mallorca	40	9
Cyprus	46	10
Madrid	49	11
Malta	60	12
Monaco	60	12
Guernsey	60	12
Cayman Islands	60	12
Hong Kong	70	16
Dubai	74	17
Rio de Janeiro	172	18
Moscow	199	19
Algarve	N/A	
Zug	N/A	
Nassau	N/A	
Tortola, British Virgin Islands	N/A	
		Source: Mercer



FROM ABU DHABI TO DUBAI



DUBAI'S ADDRESSES ARE AS RENOWNED





Contacts



Khawar Khan Research Manager +971 56 110 8971 khawar.khan@me.knightfrank.com



Helen Tatham Director of Residential +971 56 783 5523 helen.tatham@me.knightfrank.com



Sarah May-Brown International Project Marketing – Associate Director +971 50 613 8350 sarah.may-brown@me.knightfrank.com



Nicola Milton Marketing and PR +971 56 611 6368 nicola.milton@me.knightfrank.com

KNIGHT FRANK KNOWS THE UAE

Helen Tatham, Residential Director in our office, is renowned for her years of experience and in-depth knowledge of the UAE's most desirable addresses.

Like her colleagues throughout our global network, she knows exactly how to market the finest homes to buyers across the globe.

Discover how Knight Frank can help with your property requirements.

04 451 2000 KnightFrank.ae

Available on the App Store

IMPORTANT NOTICE

2. Independent advice: You must take specific independent advice from your professional advisors in all cases. In preparing this review, we do not imply or establish any advisory or professional relationship. We do not have any relevant authorisation from the Financial Services Authority to undertake regulated activities.

4. This report is published for general information only and not to be relied upon in any way. Although high standards have been used in the preparation of the information analysis, views and projections presented in this report, no responsibility or liability whatsoever can be accepted by Knight Frank for any loss or damage resultant from any use of, reliance on or reference to the contents of this document. Reproduction of this report in whole or in part is not allowed without prior written approval of Knight Frank to the form and content within which it appears.

127999.

AS THE LOCAL KNIGHT FRANK TEAMS

1. No reliance on contents: This is only a general review of lifestyle elements relating to some locations which may have been suggested or recommended to you by your external advisors. It is not definitive and is not intended to give advice. It must not be relied upon in any way. So far as applicable laws allow, no responsibility or liability whatsoever will be accepted for any errors or for any loss or damage resulting from any use of or reference to the contents. As a general review prepared using information from various people, including several Members of the Knight Frank Global Network and external sources, this review does not necessarily represent the view of Knight Frank in any respect.

3. Intellectual property: © Knight Frank LLP 2013. All rights reserved. Copying, modification or reproduction of this review in whole or in part is not permitted without the prior written approval of Knight Frank LLP.

Knight Frank UAE Limited - Abu Dhabi, is a foreign branch with registration number 1189910. Our registered office is: Plot C210, East 4/2, Al Muroor Street, Abu Dhabi, UAE, PO Box 3520.

Knight Frank UAE Limited - Dubai: "PSIREB" RERA ORN: 11964 trading as Knight Frank with registration number 653414. Our registered office is: Unit 611 Building 4, Emaar Business Park, Dubai, UAE, PO Box

5. Members of the Knight Frank Global Network: References to Knight Frank may be to, or include, any Member of the Knight Frank Global Network. Those Members are Knight Frank LLP and its direct subsidiaries which provide services in the UK and an international network of separate, distinct and independent entities or practices which provide services internationally. No Member has any authority to bind or represent any other Member. No Member operating under the name of Knight Frank (including Knight Frank LLP) is liable for the acts or omissions of any other Member.

KnightFrank.ae