RESIDENTIAL RESEARCH

MARYLEBONE LONDON MARKET FOCUS 2015

LONDON'S NEWEST SUPER-PRIME DISTRICT MARYLEBONE OUTPERFORMS PRIME CENTRAL LONDON

BRIGADE

E

STATION

BETTER VALUE THAN 'GOLDEN POSTCODES'

Kni Fra

LONDON'S NEWEST SUPER-PRIME DISTRICT

Marylebone's residential market has been transformed over recent years, but the delivery of new luxury developments means there is more change to come

Little over a decade ago Marylebone was an overlooked prime London address. Buyers focussed on the more established markets to the south in Mayfair or St John's Wood to the north.

Over the intervening period the area has become a case study in urban rejuvenation. Renewed long-term estate planning by both the Howard de Walden and the Portman Estates, which jointly control nearly 200 acres of Marylebone and surrounding areas, has focused on improving the retail and restaurant offer, the quality of office accommodation, and improvements to the wider public realm.

These changes have all helped to underpin a sharp growth in demand for residential property, which has driven prices higher.

Over the 24 months to June 2015, price growth in Marylebone totalled 17%, compared with 10% in prime central London as a whole, and 7% and 6% in Mayfair and Knightsbridge, respectively.

This upturn has also been driven by buyers' greater willingness to consider new neighbourhoods in an effort to find the right property – the central London market has become notably more product rather than location-led in recent years.

Looking at where Marylebone's buyers are moving from is instructive. There is notable

demand from north London, with purchasers relocating from St John's Wood and Hampstead in particular, especially after their children have left home and there is less need for outside space.

Equally, there is continual demand from buyers looking to exchange addresses further south and west – those moving from Mayfair represented 15% of buyers over the 12 months to May 2015, while 5% of buyers moved from Belgravia, and a little over 7% came from Knightsbridge, Chelsea and Kensington.

Five years ago a key driver for moving into this area from Mayfair or Knightsbridge was relative affordability. In the intervening period, however, a process of equalisation has taken place, with Marylebone rapidly narrowing the price gap.

Now, the key drivers of demand are the quality of the urban environment and property offer in Marylebone, although the investment opportunity is still an important consideration.

As figure 6 shows, £5m buys more square feet in Marylebone than other prime central London markets, based on a typical price range of £3,000 to £3,500 per square foot. The potential for future growth is underlined by the fact that for exceptional properties, achieved prices in excess of £5,000 per square foot match those in Knightsbridge

and Belgravia.

This opportunity is clearly discernible in the growth of the super-prime (£10m-plus) sales market. The neighbourhood has one of the most mature pipelines of high-quality development schemes in central London, as the map on page 3 shows.

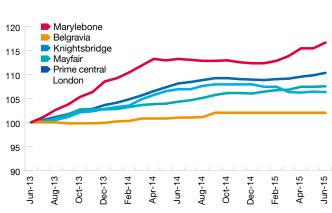
The premium nature of the development pipeline has played a key part in driving price growth in Marylebone. In the six years to 2015, the average price of the top 10% of sales by value, increased almost threefold from £2.1m to £6.1m (figure 5).

The outperformance of pricing seen in the sales market has been reflected in the rental sector, with rents growing slightly more than 17% in the 24 months to June 2015 (figure 2). Residential tenant demand has been boosted by the growth of the midtown office market and the creation of high-specification offices in and around Baker Street, which have attracted high-value financial-sector occupiers.

The arrival of Crossrail in 2018, with stations at Paddington, Bond Street and Tottenham Court Road will undoubtedly further boost demand – but the central factor that will continue to underpin the evolution of the Marylebone market is the ongoing focus on the quality of the urban environment by the local landed estates.

FIGURE 1

Price growth in Marylebone outperforms (Rebased to 100)



Source: Knight Frank Residential Research

FIGURE 2

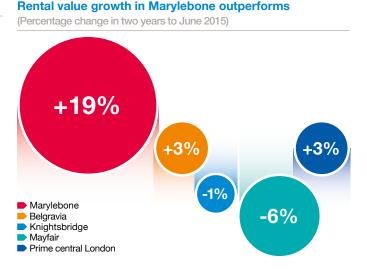
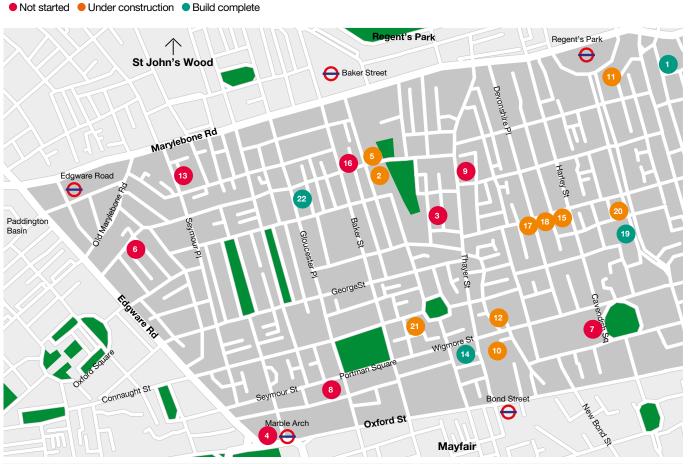




FIGURE 3

Key residential schemes in Marylebone



 1 | Fitzrovia Apartments

 Private Units
 77

 Developer
 Manhattan Loft Corporation / Ridgeford Properties

2 | Chiltern PlacePrivate Units56DeveloperRonson Capital Partners

 3 | Moxon Street Car Park

 Private Units
 54

 Developer
 The Ridgeford Group of Companies

4 | Marble Arch TowerPrivate Units49DeveloperAlmacantar

5 | The ChilternsPrivate Units44DeveloperGalliard Homes

6 | 1 Molyneux StreetPrivate Units31DeveloperResidential Land

7 | 19 Cavendish SquarePrivate Units25DeveloperHarcourt Investments

8 | 1-9 Seymour StreetPrivate Units24DeveloperThe Portman Estate

9 | The W1Private Units24DeveloperRoyalton

10 | The MansionPrivate Units21DeveloperClivedale Properties

11 | The Park CrescentPrivate Units20DeveloperAmazon Property

 12 66 Wigmore

 Private Units
 14

 Developer
 Howard de Walden Estates

13124-130 Seymour PlacePrivate Units12DeveloperHolbud Investments

14 | 3 Picton PlacePrivate Units11DeveloperGreat Wigmore Partnership

 15 70-72 New Cavendish Street

 Private Units
 10

 Developer
 Howard de Walden Estates

1696-98 Baker StreetPrivate Units9DeveloperInvestre

17 | 56-58 New Cavendish StreetPrivate Units8DeveloperHoward de Walden Estates

 18 66-68 New Cavendish Street

 Private Units
 8

 Developer
 Howard de Walden Estates

19 | 5 Portland PlacePrivate Units7DeveloperAmazon Property

 20 | 7 Portland Place

 Private Units
 7

 Developer
 Galliard Homes / Ricksave

 21 | 14-15 Fitzhardinge Street

 Private Units
 6

 Developer
 Lexus Developments Europe

 22 | 1-6 Clay Street

 Private Units
 5

 Developer
 Great Marlborough Estates

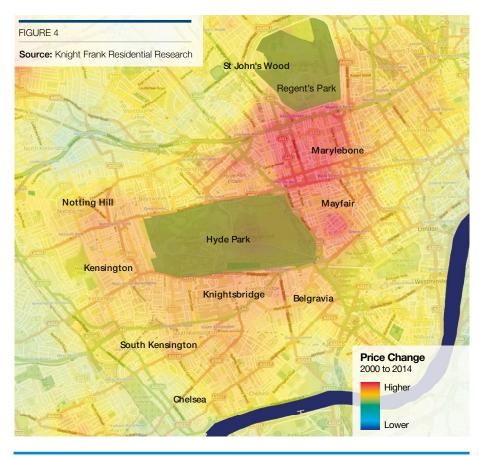
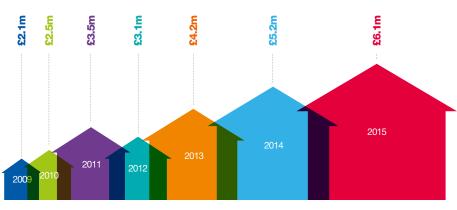


FIGURE 5 Average prime sale price in Marylebone (top 10% of sales by value)



Source: Knight Frank Residential Research

FIGURE 6

More space for your money in Marylebone

Square feet of prime new-build property that £5 million buys



Source: Knight Frank Residential Research

Knight Frank Research Reports are available at KnightFrank.com/Research



GLOBAL BRIEFING For the latest news, views and analysis on the world of prime property, visit KnightFrankblog.com/global-briefing

RESIDENTIAL RESEARCH

Tom Bill Head of London Residential Research +44 20 7861 1492 tom.bill@knightfrank.com

LONDON RESIDENTIAL

Rupert Dawes Head of New Homes +44 20 7861 5445 rupert.dawes@knightfrank.com

Mark Wilkinson

Head of Baker Street New Homes +44 20 7861 5414 mark.wilkinson@knightfrank.com

Meriam Makiya

Head of Prime New Homes +44 20 7861 5487 meriam.makiya@knightfrank.com

Christian Lock-Necrews

Head of Marylebone Office +44 20 3435 6441 christian.lock-necrews @knightfrank.com

Knight Frank Residential Research provides strategic advice, consultancy services and forecasting to a wide range of clients worldwide including developers, investors, funding organisations, corporate institutions and the public sector. All our clients recognise the need for expert independent advice customised to their specific needs.

Knight Frank

© Knight Frank LLP 2015

This report is published for general information only and not to be relied upon in any way. Although high standards have been used in the preparation of the information, analysis, views and projections presented in this report, no responsibility or liability whatsoever can be accepted by Knight Frank LLP for any loss or damage resultant from any use of, reliance on or reference to the contents of this document. As a general report, this material does not necessarily represent the view of Knight Frank LLP in relation to particular properties or projects. Reproduction of this report in whole or in part is not allowed without prior written approval of Knight Frank LLP to the form and content within which it appears. Knight Frank LLP is a limited liability partnership registered in England with registered number OC305934. Our registered office is 55 Baker Street, London, W1U 8AN, where you may look at a list of members' names.