

A short CYCLE from the River, ONE MINUTE from the STATION, **ONE CLAPHAM JUNCTION** A destination that TRANSP RTS YOU



A fresh, leafy stop A on SW11's colourful journey, each of ONE CLAPHAM JUNCTION'S distinctive apartments echoes the golden age of TRANSPORTATION. Every detail is intrinsically Clapham, like subtle nods to the area's history in its amenities and PELOTON HUB. ONE MINUTE from one of London's BEST-CONNECTED stations, @ ONE CLAPHAM JUNCTION BRINGS EVERYTHING CLOSER ®

A TOWN ↓ within a CITY

A VILLAGE within $a \rightarrow TOWN$

With its diverse creative community and storied heritage, Clapham ⁰¹ epitomises the London village. It's hardly surprising that it's so sought after among buyers and renters.

Clapham bridges two worlds — the lush, BOLD OPEN SPACES of some of London's most-loved commons, and the buzz of London's favourite BOUTIQUES and BARS. And with CHELSEA and FULHAM just the other side of Battersea Bridge, your world only widens.

Whatever your speed, Clapham Junction never stands still for long.







⁰¹ LIFE OF FISH ^{12 MINS TAXI}

A local favourite offering fresh sustainable fish from the coast and high quality deli-style produce.

TRINITY OF MINS TAXI

For some of the best seasonal dishes in the city, treat yourself to a meal at Trinity. It's traditional, it's classy and it's Michelin starred.

02, 04 MINNOW 08 MINS TAXI

On sunny days you can enjoy the outside seating whilst catching up with friends. The laid back approach means you can enjoy the seasonal menu at your leisure.

03 BAYLEY & SAGE 09 MINS WALK

Few things in life compare with the joy of finding a good deli – and Bayley & Sage is one of the best. Fill your cupboards with the best deli food in SW11.



PEAR TREE CAFE OF MINS TAXI

Sunny afternoons are best spent in the common, and The Pear Tree Cafe, with its outdoor seating and atmospheric lighting, is the perfect place to enjoy their delicious all-day menu.

VENN STREET MARKET 10 MINS TAXI

Every Saturday, vendors flood Venn Street with stalls from street food and fresh fruit to crafts and flowers.

06 HONEST BURGER 10 MINS TAXI

Delicious homemade burgers that never disappoint.

⁰⁷BERBERÈ PIZZERIA ^{10 MINS TAXI}

Clapham or Calibria – authentic sourdough pizzeria run by Italian brothers Mateo and Salvorde. We promise you won't regret having one to yourself.





SINABRO 09 MINS WALK

If you're after something a little more casual, wander down to Sinabro for some of the best French food in London. Ask for the tasting menu.

LITTLE BIRD 11 MINS WALK

For a fun night out, try Little Bird – an extremely Instagrammable cocktail bar serving superb Asian fusion dishes. Quirky doesn't begin to cover it.

AUX MERVEILLEUX DE FRED OR MINS WALK

If you couldn't tell by the long queue at the door, this bakery makes some of the best croissants and pastries in London.

05 JOICE 09 MINS TAXI

Coffee and a cannoli, or a delicious homecooked lunch, this coffee spot offers it all.









PHILGLAS & SWIGGOT OF MINS WALK

Expand your palate at the locals' favourite independent wine merchant.

¹¹ NORTHCOTE ROAD ANTIQUES MARKET OF MINS TAXI

Find the perfect curio to really tie your living room together.

08 MOEN AND SONS OR MINS TAXI

Long established butchers, offering a variety of well-sourced produce to choose from.

ARCHER STREET OF MINS TAXI

Combining high-energy West End performers with premium drinks, Archer Street has the feel of a ritzy member's bar – minus the membership fees.

CLAPHAM PICTURE HOUSE 11 MINS TAXI

Want to see the latest blockbuster or prefer a classic, this charming independent cinema offers it all.

09 NORTHCOTE GALLERY 11 MINS WALK

Take in some modern British and International contemporary paintings and sculpture at Northcote Gallery.

10 THE WINDMILL 11 MINS TAXI

With its spectacular views of Clapham Common – not to mention London's most famous resident pub dog – there's no place quite like The Windmill.









RESTAURANTS

- 01 Pizzeria Pellone 15 MINS WALK
 02 Tsunami 11 MINS TAXI
 03 Mien Tay 06 MINS WALK
 04 Trinity 08 MINS TAXI
 05 Sorella 09 MINS TAXI
 06 Minnow 08 MINS TAXI
 07 Mamalan 09 MINS TAXI
 08 Sinabro 08 MINS WALK

- 09 Kaosarn 08 MINS WALK



CAFÉS

- 10 Story Coffee O6 MINS WALK
- 11 'The Black Lab' Coffee House 10 MINS TAXI
- 12 Bistro Union 12 MINS TAX
- 13 Jacks at the Junction O3 MINS WALK



PUBS and BARS

- 14 The Stonhouse 10 MINS TAXI
- 15 The Sun OB MINS TAXI
- 16 The Bobbin OT MINS TAXI
- 17 The Alexandra 10 MINS TAXI
- 18 Coach & Horses 12 MINS TAXI
- 19 Hope & Anchor 13 MINS TAXI
- 20 The Ship Of MINS TAXI
 21 Little Bird Of MINS WALK
- 22 Four Thieves Of MINS WALK



LIFESTYLE

- 23 Clapham Grand Ol MIN WALK

- 24 The Avenue Cookery School 11 MINSTAXI
 25 Pottery Café 13 MINS WALK
 26 12 Rounds Boxing Gym 01 MIN WALK
 27 Northcote Road Antiques Market 13 MINS WALK
 28 Battersea Arts Centre 08 MINS WALK
 29 Clapham Picturehouse 10 MINS WALK
 30 Northcote Road Market 09 MINS WALK



EDUCATION

- 31 Eaton House The Manor School Of MINSTAXI
 32 Emanuel School 12 MINS WALK
- 33 Newton Preparatory School 10 MINS TAXI
 34 Thomas's Battersea 06 MINS WALK
- 35 The Dominie OS MINS TAXI
- 36 Northcote Lodge OT MINS TAXI
- 37 BroomWood Hall School OT MINS TAXI

EVER



Walk a few minutes in any direction


→ and you'll stumble across Clapham's

UNIQUE and LIVELY

neighbouring districts.



The independent boutiques and cafés of St. John's Hill. Northcote Road ⁰¹ and its fashionable foodie haunts.



The diverse amalgamation of pubs, bars and restaurants nestled around Clapham Old Town and Battersea Rise. Or, for a change of pace, try the laid back buzz of Lavender Hill.

The BUCOLIC BLISS of South London

One Clapham Junction lets its flora and fauna take centre stage. Its trees and wildflower gardens evoke a serene, breezy mood that's perfect for young families... and beyond its gates, the expansive parks of South West London await.

The perfect blend of wild and tame, Clapham ⁰² and Wandsworth Commons ⁰¹ are dotted with ponds, tennis courts, cafés, cricket nets and plenty of green, open space.





A place of for LEARNING

Imperial College London



THE LONDON SCHOOL OF ECONOMICS AND



UNIVERSITY OF WESTMINSTER#







For students, Clapham sits on London's doorstep, with Clapham Junction train station putting universities across the capital within easy reach.

PRIMARY SCHOOLS

The Dominie School OB MINS TAXI

Eaton House O6 MINS TAXI

Newton Preparatory School 10 MINS TAXI

⁰¹Thomas's Battersea ^{6 MINS TAXI}

SECONDARY SCHOOLS

Emanuel School 12 MINS WALK

UNIVERSITIES

(BY PUBLIC TRANSPORT)

University of Westminster 22 MINS

London South Bank 25 MINS

King's College London 25 MINS

University College London (UCL) 25 MINS

London College of Communication (UAL) 26 MINS

London School of Economics (LSE) 27 MINS

Imperial College London 27 MINS





The WORLD % at YOUR door

Heading further afield? Easy.
With one of London's best-connected stations on your doorstep, you can be in the city, at the airport, the countryside or the beach in no time.

From Clapham North station, the Northern Line offers its wide array of connections, or catch an Uber boat for a more nautical jaunt into the city.

DESTINATION BY TRAIN FROM CLAPHAM JUNCTION

Vauxhall 04 MINS

Victoria 06 MINS

Wimbledon OT MINS

Waterloo 08 MINS

Richmond 08 MINS

Gatwick Airport 24 MINS

Windsor & Eton Riverside 45 MINS

Heathrow Airport 41 MINS

Brighton 60 MINS

The LONG and WINDING railroad

One Clapham Junction wears its history on its sleeve. And what a history it's been. As Clapham itself has transformed into a diverse, vibrant community, so too has the development. Opening up to the surrounding area and inviting in the unique energy, community and landscape of Clapham Junction.





01 THE ASCENT 3C/3D
02 THE ARRIVAL 3A/3B
03 THE APPROACH 7/8
04 THE SQUARE
05 MONARCH SQUARE
06 CLAPHAM JUNCTION
STATION ➡ 1MIN WALK

Today, as part of an AWARD-WINNING development, One Clapham Junction comprises 307 HOMES across SIX distinctive buildings.



Tipping its hat to the area's history, each building's distinctive brickwork patterns are linked to the architectural landmarks that have stood close by, for many years.

From the hard-working forms of the Edwardian Eckstein Road terraces, to the diamond motifs and colours of St Mark's Church and Ark John Archer School in Wandsworth.

Past meets PRESENT

THE SQUARE 01

Through the artwork gate, The Square is a space for socialising, shaded and sun-dappled by resplendent poplars and plane trees. Throughout the year, The Square plays host to myriad seasonal pop-ups including community events, performances and garden markets.

SWALE GARDENS

With the pastoral serenity of native trees and sunken gardens, the whimsical paths and social benches of Swale Gardens immerse you in some of the most relaxing outdoor space in South West London.

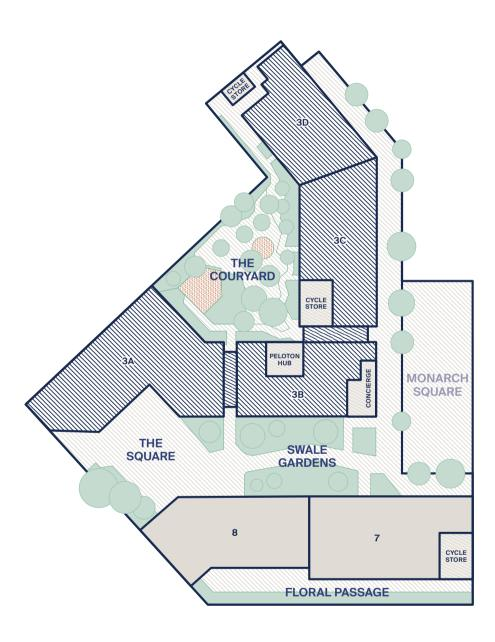
FLORAL PASSAGE

This natural passage connects visitors with the diverse resident wildlife – complete with bug hotel – sheltering in the development.



THE COURTYARD


Private moments? Playful gatherings?
With its sun deck and south-facing social
lawn, The Courtyard caters for both – a natural
setting for both the young and old alike.



Tucked away from the busyness of Clapham
High Street, the climbing fauna of The
Courtyard's walls cycle through the rich colours
of each season, and a quiet woodland trail
leads through an other-worldly pine canopy.


SURPRISE and **DELIGHT**

Throughout the gardens, you'll find quiet spots, for a VILLAGE-LIKE COMMUNITY. In the charming Swale Gardens, ONE CLAPHAM JUNCTION offers something priceless—SPACE just to relax.



CONCIERGE 01, 02

First impressions are important.
We've made it one to remember,
with 24-hour concierge service to
welcome you home each day.





PELOTON HUB 03

Forget bulky equipment clogging up your living areas. Forget rundown equipment in dreary shared gyms. Whether you're charging up or winding down, the Peloton Hub puts wellbeing at the centre of One Clapham Junction life.

It's a dedicated space to plug in, tune out and zone in on your goals.




Welcome IN

In every room, COMFORT and CRAFT in equal measure.

It's the small touches. The burnished bronze ironmongery and black fittings.

The chrome hardware offers a chic, modern nod to its INDUSTRIAL PAST. But it's more than aesthetic. IT'S BUILT TO LAST.






↑ BEDROOM MASTER BEDROOM

O1 TIMBER EFFECT DOORS
O2 ENERGY EFFICIENT DOWNLIGHTS
O3 HALF-MOON FEATURE HANDLES


→ EN-SUITE SHOWER 2/3 BED

O1 TERRAZZO EFFECT PORCELAIN TILES O2 CURVED FRAME WALL MIRROR O3 BLACK SLIDING SHOWER SCREEN



\rightarrow LIVING/DINING ^{2 BED}

 O1 NATURAL WASHED OAK EFFECT PARQUET FLOORING
 O2 GLAZED DOOR ONTO BALCONY





↓ KITCHEN 1 BED

O1 HANDLELESS DOOR DESIGN
 O2 LOW-LEVEL AND TALL CABINETRY
 IN FOREST GREEN FINISH
 O3 BLACK FINISH SOCKETS WITH
 USB CHARGING POINT




← BATHROOM ^{2/3 BED}

O1 WHITE MARBLE EFFECT PORCELAIN
 O2 FOREST GREEN METRO WALL TILES
 O3 MONOCHROME GEOMETRIC PORCELAIN TILES

↓ BALCONY VIEW TOWARDS THE COURTYARD

O1 DECKING TO BALCONIES
O2 GLAZED DOOR ONTO BALCONY





↑ LIVING ROOM 1 BED

 O1 NATURAL WASHED OAK EFFECT PARQUET FLOORING
 O2 ENERGY EFFICIENT DOWNLIGHTS
 O3 GLAZED DOOR ONTO BALCONY





↑BATHROOM 1BED

CURVED FRAME WALL MIRROR 02 GLASS SHELVING 3 LARGE FORMAT TERRAZZO-EFFECT PORCELAIN FLOOR AND WALL TILES

SPECIFICATION

INTERIOR finishes

- Entrance door with bronze
- finish ironmongery White painted internal doors with linear groove profile and bronze finish handles
- White painted square edge skirtings and architraves
- Natural / grey washed oak, luxury wood-effect parquet flooring to kitchen, living and dining areas (Incl. studio open-plan bedrooms)
- Full-height built-in wardrobes to master bedroom, with grey and timber effect doors and half-moon feature handles
- Internally painted, with shelving and black finish hanging rails
- Carpet to bedrooms
- Painted walls and ceilings finished in white matt emulsion

KITCHENS (Design features/cabinetry)

- Individually designed layouts - Marble effect, solid surface
- worktop with off-white hues Vertical metro tiled splashback
- in glazed off white finish Feature slim shaker wall cabinets
- in natural oak-effect finish Low-level / tall cabinetry
- in forest green finish
- Handle-less door design Concealed, under wall cabinet LED strip lighting
- Black finish sockets with USB charging point

APPLIANCES

Studio and One-bedroom apartments

- Single lever mixer-tap in stylish brushed black finish
- Single bowl, inset sink in black finish
- Siemens 4-ring touch control
- induction hob, black ceramic finish Siemens integrated combination
- microwave / oven
- Siemens integrated fixed canopy extractor
- Siemens integrated 70/30 fridge-freezer
- Integrated slimline dishwasher Washer/dryer located in utility cupboard

Two & Three-bedroom apartments

- Single lever mixer-tap in stylish
- 11/2 bowl sink in black finish
- Siemens black integrated
- multi-function single oven
- Siemens black integrated microwave
- Siemens integrated fixed canopy extractor
- Siemens integrated 70/30 fridge-freezer
- Integrated dishwasher
- Washer/dryer located in utility cupboard
- Siemens 4-ring touch control induction hob, black glass finish

BATHROOM and SHOWER rooms

Studio/Shower room/ One-bedroom Bathroom

- Large format terrazzo-effect porcelain floor and wall tiles
- Blue vertical metro wall tiles
- above vanity height
- Bespoke, feature vanity with semi recessed basin, integrated storage and solid surface countertop
- Curved frame wall mirror, glass shelving
- and wall mounted shaver socket Feature wall-mounted, cross head
- tap design in brushed bronze finish Dual flush wall-mounted WC
- pan with soft close seat Brushed bronze, ceiling mounted shower head and wall
- mounted shower handset Brushed bronze, wall-mounted
- temperature/diverter control Brushed bronze, electric
- heated towel bar White single-ended acrylic bath
- brushed bronze bath filler. (Studios have low profile shower tray only) Black finish, two panel bath/
- shower screen (Studios include frameless fixed glass shower screen with black wall fixing)

Bathroom - Two & Three-bedroom

- Large format white marble-effect
- porcelain, low level wall tiles Forest green vertical metro wall
- tiles above vanity height
- Monochrome diagonal stripe porcelain floor tiles
- Bespoke, feature vanity with semi recessed basin, integrated storage and solid surface countertop
- Curved frame wall mirror, glass shelving
- and wall mounted shaver socket Feature wall-mounted, cross head
- tap design in chrome finish Dual flush wall-mounted WC
- pan with soft close seat Chrome finish, ceiling mounted shower head and wall mounted shower handset
- Chrome finish, wall-mounted temperature/diverter control
- Black finish, electric heated towel bar
- White single-ended acrylic bath
- brushed bronze bath filler Black finish, two panel bath/

Shower room -Two & Three-bedroom Large format Terrazzo-effect

porcelain floor tile

shower screen

- Large format light grey
- porcelain low level wall tile Blue vertical metro wall tiles
- above vanity height
- Bespoke, feature vanity with semi recessed basin, integrated storage
- and solid surface countertop Curved frame wall mirror, glass shelving and wall mounted shaver socket
- Feature wall-mounted, cross head
- tap design in chrome finish
- pan with soft close seat

- Chrome finish, ceiling mounted shower head and wall mounted shower handset Chrome finish, wall-mounted
- Black finish, electric heated towel bar Low profile, white finish shower tray
- Sliding door glass shower screen with black frame

ELECTRICAL fittings

- Energy efficient LED
- Lighting to utilities where applicable
- Black finish switches and sockets throughout
- USB charging point to living room kitchen and master bedroom
- Data points to master bedroom High speed broadband available (subject to connection)

Studio apartments Television and satellite

points to living area

One, Two & Three-bedroom apartments

Television and satellite points to bedrooms and living areas

HEATING and COOLING

- Heating, hot water and power from central system with metered water/ electric supply
- thermostatically controlled underfloor heating throughout
- Whole-House ventilation
- Comfort cooling to selected rooms in selected apartments Refer to your sales consultant

BALCONIES

- Glazed door onto balconies
- Non-combustible decking to balconies

RESIDENT amenities

- 24-hour concierge
- Peloton hub
- Landscaped garden and public realm
- Car parking: secure underground parking spaces, available by
- Cycling storage provision to all apartments

separate negotiation

Entrance LOBBIES, LIFTS and HALLWAYS

- Interior designed concierge,
- entrance lobbies and hallways Bespoke desk within concierge,
- feature lighting and reception lobby
- Carpet floor finishes, painted walls to upper levels communal corridors Two passenger lifts located within each entrance lobby serving floor levels

SUSTAINABLE features

- Mixed recycling facilities
- Landscaping to encourage biodiversity
- Provision for electric vehicle charging points (EVCP) - Roof top solar panels

SECURITY

and peace of mind

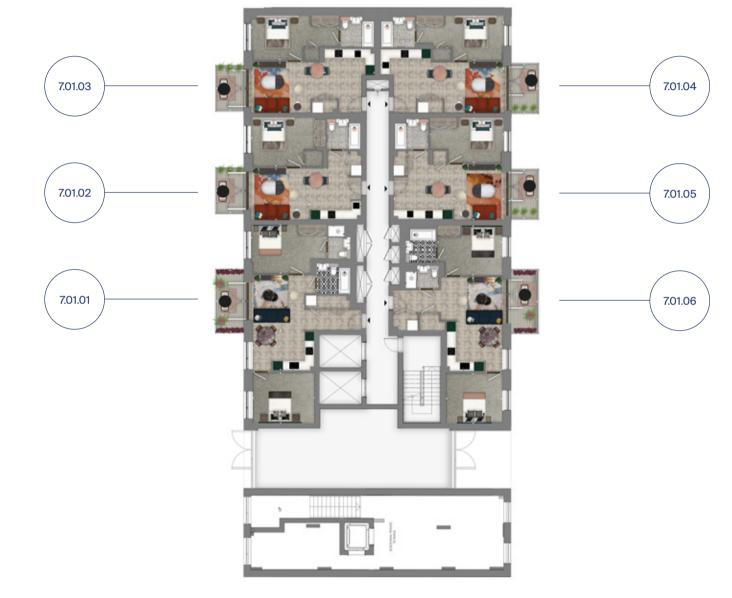
- Audio/Visual entry system Mains supply heat and smoke detectors and fitted with battery back-up,
- domestic fire sprinkler system Multi-point locking and spy hole
- to apartment entrance doors 24-hour monitored CCTV
- Access control to car parks, bicycle storage, main entrance
- lobby and Peloton hub 999-vear lease
- Two-year fixtures and fittings warranty - 10-year warranty

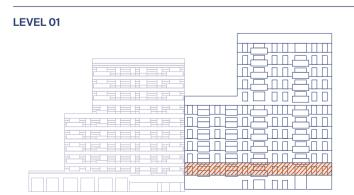
MANAGEMENT company

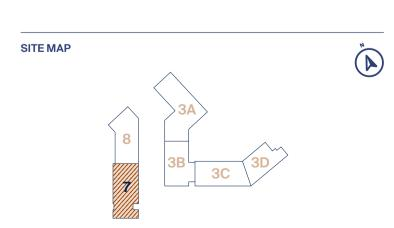
A management company will be appointed to administer the effective operation and maintenance of communal facilities for which a service charge will be levied and apportioned to the benefit offered

| 7.01.01 2 BED | TOTAL AREA Living Kitchen/Dining Master Bedroom Bedroom 2 Internal Area Balcony External Area | 81.8 sq m 3.40 x 3.64m 2.63 x 4.05m 3.27 x 4.97m 3.36 x 4.10m 74.2 sq m 4.15 x 1.83m 7.6 sq m | 881 sq ft 11'2" x 11'11" 8'8" x 13'3" 10'9" x 16'4" 11'0" x 13'5" 799 sq ft 13'7" x 6'0" 82 sq ft |
|------------------|---|--|--|
| 7.01.02 1 BED | TOTAL AREA Living/Dining Kitchen Bedroom Internal Area Balcony External Area | 55.4 sq m 3.86 x 3.41m 3.40 x 3.36m 4.91 x 3.26m 50 sq m 1.83 x 2.95m 5.4 sq m | 597 sq ft 12'8" x 11'2" 11'2" x 11'0" 16'1" x 10'8" 539 sq ft 6'0" x 9'8" 58 sq ft |
| 7.01.03 1 BED | TOTAL AREA Living/Dining Kitchen Bedroom Internal Area Balcony External Area | 56.0 sq m 4.85 x 3.36m 3.31 x 3.26m 5.80 x 2.97m 50.6 sq m 1.82 x 2.95m 5.4 sq m | 602 sq ft 15'11" x 11'0" 10'10" x 10'8" 19'0" x 9'9" 545 sq ft 6'0" x 9'8" 58 sq ft |

| 7.01.04 1 BED | TOTAL AREA Kitchen Living/Dining Bedroom Internal Area Balcony External Area | 56.29 sq m 3.35 x 3.26m 4.81 x 3.36m 5.80 x 2.97m 50.52 sq m 1.78 x 3.25m 5.77 sq m | 606 sq ft 11'0" x 10'8" 15'9" x 11'0" 19'0" x 9'9" 544 sq ft 5'10" x 10'8" 62 sq ft |
|------------------|---|---|--|
| 7.01.05 1 BED | TOTAL AREA Kitchen Living/Dining Bedroom Internal Area Balcony External Area | 55.9 sq m 4.00 x 3.61m 3.30 x 3.66m 4.91 x 3.00m 50 sq m 1.78 x 3.25m 5.77 sq m | 601 sq ft 13'1" x 11'10" 10'10" x 12'0" 16'1" x 9'10" 539 sq ft 5'10" x 10'8" 62 sq ft |
| 7.01.06 2 BED | TOTAL AREA Living Kitchen/Dining Master Bedroom Bedroom 2 Internal Area Balcony External Area | 78.76 sq m 2.85 x 4.05m 3.35 x 3.65m 3.30 x 4.25m 3.35 x 3.70m 71.39 sq m 4.15 x 1.78m 7.37 sq m | 848 sq ft 9'4" x 13'4" 11'0" x 12'0" 10'10" x 13'11" 11'0" x 12'2" 769 sq ft 13'7" x 5'10" 79 sq ft |

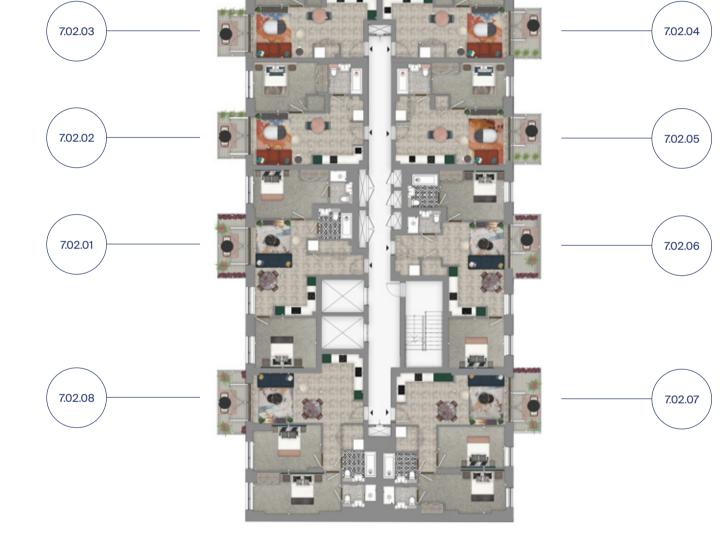




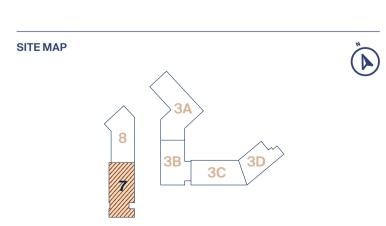


| 7.02.01 2 BED | TOTAL AREA Living Kitchen/Dining Master Bedroom Bedroom 2 Internal Area Balcony External Area | 81.8 sq m 3.40 x 3.64m 2.63 x 4.05m 3.27 x 4.97m 3.36 x 4.10m 74.2 sq m 4.15 x 1.83m 7.6 sq m | 881 sq ft 11'2" x 11'11" 8'5" x 13'3" 10'9" x 16'4" 11'0" x 13'5" 799 sq ft 13'7" x 6'0" 82 sq ft |
|------------------|---|--|---|
| 7.02.02 1BED | TOTAL AREA Living/Dining Kitchen Bedroom Internal Area Balcony External Area | 55.4 sq m 3.86 x 3.41m 3.40 x 3.36m 4.91 x 3.26m 50 sq m 1.83 x 2.95m 5.4 sq m | 597 sq ft 12'8" x 11'2" 11'2" x 11'0" 16'1" x 10'8" 539 sq ft 6'0" x 9'8" 58 sq ft |
| 7.02.03 1 BED | TOTAL AREA Living/Dining Kitchen Bedroom Internal Area Balcony External Area | 56.0 sq m 4.85 x 3.36m 3.31 x 3.26m 5.80 x 2.97m 50.6 sq m 1.82 x 2.95m 5.4 sq m | 602 sq ft 15'11" x 11'0" 10'10" x 10'8" 19'0" x 9'9" 545 sq ft 6'0" x 9'8" 58 sq ft |
| 7.02.04 1 BED | TOTAL AREA Kitchen Living/Dining Bedroom Internal Area Balcony External Area | 56.29 sq m 3.35 x 3.26m 4.81 x 3.36m 5.80 x 2.97m 50.52 sq m 1.78 x 3.25m 5.77 sq m | 606 sq ft 11'0" x 10'8" 15'9" x 11'0" 19'0" x 9'9" 544 sq ft 5'10" x 10'8" 62 sq ft |

| 7.02.05 1 BED | TOTAL AREA Kitchen Living/Dining Bedroom Internal Area Balcony External Area | 55.9 sq m 4.00 x 3.61m 3.30 x 3.66m 4.91 x 3.00m 50 sq m 1.78 x 3.25m 5.77 sq m | 601 sq ft 13'1" x 11'10" 10'10" x 12'0" 16'1" x 9'10" 539 sq ft 5'10" x 10'8" 62 sq ft |
|-------------------------|---|---|---|
| 7.02.06 2 BED | TOTAL AREA Living Kitchen/Dining Master Bedroom Bedroom 2 Internal Area Balcony External Area | 78.76 sq m 2.85 x 4.05m 3.35 x 3.65m 3.30 x 4.25m 3.35 x 3.70m 71.39 sq m 4.15 x 1.78m 7.37 sq m | 848 sq ft 9'4" x 13'4" 11'0" x 12'0" 10'10" x 13'11" 11'0" x 12'2" 769 sq ft 13'7" x 5'10" 79 sq ft |
| 7.02.07 2 BED | TOTAL AREA Living Kitchen/Dining Master Bedroom Bedroom 2 Internal Area Balcony External Area | 80.07 sq m 3.40 x 3.50m 3.85 x 3.49m 5.80 x 2.91m 4.39 x 2.75m 72.70 sq m 1.78 x 4.15m 7.37 sq m | 862 sq ft 11'2" x 11'6" 12'8" x 11'5" 19'0" x 9'6" 14'5" x 9'0" 783 sq ft 5'10" x 13'7" 79 sq ft |
| 7.02.08 2 BED | TOTAL AREA Kitchen Living/Dining Master Bedroom Bedroom 2 Internal Area Balcony External Area | 83.76 sq m 2.75 x 4.57m 4.51 x 3.33m 5.81 x 2.75m 4.51 x 3.06m 76.17 sq m 1.83 x 4.15m 7.59 sq m | 902 sq ft 9'0" x 15'0" 14'10" x 10'11" 19'1" x 9'0" 14'10" x 10'0" 820 sq ft 6'0" x 13'7" 82 sq ft |

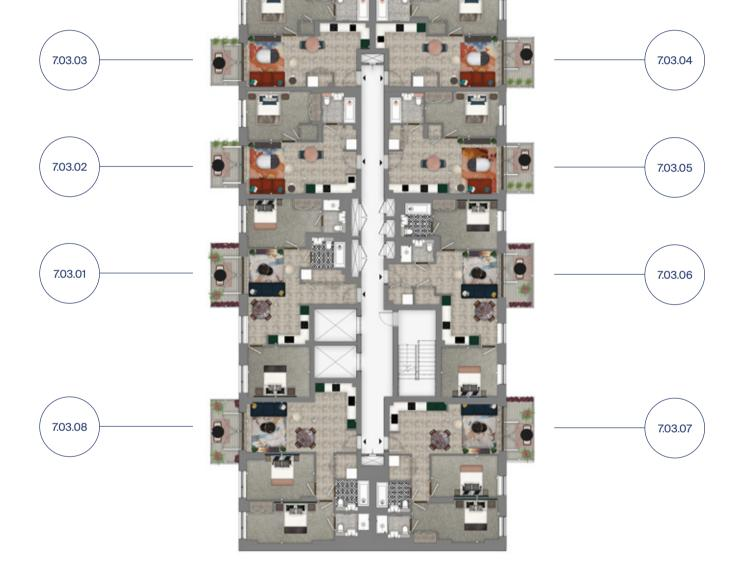


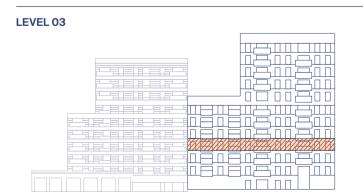


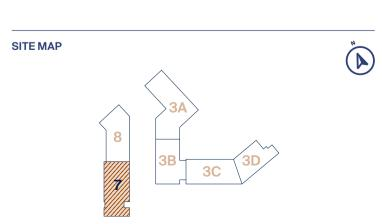


| 7.03.01 2 BED | TOTAL AREA Living Kitchen/Dining Master Bedroom Bedroom 2 Internal Area Balcony External Area | 81.8 sq m 3.40 x 3.64m 2.63 x 4.05m 3.27 x 4.97m 3.36 x 4.10m 74.2 sq m 4.15 x 1.83m 7.6 sq m | 881 sq ft 11'2" x 11'11" 8'8" x 13'3" 10'9" x 16'4" 11'0" x 13'5" 799 sq ft 13'7" x 6'0" 82 sq ft |
|------------------|---|--|---|
| 7.03.02 1 BED | TOTAL AREA Living/Dining Kitchen Bedroom Internal Area Balcony External Area | 55.4 sq m 3.86 x 3.41m 3.40 x 3.36m 4.91 x 3.26m 50 sq m 1.83 x 2.95m 5.4 sq m | 597 sq ft 12'8" x 11'2" 11'2" x 11'0" 16'1" x 10'8" 539 sq ft 6'0" x 9'8" 58 sq ft |
| 7.03.03 1 BED | TOTAL AREA Living/Dining Kitchen Bedroom Internal Area Balcony External Area | 56.0 sq m 4.85 x 3.36m 3.31 x 3.26m 5.80 x 2.97m 50.6 sq m 1.82 x 2.95m 5.4 sq m | 602 sq ft 15'11" x 11'0" 10'10" x 10'8" 19'0" x 9'9" 545 sq ft 6'0" x 9'8" 58 sq ft |
| 7.03.04 1 BED | TOTAL AREA Kitchen Living/Dining Bedroom Internal Area Balcony External Area | 56.29 sq m 3.35 x 3.26m 4.81 x 3.36m 5.80 x 2.97m 50.52 sq m 1.78 x 3.25m 5.77 sq m | 606 sq ft 11'0" x 10'8" 15'9" x 11'0" 19'0" x 9'9" 544 sq ft 5'10" x 10'8" 62 sq ft |

| 7.03.05 1BED | TOTAL AREA Kitchen Living/Dining Bedroom Internal Area Balcony External Area | 55.9 sq m 4.00 x 3.61m 3.30 x 3.66m 4.91 x 3.00m 50 sq m 1.78 x 3.25m 5.77 sq m | 601 sq ft 13'1" x 11'10" 10'10" x 12'0" 16'1" x 9'10" 539 sq ft 5'10" x 10'8" 62 sq ft |
|------------------------|---|---|--|
| 7.03.06 2 BED | TOTAL AREA Living Kitchen/Dining Master Bedroom Bedroom 2 Internal Area Balcony External Area | 78.76 sq m 2.85 x 4.05m 3.35 x 3.65m 3.30 x 4.25m 3.35 x 3.70m 71.39 sq m 4.15 x 1.78m 7.37 sq m | 848 sq ft 9'4" x 13'4" 11'0" x 12'0" 10'10" x 13'11" 11'0" x 12'2" 769 sq ft 13'7" x 5'10" 79 sq ft |
| 7.03.07 2 BED | TOTAL AREA Living Kitchen/Dining Master Bedroom Bedroom 2 Internal Area Balcony External Area | 80.07 sq m 3.40 x 3.50m 3.85 x 3.49m 5.80 x 2.91m 4.39 x 2.75m 72.70 sq m 1.78 x 4.15m 7.37 sq m | 862 sq ft 11'2" x 11'6" 12'8" x 11'5" 19'0" x 9'6" 14'5" x 9'0" 783 sq ft 5'10" x 13'7" 79 sq ft |
| 7.03.08 2 BED | TOTAL AREA Kitchen Living/Dining Master Bedroom Bedroom 2 Internal Area Balcony External Area | 83.76 sq m 2.75 x 4.57m 4.51 x 3.33m 5.81 x 2.75m 4.51 x 3.06m 76.17 sq m 1.83 x 4.15m 7.59 sq m | 902 sq ft 9'0" x 15'0" 14'10" x 10'11" 19'1" x 9'0" 14'10" x 10'0" 820 sq ft 6'0" x 13'7" 82 sq ft |

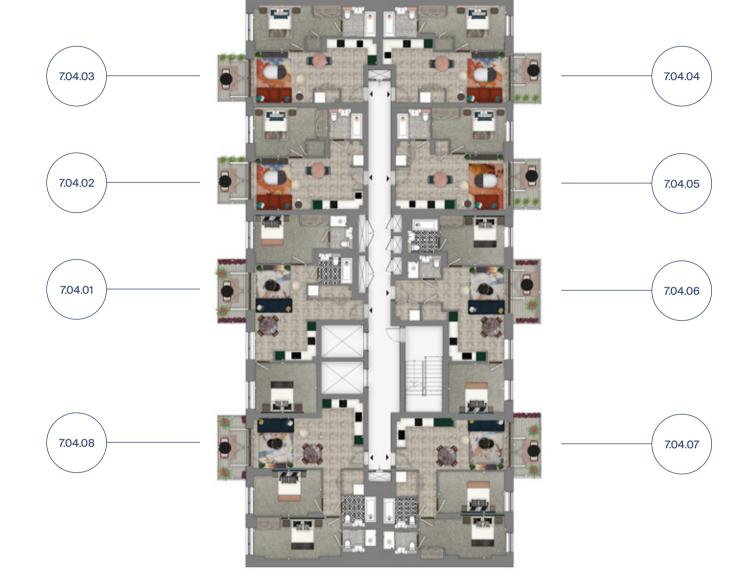


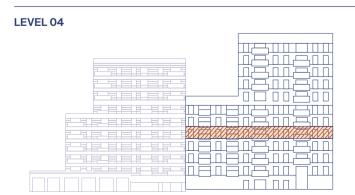


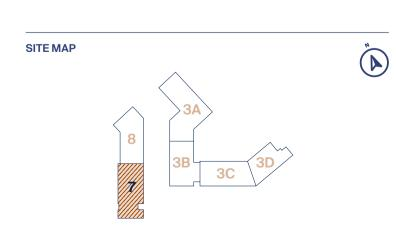


| 7.04.01 2 BED | TOTAL AREA Living Kitchen/Dining Master Bedroom Bedroom 2 Internal Area Balcony External Area | 81.8 sq m 3.40 x 3.64m 2.63 x 4.05m 3.27 x 4.97m 3.36 x 4.10m 74.2 sq m 4.15 x 1.83m 7.6 sq m | 881 sq ft 11'2" x 11'11" 8'8" x 13'3" 10'9" x 16'4" 11'0" x 13'5" 799 sq ft 13'7" x 6'0" 82 sq ft |
|------------------|---|--|---|
| 7.04.02 1 BED | TOTAL AREA Living/Dining Kitchen Bedroom Internal Area Balcony External Area | 55.4 sq m 3.86 x 3.41m 3.40 x 3.36m 4.91 x 3.26m 50 sq m 1.83 x 2.95m 5.4 sq m | 597 sq ft 12'8" x 11'2" 11'2" x 11'0" 16'1" x 10'8" 539 sq ft 6'0" x 9'8" 58 sq ft |
| 7.04.03 1 BED | TOTAL AREA Living/Dining Kitchen Bedroom Internal Area Balcony External Area | 56.0 sq m 4.85 x 3.36m 3.31 x 3.26m 5.80 x 2.97m 50.6 sq m 1.82 x 2.95m 5.4 sq m | 602 sq ft 15'11" x 11'0" 10'10" x 10'8" 19'0" x 9'9" 545 sq ft 6'0" x 9'8" 58 sq ft |
| 7.04.04 1 BED | TOTAL AREA Kitchen Living/Dining Bedroom Internal Area Balcony External Area | 56.29 sq m 3.35 x 3.26m 4.81 x 3.36m 5.80 x 2.97m 50.52 sq m 1.78 x 3.25m 5.77 sq m | 606 sq ft 11'0" x 10'8" 15'9" x 11'0" 19'0" x 9'9" 544 sq ft 5'10" x 10'8" 62 sq ft |

| 7.04.05 1BED | TOTAL AREA Kitchen Living/Dining Bedroom Internal Area Balcony External Area | 55.9 sq m 4.00 x 3.61m 3.30 x 3.66m 4.91 x 3.00m 50 sq m 1.78 x 3.25m 5.77 sq m | 601 sq ft 13'1" x 11'10" 10'10" x 12'0" 16'1" x 9'10" 539 sq ft 5'10" x 10'8" 62 sq ft |
|------------------------|---|---|---|
| 7.04.06 2 BED | TOTAL AREA Living Kitchen/Dining Master Bedroom Bedroom 2 Internal Area Balcony External Area | 78.76 sq m 2.85 x 4.05m 3.35 x 3.65m 3.30 x 4.25m 3.35 x 3.70m 71.39 sq m 4.15 x 1.78m 7.37 sq m | 848 sq ft 9'4" x 13'4" 11'0" x 12'0" 10'10" x 13'11" 11'0" x 12'2" 769 sq ft 13'7" x 5'10" 79 sq ft |
| 7.04.07 2 BED | TOTAL AREA Living Kitchen/Dining Master Bedroom Bedroom 2 Internal Area Balcony External Area | 80.07 sq m 3.40 x 3.50m 3.85 x 3.49m 5.80 x 2.91m 4.39 x 2.75m 72.70 sq m 1.78 x 4.15m 7.37 sq m | 862 sq ft 11'2" x 11'6" 12'8" x 11'5" 19'0" x 9'6" 14'5" x 9'0" 783 sq ft 5'10" x 13'7" 79 sq ft |
| 7.04.08 2 BED | TOTAL AREA Kitchen Living/Dining Master Bedroom Bedroom 2 Internal Area Balcony External Area | 83.76 sq m 2.75 x 4.57m 4.51 x 3.33m 5.81 x 2.75m 4.51 x 3.06m 76.17 sq m 1.83 x 4.15m 7.59sq m | 902 sq ft 9'0" x 15'0" 14'10" x 10'11" 19'1" x 9'0" 14'10" x 10'0" 820 sq ft 6'0" x 13'7" 82 sq ft |





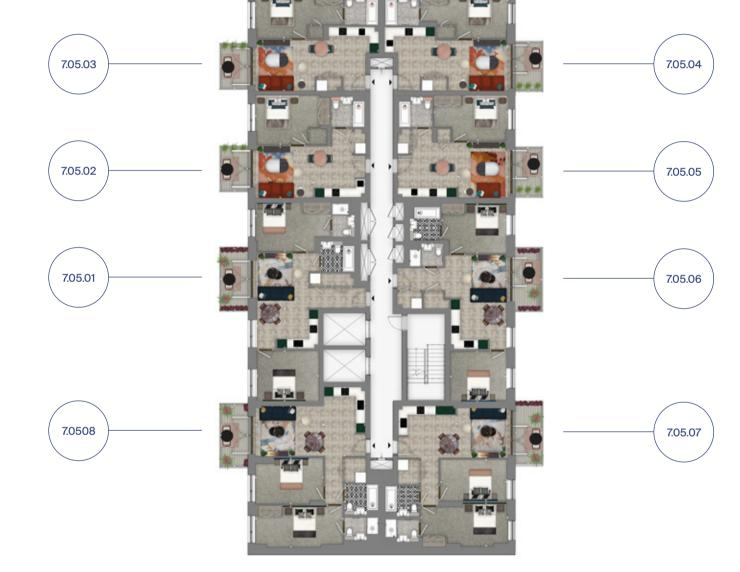


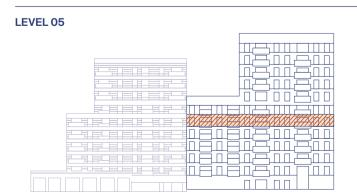
THE APPROACH Level 05

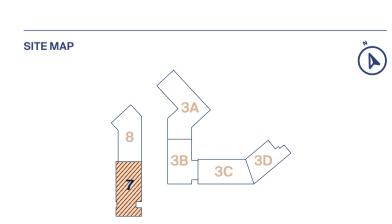


| 7.05.01 2 BED | TOTAL AREA Living Kitchen/Dining Master Bedroom Bedroom 2 Internal Area Balcony External Area | 81.8 sq m 3.40 x 3.64m 2.63 x 4.05m 3.27 x 4.97m 3.36 x 4.10m 74.2 sq m 4.15 x 1.83m 7.6 sq m | 881 sq ft 11'2" x 11'11" 8'8" x 13'3" 10'9" x 16'4" 11'0" x 13'5" 799 sq ft 13'7" x 6'0" 82 sq ft |
|------------------|---|--|--|
| 7.05.02 1 BED | TOTAL AREA Living/Dining Kitchen Bedroom Internal Area Balcony External Area | 55.4 sq m 3.86 x 3.41m 3.40 x 3.36m 4.91 x 3.26m 50 sq m 1.83 x 2.95m 5.4 sq m | 597 sq ft 12'8" x 11'2" 11'2" x 11'0" 16'1" x 10'8" 539 sq ft 6'0" x 9'8" 58 sq ft |
| 7.05.03 1 BED | TOTAL AREA Living/Dining Kitchen Bedroom Internal Area Balcony External Area | 56.0 sq m 4.85 x 3.36m 3.31 x 3.26m 5.80 x 2.97m 50.6 sq m 1.82 x 2.95m 5.4 sq m | 602 sq ft 1511" x 11'0" 10'10" x 10'8" 19'0" x 9'9" 545 sq ft 6'0" x 9'8" 58 sq ft |
| 7.05.04 1 BED | TOTAL AREA Kitchen Living/Dining Bedroom Internal Area Balcony External Area | 56.29 sq m 3.35 x 3.26m 4.81 x 3.36m 5.80 x 2.97m 50.52 sq m 1.78 x 3.25m 5.77 sq m | 606 sq ft 11'0" x 10'8" 15'9" x 11'0" 19'0" x 9'9" 544 sq ft 5'10" x 10'8" 62 sq ft |

| 7.05.05 1 BED | TOTAL AREA Kitchen Living/Dining Bedroom Internal Area Balcony External Area | 55.9 sq m 4.00 x 3.61m 3.30 x 3.66m 4.91 x 3.00m 50 sq m 1.78 x 3.25m 5.77 sq m | 601 sq ft 13'1" x 11'10" 10'10" x 12'0" 16'1" x 9'10" 539 sq ft 5'10" x 10'8" 62 sq ft |
|------------------|---|---|--|
| 7.05.06 2 BED | TOTAL AREA Living Kitchen/Dining Master Bedroom Bedroom 2 Internal Area Balcony | 78.76 sq m 2.85 x 4.05m 3.35 x 3.65m 3.30 x 4.25m 3.35 x 3.70m 71.39 sq m 4.15 x 1.78m | 848 sq ft 9'4" x 13'4" 11'0" x 12'0" 10'10" x 13'11" 11'0" x 12'2" 769 sq f t 13'7" x 5'10" |
| 7.05.07 2 BED | TOTAL AREA Living Kitchen/Dining Master Bedroom Bedroom 2 Internal Area Balcony | 7.37 sq m 80.07 sq m 3.40 x 3.50m 3.85 x 3.49m 5.80 x 2.91m 4.39 x 2.75m 72.70 sq m 1.78 x 4.15m | 79 sq ft 862 sq ft 11'2" x 11'6" 12'8" x 11'5" 19'0" x 9'6" 14'5" x 9'0" 783 sq ft 51'0" x 13'7" |
| 7.05.08 2 BED | TOTAL AREA Kitchen Living/Dining Master Bedroom Bedroom 2 Internal Area Balcony | 83.76 sq m 2.75 x 4.57m 4.51 x 3.33m 5.81 x 2.75m 4.51 x 3.06m 76.17 sq m 1.83 x 4.15m | 79 sq ft 902 sq ft 9'0" x 15'0" 14'10" x 10'11" 19'1" x 9'0" 14'10" x 10'0" 820 sq ft 6'0" x 13'7" |







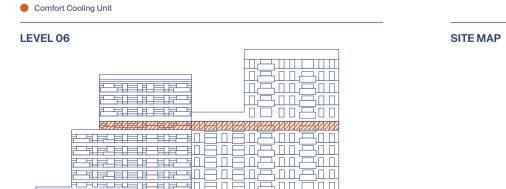
7.06.01

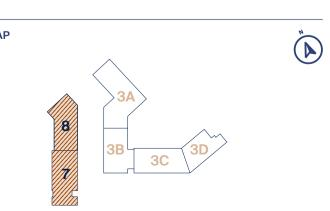
881 sq ft

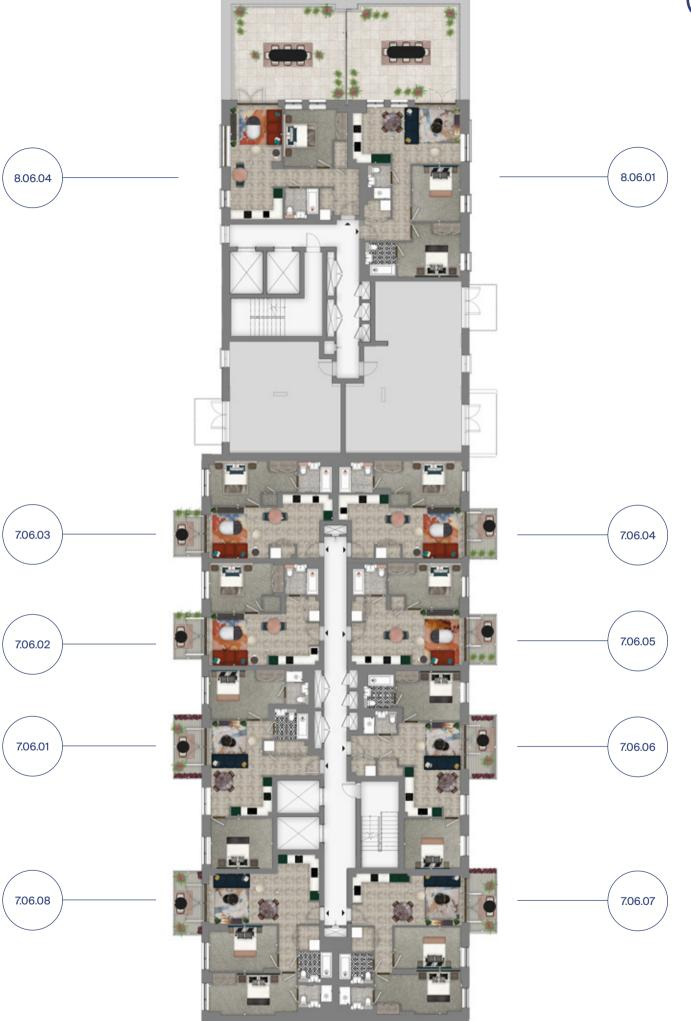
| 2 BED | Living Kitchen/Dining Master Bedroom Bedroom 2 Internal Area Balcony External Area | 3.40 x 3.64m 2.63 x 4.05m 3.27 x 4.97m 3.36 x 4.10m 74.2 sq m 4.15 x 1.83m 7.6 sq m | 11'2" x 11'11" 8'8" x 13'3" 10'9" x 16'4" 11'0" x 13'5" 799 sq ft 13'7" x 6'0" 82 sq ft |
|------------------|--|---|---|
| 7.06.02 1 BED | TOTAL AREA Living/Dining Kitchen Bedroom Internal Area Balcony External Area | 55.4 sq m 3.86 x 3.41m 3.40 x 3.36m 4.91 x 3.26m 50 sq m 1.83 x 2.95m 5.4 sq m | 597 sq ft 12'8" x 11'2" 11'2" x 11'0" 16'1" x 10'8" 539 sq ft 6'0" x 9'8" 58 sq ft |
| 7.06.03 1 BED | TOTAL AREA Living/Dining Kitchen Bedroom Internal Area Balcony External Area | 56.0 sq m 4.85 x 3.36m 3.31 x 3.26m 5.80 x 2.97m 50.6 sq m 1.82 x 2.95m 5.4 sq m | 602 sq ft 15'11" x 11'0" 10'10" x 10'8" 19'0" x 9'9" 545 sq ft 6'0" x 9'8" 58 sq ft |
| 7.06.04 1 BED | TOTAL AREA Kitchen Living/Dining Bedroom Internal Area Balcony External Area | 56.29 sq m 3.35 x 3.26m 4.81 x 3.36m 5.80 x 2.97m 50.52 sq m 1.78 x 3.25m 5.77 sq m | 606 sq ft 11'0" x 10'8" 15'9" x 11'0" 19'0" x 9'9" 544 sq ft 5'10" x 10'8" 62 sq ft |
| 7.06.05 1 BED | TOTAL AREA Kitchen Living/Dining Bedroom Internal Area Balcony External Area | 55.9 sq m 4.00 x 3.61m 3.30 x 3.66m 4.91 x 3.00m 50 sq m 1.78 x 3.25m 5.77 sq m | 601 sq ft 13'1" x 11'10" 10'10" x 12'0" 16'1" x 9'10" 539 sq ft 5'10" x 10'8" 62 sq ft |

81.8 sq m

| TOTAL AREA Kitchen Living/Dining Master Bedroom Bedroom 2 Internal Area Balcony External Area | 78.76 sq m 2.85 x 4.05m 3.35 x 3.65m 3.30 x 4.25m 3.35 x 3.70m 71.39 sq m 4.15 x 1.78m 7.37 sq m | 848 sq ft 9'4" x 13'4" 11'0" x 12'0" 10'10" x 13'11" 11'0" x 12'2" 769 sq ft 13'7" x 5'10" 79 sq ft |
|---|--|--|
| Living/Dining Master Bedroom Bedroom 2 Internal Area Balcony External Area | 3.35 x 3.65m 3.30 x 4.25m 3.35 x 3.70m 71.39 sq m 4.15 x 1.78m | 11'0" x 12'0" 10'10" x 13'11" 11'0" x 12'2" 769 sq ft 13'7" x 5'10" |
| External Area | | |
| TOTAL ADEA | | |
| IOIAL AREA | 80.07 sq m | 862 sq ft |
| Living Kitchen/Dining Master Bedroom Bedroom 2 Internal Area | 3.40 x 3.50m 3.85 x 3.49m 5.80 x 2.91m 4.39 x 2.75m 72.70 sq m | 11'2" x 11'6" 12'8" x 11'5" 19'0" x 9'6" 14'5" x 9'0" 783 sq ft 5'10" x 13'7" |
| External Area | 7.37 sq m | 79 sq ft |
| TOTAL AREA | 83.76 sq m | 902 sq ft |
| Kitchen Living/Dining Master Bedroom Bedroom 2 Internal Area | 2.75 x 4.57m 4.51 x 3.33m 5.81 x 2.75m 4.51 x 3.06m 76.17 sq m | 9'0" x 15'0" 14'10" x 10'11" 19'1" x 9'0" 14'10" x 10'0" 820 sq ft |
| Balcony External Area | 1.83 x 4.15m 7.59sq m | 6'0" x 13'7" 82 sq ft |
| TOTAL AREA | 120.2 sq m | 1294 sq ft |
| Living/Dining Kitchen Master Bedroom Bedroom 2 Internal Area | 3.74 x 4.50m 3.69 x 2.60m 3.56 x 4.17m 3.72 x 3.20m 75.5 sq m | 12'3" x 14'9" 12'1" x 8'6" 11'8" x 13'8" 12'2" x 10'6" 813 sq ft |
| Terrace External Area | 6.16 x 7.27m 44.7 sq m | 20'2" x 23'10" 482 sq ft |
| TOTAL AREA | 105.36 sq m | 1134 sq ft |
| Kitchen/ Dining Living Bedroom Internal Area | 3.75 x 3.42m 3.64 x 3.38m 3.94 x 4.22m 59.92 sq m 738 x 6.16m | 12'4" x 11'3" 11'11" x 11'1" 12'11" x 13'10" 645 sq ft 24'3" x 20'2" |
| External Area | 45.44 sq m | 489 sq ft |
| | Kitchen/Dining Master Bedroom Bedroom 2 Internal Area Balcony External Area TOTAL AREA Kitchen Living/Dining Master Bedroom Bedroom 2 Internal Area Balcony External Area TOTAL AREA Living/Dining Kitchen Master Bedroom Bedroom 2 Internal Area TOTAL AREA Living/Dining Kitchen Master Bedroom Bedroom 2 Internal Area Terrace External Area TOTAL AREA Kitchen/ Dining Living Bedroom Internal Area Terrace | Living |





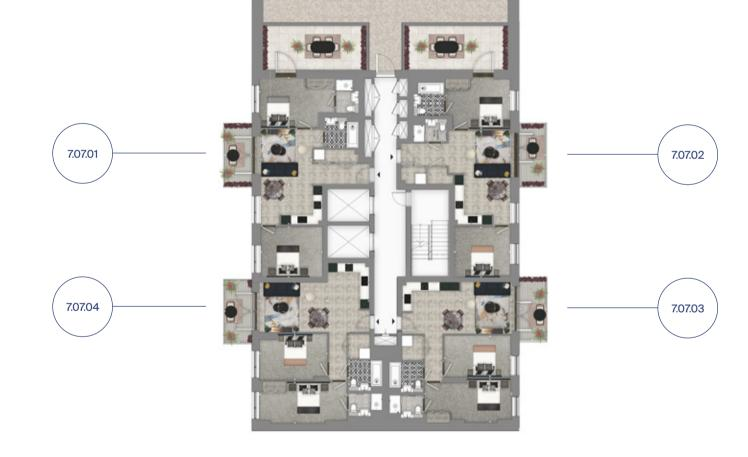


| 7.07.01 2 BED | TOTAL AREA Living Kitchen/Dining Master Bedroom Bedroom 2 Internal Area Balcony Terrace | 101.4 sq m 3.40 x 3.64m 2.63 x 4.05m 3.34 x 4.97m 3.36 x 4.10m 74.2 sq m 4.15 x 1.83m 6.78 x 2.90m | 1092 sq ft 11'2" x 11'11" 8'8" x 13'3" 10'11" x 16'4" 11'0" x 13'5" 799 sq ft 13'7" x 6'0" 22'3" x 9'6" |
|-------------------------|---|---|---|
| | External Area | 27.2 sq m | 293 sq ft |
| 7.07.02 2 BED | TOTAL AREA Living Kitchen/Dining Master Bedroom Bedroom 2 | 98.4 sq m 2.85 x 4.05m 3.35 x 3.65m 3.30 x 4.25m 3.35 x 3.70m | 1059 sq ft 9'4" x 13'4" 11'0" x 12'0" 10'10" x 13'11" 11'0" x 12'2" |
| | Internal Area | 71.4 sq m | 769 sq ft |

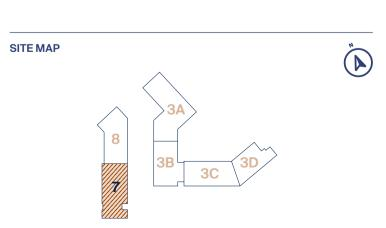
4.15 x 1.78m 6.76 x 2.90m **27.0 sq m**

13'7" x 5'10" 22'2" x 9'6" **290 sq ft**

| 7.07.03 | TOTAL AREA | 80.1 sq m | 862 sq ft |
|---------|--|---|---|
| 2 BED | Living Kitchen/Dining Master Bedroom Bedroom 2 Internal Area | 3.40 x 3.50m 3.85 x 3.49m 5.80 x 2.91m 4.39 x 2.75m 72.7 sq m | 11'2" x 11'6" 12'8" x 11'5" 19'0" x 9'6" 14'5" x 9'0" 783 sq f t |
| | Balcony External Area | 1.78 x 4.15m 7.4 sq m | 5'10" x 13'7" 79 sq ft |
| 7.07.04 | TOTAL AREA | 83.76 sq m | 902 sq ft |
| 2 BED | Kitchen Living/Dining Master Bedroom Bedroom 2 Internal Area | 2.75 x 4.57m 4.51 x 3.33m 5.81 x 2.75m 4.51 x 3.06m 76.17 sq m | 9'0" x 15'0" 14'10" x 10'11" 19'1" x 9'0" 14'10" x 10'0" 820 sq ft |
| | Balcony | 1.83 x 4.15m | 6'0" x 13'7" |



 Comfort Cooling Unit LEVEL 07

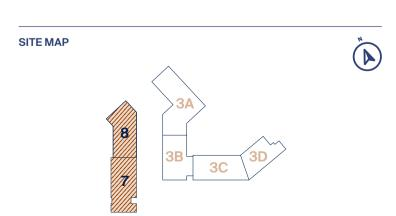


| 7.08.01 2 BED | TOTAL AREA Living Kitchen/Dining Master Bedroom Bedroom 2 Internal Area Balcony External Area | 81.8 sq m 3.40 x 3.64m 2.63 x 4.05m 3.34 x 4.97m 3.36 x 4.10m 74.2 sq m 4.15 x 1.83m 7.59 sq m | 880 sq ft 11'2" x 11'11" 8'8" x 13'3" 10'11" x 16'4" 11'0" x 13'5" 799 sq ft 13'7" x 6'0" 82 sq ft |
|------------------|---|---|---|
| 7.08.02 | TOTAL AREA | 78.8 sq m | 848 sq ft |
| 2 BED | Living | 2.85 x 4.05m | 9'4" x 13'4" |
| | Kitchen/Dining | 3.35 x 3.65m | 11'0" x 12'0" |
| | Master Bedroom | 3.30 x 4.25m | 10'10" x 13'11" |
| | Bedroom 2 | 3.35 x 3.70m | 11'0" x 12'2" |
| | Internal Area | 71.4 sq m | 769 sq ft |
| | Balcony | 4.15 x 1.78m | 13'7" x 5'10" |
| | External Area | 7.37 sq m | 79 sq ft |
| 7.08.03 | TOTAL AREA | 80.1 sq m | 862 sq ft |
| 2 BED | Living | 3.40 x 3.50m | 11'2" x 11'6" |
| | Kitchen/Dining | 3.85 x 3.49m | 12'8" x 11'5" |
| | Master Bedroom | 5.80 x 2.91m | 19'0" x 9'6" |
| | Bedroom 2 | 4.39 x 2.75m | 14'5" x 9'0" |
| | Internal Area | 72.7 sq m | 783 sq ft |
| | Balcony | 1.78 x 4.15m | 5'10" x 13'7" |
| | External Area | 7.4 sq m | 79 sq ft |

| 7.08.04 | TOTAL AREA | 83.8 sq m | 902 sq ft |
|---------|--|---|---|
| 2 BED | Kitchen Living/Dining Master Bedroom Bedroom 2 Internal Area | 2.75 x 4.57m 4.51 x 3.33m 5.81 x 2.75m 4.51 x 3.06m 76.17 sq m | 9'0" x 15'0" 14'10" x 10'11" 19'1" x 9'0" 14'10" x 10'0" 820 sq ft |
| | Balcony External Area | 1.83 x 4.15m 7.59 sq m | 6'0" x 13'7" 82 sq ft |
| 8.08.01 | TOTAL AREA | 82.8 sq m | 891 sq ft |
| 2 BED | Living/Dining Kitchen Master Bedroom Bedroom 2 Internal Area | 3.74 x 5.01m 3.69 x 2.60m 3.56 x 4.17m 3.72 x 3.20m 75.5 sq m | 12'3" x 16'6" 12'1" x 8'6" 11'8" x 13'8" 12'2" x 10'6" 813 sq ft |
| | Terrace External Area | 4.15 x 1.75m 7.26 sq m | 13'7" x 5'9" 78 sq ft |
| 8.08.04 | TOTAL AREA | 65.1 sq m | 701 sq ft |
| 1 BED | Kitchen/ Dining Living Bedroom Internal Area | 3.75 x 3.42m 3.64 x 3.38m 3.94 x 4.22m 59.92 sq m | 12'4" x 11'3" 11'11" x 11'1" 12'11" x 13'10" 645 sq ft |
| | Terrace External Area | 1.75 x 2.95m 5.17 sq m | 5'9" x 9'8" 56 sq ft |



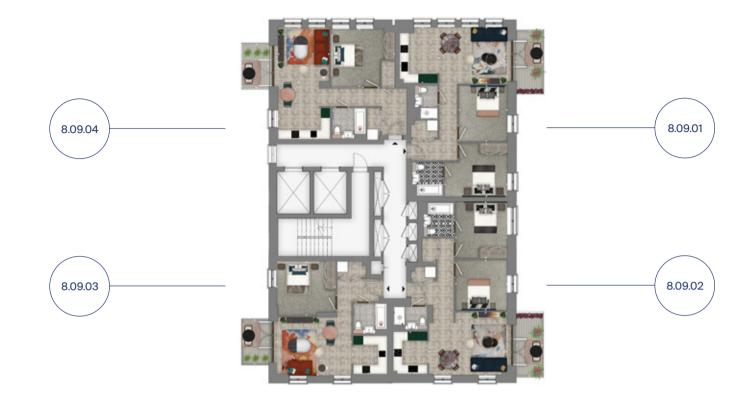






| 7.09.01 2 BED | TOTAL AREA Living Kitchen/Dining Master Bedroom Bedroom 2 Internal Area Balcony External Area | 81.8 sq m 3.40 x 3.64m 2.63 x 4.05m 3.34 x 4.97m 3.36 x 4.10m 74.2 sq m 4.15 x 1.83m 7.59 sq m | 880 sq ft 11'2" × 11'11" 8'8" × 13'3" 10'11" × 16'4" 11'0" × 13'5" 799 sq ft 13'7" × 6'0" 82 sq ft |
|------------------|---|--|--|
| 7.09.02 2 BED | TOTAL AREA Living Kitchen/Dining Master Bedroom Bedroom 2 Internal Area Balcony External Area | 78.8 sq m 2.85 x 4.05m 3.35 x 3.65m 3.30 x 4.25m 3.35 x 3.70m 71.4 sq m 4.15 x 1.78m 7.37 sq m | 848 sq ft 9'4" x 13'4" 11'0" x 12'0" 10'10" x 13'11" 11'0" x 12'2" 769 sq ft 13'7" x 5'10" 79 sq ft |
| 7.09.03 2 BED | TOTAL AREA Living Kitchen/Dining Master Bedroom Bedroom 2 Internal Area Balcony External Area | 80.1 sq m 3.40 x 3.50m 3.85 x 3.49m 5.80 x 2.91m 4.39 x 2.75m 72.7 sq m 1.78 x 4.15m 7.37 sq m | 862 sq ft 11'2" x 11'6" 12'8" x 11'5" 19'0" x 9'6" 14'5" x 9'0" 783 sq ft 5'10" x 13'7" 79 sq ft |
| 7.09.04 2 BED | TOTAL AREA Kitchen Living/Dining Master Bedroom Bedroom 2 Internal Area Balcony External Area | 83.8 sq m 2.75 x 4.57m 4.51 x 3.33m 5.81 x 2.75m 4.51 x 3.06m 76.17 sq m 1.83 x 4.15m 7.59 sq m | 902 sq ft 9'0" x 15'0" 14'10" x 10'11" 19'1" x 9'0" 14'10" x 10''0" 820 sq ft 6'0" x 13'7" 82 sq ft |

| 8.09.01 | TOTAL AREA | 82.8 sq m | 891 sq ft |
|---------|-----------------|-------------------|-------------------|
| 2 BED | Living/ Dining | 3.74 x 5.01m | 12'3" x 16'6" |
| | Kitchen | 3.69 x 2.60m | 12'1" x 8'6" |
| | Master Bedroom | 3.56 x 4.17m | 11'8" x 13'8" |
| | Bedroom 2 | 3.72 x 3.20m | 12'2" x 10'6" |
| | Internal Area | 75.5 sq m | 813 sq f t |
| | Terrace | 4.15 x 1.75m | 13'7" x 5'9" |
| | External Area | 7.26 sq m | 78 sq ft |
| 8.09.02 | TOTAL AREA | 82.1 sq m | 884 sq ft |
| 2 BED | Living/ Dining | 4.20 x 5.18m | 13'9" x 17'0" |
| | Kitchen | 2.79 x 2.35m | 9'2" x 7'9" |
| | Master Bedroom | 3.75 x 3.42m | 12'4" x 11'3" |
| | Bedroom 2 | 3.35 x 3.43m | 11'0" x 11'3" |
| | Internal Area | 76.9 sq m | 828 sq ft |
| | Balcony | 2.95 x 1.76m | 9'8" x 5'9" |
| | External Area | 5.18 sq m | 56 sq ft |
| 8.09.03 | TOTAL AREA | 58.1 sq m | 625 sq ft |
| 1 BED | Kitchen/ Dining | 5.14 x 3.85m | 16'10" x 12'8" |
| | Living | 2.33 x 2.52m | 7'8" x 8'3" |
| | Bedroom | 3.58 x 3.92m | 11'9" x 12'10" |
| | Internal Area | 52.91 sq m | 570 sq ft |
| | Balcony | 2.95 x 1.76m | 9'8" x 5'9" |
| | External Area | 5.18 sq m | 56 sq ft |
| 8.09.04 | TOTAL AREA | 65.1 sq m | 701 sq ft |
| 1 BED | Kitchen/ Dining | 3.75 x 3.42m | 12'4" x 11'3" |
| | Living | 3.64 x 3.38m | 11'11" x 11'1" |
| | Bedroom | 3.94 x 4.22m | 12'11" x 13'10" |
| | Internal Area | 59.92 sq m | 645 sq ft |
| | Terrace | 1.75 x 2.95m | 5'9" x 9'8" |
| | External Area | 5.17 sq m | 56 sq ft |
| | | | |





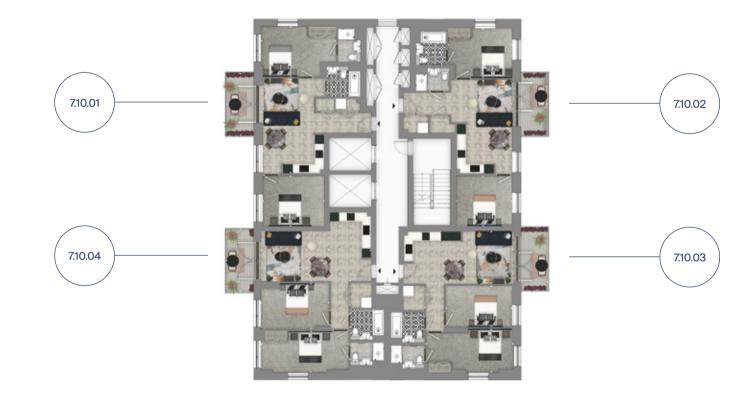


SITE MAP

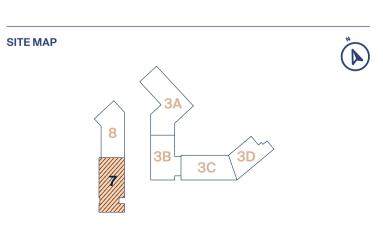


| 7.10.01 2 BED | TOTAL AREA Living Kitchen/Dining Master Bedroom Bedroom 2 Internal Area | 81.8 sq m 3.40 x 3.64m 2.63 x 4.05m 3.34 x 4.97m 3.36 x 4.10m 74.2 sq m | 880 sq ft 11'2" x 11'11" 8'8" x 13'3" 10'11" x 16'4" 11'0" x 13'5" 799 sq ft |
|-------------------------|---|---|--|
| | Balcony External Area | 4.15 x 1.83m 7.59 sq m | 13'7" x 6'0" 82 sq ft |
| 7.10.02 2 BED | TOTAL AREA Living Kitchen/Dining Master Bedroom Bedroom 2 Internal Area Balcony External Area | 78.8 sq m 2.85 x 4.05m 3.35 x 3.65m 3.30 x 4.25m 3.35 x 3.70m 71.4 sq m 4.15 x 1.78m 7.37 sq m | 848 sq ft 9'4" x 13'4" 11'0" x 12'0" 10'10" x 13'11" 11'0" x 12'2" 769 sq ft 13'7" x 5'10" 79 sq ft |

| 7.10.03 | TOTAL AREA | 80.1 sq m | 862 sq ft |
|---------|--|--|--|
| 2 BED | Living Kitchen/Dining Master Bedroom Bedroom 2 Internal Area | 3.40 x 3.50m 3.85 x 3.49m 5.80 x 2.91m 4.39 x 2.75m 72.7 sq m | 11'2" x 11'6" 12'8" x 11'5" 19'0" x 9'6" 14'5" x 9'0" 783 sq ft |
| | Balcony External Area | 1.78 x 4.15m 7.37 sq m | 510" x 137" 79 sq ft |
| 7.10.04 | TOTAL AREA | 83.8 sq m | 902 sq ft |
| 2 BED | Kitchen Living/Dining Master Bedroom Bedroom 2 | 2.75 x 4.57m 4.51 x 3.33m 5.81 x 2.75m 4.51 x 3.06m | 9'0" x 15'0" 14'10" x 10'11' 19'1" x 9'0" 14'10" x 10'0" |
| | Internal Area | 76.17 sq m | 820 sq ft |





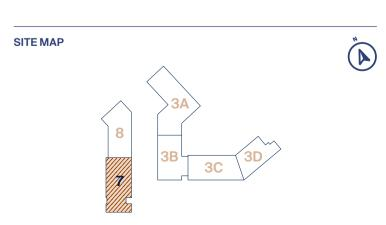


| 7.11.01 | TOTAL AREA | 81.8 sq m | 880 sq ft |
|---------|----------------|------------------|-------------------|
| 2 BED | Living | 3.40 x 3.64m | 11'2" x 11'11" |
| | Kitchen/Dining | 2.63 x 4.05m | 8'8" x 13'3" |
| | Master Bedroom | 3.34 x 4.97m | 10'11" x 16'4" |
| | Bedroom 2 | 3.36 x 4.10m | 11'0" x 13'5" |
| | Internal Area | 74.2 sq m | 799 sq f t |
| | Balcony | 4.15 x 1.83m | 13'7" x 6'0" |
| | External Area | 7.59 sq m | 82 sq ft |
| 7.11.02 | TOTAL AREA | 78.8 sq m | 848 sq ft |
| 2 BED | Living | 2.85 x 4.05m | 9'4" x 13'4" |
| | Kitchen/Dining | 3.35 x 3.65m | 11'0" x 12'0" |
| | Master Bedroom | 3.30 x 4.25m | 10'10" x 13'11" |
| | Bedroom 2 | 3.35 x 3.70m | 11'0" x 12'2" |
| | Internal Area | 71.4 sq m | 769 sq f t |
| | Balcony | 4.15 x 1.78m | 13'7" x 5'10" |
| | External Area | 7.37 sq m | 79 sq ft |


| 7.11.03 | TOTAL AREA | 80.1 sq m | 862 sq ft |
|---------|--|---|--|
| 2 BED | Living Kitchen/Dining Master Bedroom Bedroom 2 Internal Area | 3.40 x 3.50m 3.85 x 3.49m 5.80 x 2.91m 4.39 x 2.75m 72.7 sq m | 11'2" x 11'6" 12'8" x 11'5" 19'0" x 9'6" 14'5" x 9'0" 783 sq f t |
| | Balcony External Area | 1.78 x 4.15m 7.37 sq m | 5'10" x 13'7" 79 sq ft |
| 7.11.04 | TOTAL AREA | 83.8 sq m | 902 sq ft |
| 2 BED | Kitchen Living/Dining Master Bedroom Bedroom 2 Internal Area | 2.75 x 4.57m 4.51 x 3.33m 5.81 x 2.75m 4.51 x 3.06m 76.17 sq m | 9'0" x 15'0" 14'10" x 10'11" 19'1" x 9'0" 14'10" x 10'0" 820 sq f t |
| | Balcony External Area | 1.83 x 4.15m 7.59 sq m | 6'0" x 13'7" 82 sq ft |







A collaboration between MOUNT ANVIL and PEABODY



↑ THREE WATERS, BOW CREEK E3

Mount Anvil and Peabody's previous partnership

"With Peabody's rich heritage and Mount Anvil's reputation for unparalleled taste and workmanship, One Clapham Junction promises to be a masterpiece of collaboration"

MOUNT ANVIL Investing in *Quality*

90% of our people are also shareholders, so there's more pride poured into every project.

Our approach drives continuous improvement, bringing together some of the best minds in the business to create carefully considered and beautifully built homes that will endure.

This is what quality means to us, exceeding industry standards at every step.

LONDON SPECIALISTS

We've worked here and only here for 30 years - we know our great city and we know how to deliver what our residents care about.

AWARD-WINNING

- RESI Development of the Year
- Building Awards Housebuilder of the Year
- WhatHouse? Best Interior Design

PROJECT DIRECTORS

Mount Anvil's Project Directors have decades of London experience, so delivery of your home is in safe hands.

ARCHITECTURE

In-house architects refine layouts to create exceptional living spaces.

DESIGN PLANNING

Our bespoke 4D software helps deliver projects to a higher standard and with fewer complications.

HEALTH & SAFETY

Mount Anvil is proud to be the British Safety Council highest-rated developer.

FIVE STAR SERVICE

Your personal Customer Experience Manager will be by your side throughout the buying process, from answering your initial questions to showing you around your home.

CUSTOMER CARE

We've got you covered with year-round, 24-hour homeowner care.

PEABODY More than just a place to live

Founded in 1862, Peabody is recognised for exceptional quality homes, innovative design and a particular focus on placemaking.

A Peabody building is more than just a place to live. It's a sanctuary, a haven. It's a home.

EXPERTISE

With over 160 years of experience and expertise in property in London, Peabody is relentlessly committed to creating great places and building sustainable, high-quality new homes that stand the test of time.

AWARD-WINNING

Recognised at some of the biggest awards:

- Evening Standard
- Sunday Times British Homes Awards
- What House
- Royal Institute of British Architects

INVESTING IN COMMUNITIES

With significant development and regeneration expertise, Peabody invests in communities for the long-term and supports people to be healthier, wealthier and happier.

And with Peabody's rich heritage and Mount Anvil's reputation for unparalleled taste and workmanship, One Clapham Junction promises to be a masterpiece of collaboration.

- 01 These particulars are set out as a general outline only for guidance to intending Purchasers or Lessees, and do not constitute any part of an offer or contract. Any intending Purchasers, Lessees or Third Parties should not rely on them as statements or representations of fact, but must satisfy themselves by inspection, searches, enquiries, surveys or otherwise as to their accuracy. Mount Anvil and Peabody as such cannot be held responsible for any loss or damage including without limitation, indirect or consequential loss or damage, or any loss of profits resulting from direct or indirect actions based upon the content of these particulars.
- O2 All internal and external images of the development are computer generated images and are indicative only. All images used, including computer generated images and view photography, are for illustrative purposes. Individual features may vary. Furniture shown in images is not included in sales. prospective purchasers should not rely on the information within these particulars and must get their solicitor to check the plans and specification attached to their contract.
- O3 Floorplates are for illustration of layouts only and are not to scale. Planting on the balconies and terraces are indicative only and does not form part of the standard specification. All measurements given may vary within a tolerance of 5%.
- 04 The development name 'One Clapham Junction' is for marketing purposes only and Royal Mail may not include this within the determined postal address.
- 05 It should not be assumed that the property has all necessary planning, building regulation or other consents and Mount Anvil / Peabody have not tested any services, equipment or facilities. Any intending Purchasers, Lessees or Third Parties must satisfy themselves by inspection or otherwise.
- O6 The VAT position relating to the property may change without notice.
- 07 Travel times are approximate and calculated via Google Maps and TFL.
- 08 Mount Anvil and Peabody reserve the right (whether through the planning process or otherwise) to increase the height and/or elevation and/or massing or otherwise (including accommodation) of any block in the development. You'll be regarded, when making a reservation, as being aware and accepting this. This means you'll be expected to accept any consequential change in outlook or amenity because of such changes.

A destination by





