THE CHYKNELL HALL ——ESTATE——

SHROPSHIRE









THE CHYKNELL HALL —ESTATE—

CLAVERLEY, BRIDGNORTH, SHROPSHIRE WV15 5PP

Claverley 1.0 miles – Wolverhampton Halfpenny Green Airport 4.3 miles - Bridgnorth 5.6 miles - Wolverhampton 11.3 miles

Shrewsbury 26 miles - Birmingham City Centre 28 miles - Birmingham International Airport 36 miles

(Distances are approximate)

'An exceptional private estate'

Outstanding principal residence with immaculate interiors in formal gardens and grounds

Outdoor swimming pool and tennis court

5 additional houses and cottages

Substantial range of traditional buildings

Productive arable land, pasture and woodland extending to 201.89 acres

In addition, Sporting Rights owned across a further 427 acres and another 684 acres currently let in to provide a shoot across 1,312 acres

Available as a whole





Knight Frank Country Department 55 Baker Street London W1U 8AN

Will Matthews

will.matthews@knightfrank.com +44 (0) 20 7861 1440

www.knightfrank.com

Knight Frank Worcester Kingsway House, 40 Foregate Street Worcester WR11EE

Charles Probert

charles.probert@knightfrank.com +44 (0) 1905 746 884 Savills Private Office 33 Margaret Street London W1G OJD

Crispin Holborow cholborow@savills.com +44 (0) 20 7409 8881

www.savills.co.uk

Savills Telford Hall Court Telford TF3 4NF

Rhydian Scurlock - Jones rsjones@savills.com +44 (0) 1952 239 529

Viewing by appointment only.

These particulars are intended only as a guide and must not be relied upon as statements of fact. Your attention is drawn to the Important Notice on the last page of the brochure.

Summary

a substantial, Grade II Listed residence, five additional properties, with exceptional gardens, parkland and arable opportunity to acquire a secluded corner of Shropshire unique to the property.

extending in all to about 201 acres. The Estate comprises Chyknell Hall has been extensively and sympathetically thoughtfully considered and create an exceptional renovated throughout to an exceptional standard. sporting estate. Two ornamental lakes complete with Combining original character features with modern cascade provide a unique addition to the land. land. Chyknell Hall Estate presents an outstanding family living, with carefully curated entertaining spaces

The Chyknell Hall Estate is a unique, private estate countryside with uninterrupted, far reaching views. Externally, the gardens and grounds have been









Situation

The Chyknell Estate is situated in the rural county of Shropshire, in the open countryside. The desirable village of Claverley is approximately 1 mile to the east, providing amenities such as Post Office, public house and All Saints Church. The larger market town of Bridgnorth is about 6 miles to the west. Situated on the banks of the River Severn and steeped in history, Bridgnorth offers a thriving community, with amenities including supermarkets, independent and high street shops, restaurants and leisure facilities. Shrewsbury, Ludlow and Birmingham are all within 30 miles of the property, the latter providing national and international flights. Wolverhampton Halfpenny Green Airport is an international private jet airport only 4.3 miles southeast of the Estate. A direct rail service is available to London from Wolverhampton, with a journey time of 1 hour and 37 minutes.

Chyknell Estate, extends to approximately 201 acres, nestled in quiet and idyllic parkland. The main house occupies a central position taking full advantage of unspoilt views across Shropshire. The Estate is accessed along a private driveway with well-maintained permanent pasture, interspersed with mature parkland trees. The Estate has undergone significant improvements internally and externally, providing an exceptional private, yet accessible family home and sporting estate.



History

Chyknell Hall is a handsome, Grade II listed Regency house, designed by John Haycock and originally built in 1814. The house itself has been renovated throughout and enjoys the benefits of modern day living, whilst preserving and restoring the original characteristics designed by Haycock. In 1915 the Hall was greatly enhanced to include extensive works to the outstanding gardens. Completed by Russell Page, one of the most influential designers of the period, famous for his 'manipulation of space, form and volume'. The ownership of Chyknell Estate can be traced back as far as medieval times and this is only the fourth time in its history it has been available to purchase or offered for sale.



Chyknell Hall

The Hall occupies an elevated position, enjoying expansive views across the surrounding parkland and exquisite gardens. Internally, the house has been significantly restored and modernised in the last 7 years, designed and curated by renowned interior designer Guy Goodfellow.

from exceptionally designed reception rooms to include; provides dual corner seating with French doors leading Drawing room, Dining room and Library, complete with to the inner courtyard. The Bannerman courtyard, original ornate, marble fireplace surrounds, cornicing, which has been mirrored on 5 Hertford Street, features and large bay windows with outstanding views across automatic roof covers, internal surround sound system the lawns. Located off the rear hallway is a large family, and heaters. The courtyard provides a stunning oasis On entering the Hall you are brought directly into the 'Cleary & Hall' Kitchen with a 'La Cornue' central island perfectly created for al-fresco dining and entertaining. main Entrance Hall and stairway. The house benefits cooker providing a unique focal point. The breakfast area





Accommodation

The ground floor accommodation continues with Billiards room, Study, Estate office, prep kitchen/flower room with boot room and the Loggia.

The Loggia comprises a outdoor entertaining space, with integrated fire pit, heaters and sound system. Overlooking a delicate lavender and box parterre onto the pleached lime lawn beyond, creating a seamless transition between indoor and outdoor living space.

The impressive cantilevered staircase leads from the Entrance Hall to a galleried landing. The principal bedroom suite benefits from a large bay window, enjoying south facing views across the gardens and parkland, together with an opulent en-suite and dressing room. There are a further 8 bedroom suites to the first floor, each having been designed and curated with individual features and decor to match. To the second floor there are a further two bedroom suites with living area, perfect for guest accommodation.

Chyknell Hall has a cellar complete with wine tasting room, silver safe and plant room facilities, including the Building Management System (BMS), hot water system and boiler room all controlled using Trend.




































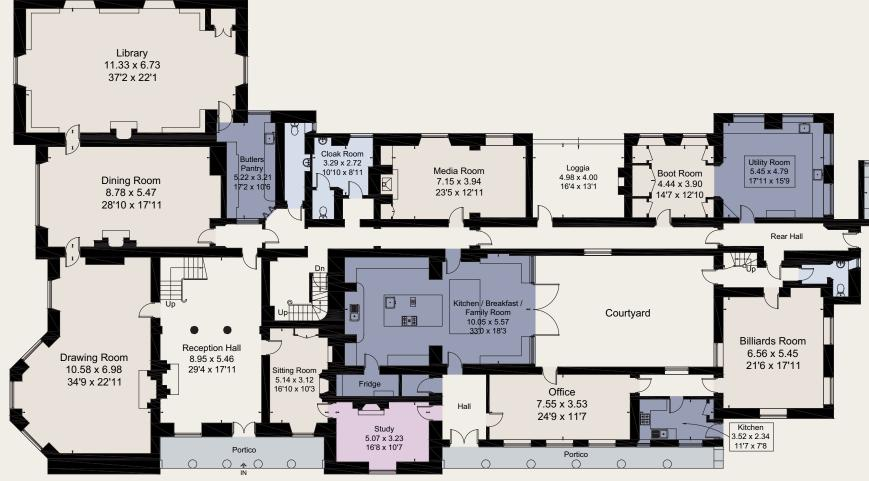








Chyknell Hall - Floor Plans



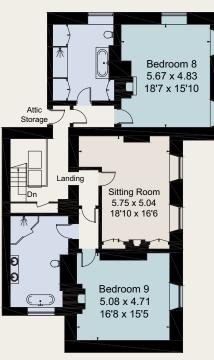


Approximate Gross Internal Floor Area:

Chyknell Hall - 1371.7 sq m / 14,765 sq ft
Cellar - 96.3 sq m / 1,036 sq ft
Greenhouse / Bin Store - 28.5 sq m / 307 sq ft
Total - 1,496.5 sq m / 16,108 sq ft
(Excluding Courtyard / Loggia)
For identification only, not to scale.







Second Floor



First Floor

Greenhouse 5.80 x 2.90 19'0 x 9'6

> Bin Store 4.32 x 2.66 14'2 x 8'9

Gardens

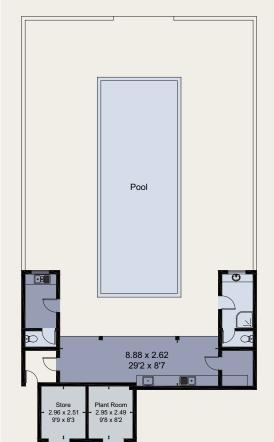
each with an alternative character and focus. Providing privacy to the south facing elevation, is a vast clipped borders, with a variety of flowers and shrubs. Adjacent orchard, completed with heritage variety fruit trees

The gardens at Chyknell are an outstanding feature. A is the pleached lime lawn, an immaculate feature of creation of Russell Page, arranged into compartments, the garden enjoyed from the comfort of the Loggia. Beyond the wild meadow, protected by a low wall, is the swimming pool, featuring two changing rooms with yew, sheltering the formal lawns, bordered by mature WC, showers and large pool house. The swimming pool yew hedging with expansive views across the ha-ha to is heated by an air source unit and benefits from sound the parkland. Continuing around the elevations, a paved pathway leads to another lawn with beautiful herbaceous court, dramatic woodland, kitchen garden and walled

Approximate Gross Internal Floor Area:

Swimming Pool Buildings - 36.9 sq m / 397 sq ft (Excluding Open Spaces) For identification only, not to scale.





Swimming Pool Buildings























The Courtyard

Situated off the western carriage driveway is the Grade II Listed courtyard. Comprising a range of traditional buildings dating back to 1792, the buildings have been sympathetically converted to provide three residential dwellings as well as providing over 9,000 sq ft of additional conversion potential, subject to planning, that are currently used for storage.

THE COACH HOUSE

Comprising of one reception room, kitchen, utility and bedroom to the ground floor and three bedrooms to the first. The Coach House has been finished to a high standard internally.

STABLE COTTAGE

Adjoining The Coach House, is Stable Cottage, comprising two reception rooms, kitchen and boot room to the ground floor, and three bedrooms to the first.

STABLE FLAT

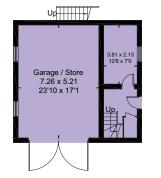
Stable Flat provides first floor accommodation over a large garage. Comprising large sitting room, kitchen and a bedroom.



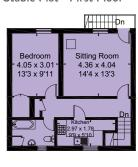


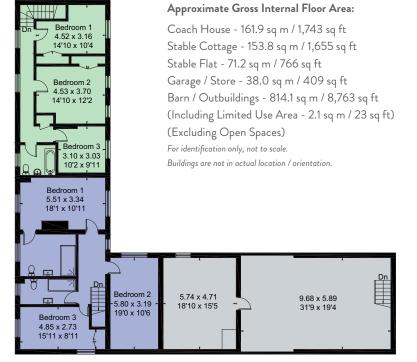
The Courtyard ~ Floor Plans

Stable Flat - Ground Floor



Stable Flat - First Floor





Coach House - First Floor

Stable Cottage -

First Floor

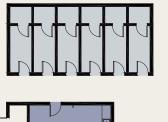
Stable Cottage - Ground Floor

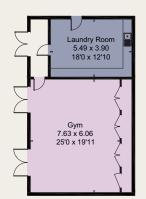


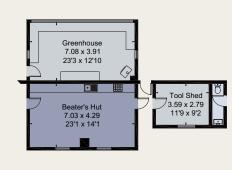
Estate Yard

In addition to the traditional buildings there are a further shutter doors and integrated security system. Tool shed, range of buildings to the rear. Featuring a steel portal with gardeners facilities, timber clad beaters room with frame machinery store with timber cladding, triple roller log burner and kitchen and kennels.

Vehicle / Tractor Shed 9.17 x 5.45 30'1 x 17'11







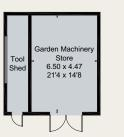


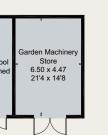




Approximate Gross Internal Floor Area:

Kennel - 42.0 sq m / 452 sq ft Barn / Outbuildings - 814.1 sq m / 8,763 sq ft (Including Limited Use Area - 2.1 sq m / 23 sq ft) (Excluding Open Spaces) For identification only, not to scale. Buildings are not in actual location / orientation.





Additional Cottages

CHYKNELL LODGE

with private gardens surrounding.

4 WALLHILL COTTAGE

Situated at the eastern entrance to the Estate is Located outside of the main parkland is 4 Wallhill Chyknell Lodge. Occupying a secluded position, the Cottage. Benefitting from approved planning permission lodge comprises two reception rooms and two bedrooms, for redevelopment into an improved residential dwelling, the cottage occupies an idyllic, private position.





Chyknell Lodge - First Floor



Chyknell Lodge - Ground Floor

Approximate Gross Internal Floor Area:

Chyknell Lodge - 100.4 sq m / 1,081 sq ft For identification only, not to scale.



The Land

Extending in all to about 182 acres the land at Chyknell Estate comprises of approximately 41 acres of mature broad-leaf woodland, about 30 acres of grass leys, and 110 acres of permanent pasture, the majority of which is parkland. Scattered across the parkland are beautiful mature oak and chestnut trees.

The arable land at Chyknell Estate is Grade 2 according to the Agricultural Land Classification, where the scale runs from Grade 1 being the highest quality, to Grade 5. The remaining pastureland is Grade 3.



Sporting

In addition to the freehold ownership, the Estate benefits from ownership of an additional 427 acres of sporting rights. Further to the owned sporting rights the Estate lets in 684 acres of additional land on the following licences;

- 226 acres to the south-west of the estate.
 10-month sporting licence.
- 392 acres to the north east of the estate. 10-month sporting licence.
- 66 acres to the north of the estate. 5-year sporting lease/licence.

The shoot has been enhanced and developed sensitively to create an outstanding pheasant and partridge shoot. Witnessing significant upgrades during the current ownership, utilising the shoot for family and entertainment days, amounting to 10-15 days per season.









General Remarks

METHOD OF SALE

The Estate is to be offered for sale by private treaty.

TENURE AND POSSESSION

The Estate is offered freehold, with vacant possession available upon completion to the majority, with Stable Flat subject to tenancy and the land let on licence.

SPORTING, TIMBER AND MINERALS

The sporting, timber and mineral rights are included in the sale, so far as they are owned by the vendor.

PLANNING AND DESIGNATIONS

Address	Designation
Chyknell Hall	Grade II
The Courtyard at Chyknell Hall	Grade II

The Estate is situated within a Nitrate Vulnerable Zone (NVZ) and within the West Midlands Green Belt.

WAYLEAVES, RIGHTS OF WAY AND EASEMENTS

The Estate will be sold subject to and with the benefit of all existing rights, both public and private, including rights of way, supply, drainage, water abstraction, electricity supplies and other rights, covenants, restrictions and obligations, quasi-easements and all wayleaves, whether referred to or not.



SERVICES, EPC RATING AND COUNCIL TAX BAND

Address	Services	EPC Rating	Council Tax Band
Chyknell Hall	Mains water, mains electricity, fibre broadband, oil fired central heating (gas for the kitchen) and private drainage.	F	Н
The Coach House	Mains water, mains electricity, fibre broadband, oil fired central heating and private drainage.	D	D
Stable Cottage	Mains water, mains electricity, fibre broadband, oil fired central heating and private drainage.	Е	В
Stable Flat	Mains water, mains electricity, oil fired central heating and private drainage.	F	А
Chyknell Lodge	Mains water, mains electricity, fibre broadband, oil fired central heating and private drainage.	G	D
4 Hill Cottage	No services connected but all available in proximity.	N/A	N/A



VAT

Any guide prices quoted or discussed are exclusive of VAT. In the event of a sale of the Estate or any part of it, or any right attached to it becoming chargeable for the purposes of VAT, such tax will be payable in addition to the purchase price.

FIXTURE AND FITTINGS

A list of fixtures, fittings and furnishings included in the sale is available from the selling agents. In addition, some contents could be payable in addition to the purchase price.

PLANS, AREAS AND SCHEDULES

The plans and associated acreages have been prepared for illustrative purposes and their accuracy cannot be guaranteed.

VIEWINGS

Viewings are strictly by prior appointment and are to be arranged through the vendors agents.

DIRECTIONS

What3words to the entrance gates: ///shrubbery.from.conductor











46



Viewing strictly by appointment only. Please contact:



Knight Frank Country Department 55 Baker Street London W1U 8AN

Will Matthews

will.matthews@knightfrank.com +44 (0) 20 7861 1440

www.knightfrank.com

charles.probert@knightfrank.com

Knight Frank Worcester Kingsway House, 40 Foregate Street Worcester WR1 1EE

Charles Probert

+44 (0) 1905 746 884

Savills Private Office

Crispin Holborow cholborow@savills.com +44 (0) 20 7409 8881

www.savills.co.uk

Savills Telford Hall Court 33 Margaret Street Telford TF3 4NF London W1G 0JD

> Rhydian Scurlock - Jones rsjones@savills.com +44 (0) 1952 239 529

IMPORTANT NOTICE

Savills, their clients and joint agents give notice that:

They are not authorised to make or give any representations or warranties in relation to the property either here or elsewhere, either on their own behalf or on behalf of their client or otherwise. They assume no responsibility for any statement that may be made in these particulars. These particulars do not form part of any offer or contract and must not be relied upon as statements or representations of fact.

Any areas, measurements or distances are approximate. Building measurements are approximate and taken from OS data. The text, images and plans are for guidance only and are not necessarily comprehensive. It should not be assumed that the property has all necessary planning, building regulation or other consents and Savills have not tested any services, equipment or facilities. Purchasers must satisfy themselves by inspection or otherwise. Particulars prepared: July 2024. REF: 42025010LB. © Designed & produced by Bespoke Brochures | bespokebrochures.co

