

Sare Mace

HYDE PARK HAMMERSMITH CITY OF LONDON WESTMINSTER **CHELSEA GREENWICH** RIVER THAMES **FULHAM PECKHAM RYE BATTERSEA CAMBERWELL** WANDSWORTH **CLAPHAM COMMON DULWICH PARK DULWICH VILLAGE**





""What's the use of a great city
having temptations if fellows don't
yield to them?""

Award winning Aquinna Homes, present their latest collection of 12 prestigious, four/five, three, two and one bedroom luxury homes, located right in the heart of Dulwich



Sir John Soane (1753 - 1837)

'Soane Place' takes its name from the famous architect Sir John Soane, who designed the nearby Dulwich Picture Gallery - the first purpose-built art gallery in the world.

Both designs epitomise all that is innovative, cutting edge and classical.







Dulwich Picture Gallery (Est. 1817)





Soane Place (2022)

Eager to blend in the traditional Dulwich English heritage, Aquinna Homes are keen to pool all their creative resources into creating new, dramatic, London townhouses and apartments with a CONTEMPORARY TWIST... packed full of the latest technological innovations, with functionality and form at its heart.





Sare Pace

" ... so you want to live in 'LONDON'..."

One of the most vibrant, exuberant, exciting cities in Great Britain - the cultural capital of the world! ... and you want to live in a quiet, leafy, exclusive, secluded, village neighbourhood with the very best schools, the best sports facilities, lovely parks, and the most beautiful houses to call home. All so close to London, it is easy to forget that you are only 5 miles from Charing Cross Station.

Soane Place has it all.

London's best kept secretsssshhh!

A rural village setting in the heart of London, 15 minutes from London Bridge.









STONE GLASS BRONZE

Heavily featured in the high-end luxury market is the 'back to basics' protection of non-renewable resources and appreciation of the use of 'raw' materials - such as stone, bronze, glass, and wood.

Unsurprisingly everyone wants - the REAL thing!



THE BEST OF BRITISH



Fortnum & Mason, Harvey Nichols,
Henley Regatta, Rolls-Royce, The Royal Family, M&S, Aston Martin,
Twinings, Land Rover, Royal Mail, British Airways,
Harrods, Cadbury, Burberry, Wimbledon Tennis Championships,
Lords Cricket Ground, Pimms, Jaguar, Hunter,
Barbour, Gordon's Gin, and fish & chips.



ON YOUR DOORSTEP



Famous Hotels - Claridges, The Dorchester, The Ritz and The Connaught.

Shopping - Harrods, Harvey Nichols, Selfridges,
Christie's and Sotheby's auction houses, Bond Street and Saville Row.

Schools - Westminster, St Pauls and Dulwich College.



GLOBAL CONNECTIONS



NEW YORK • PARIS • SYDNEY • HONG KONG • DUBAI • ROME • MILAN BARCELONA • TOKYO • SINGAPORE • LAS VEGAS • FRANKFURT



STEP OUT IN STYLE

CABARET

DEAR EVAN HANSEN

FROZEN

MAMMA MIA

LES MISÉRABLES

SIX

PHANTOIVI OF THE OPERA

ΜΑΤΙΙ ΝΑ

 $H\Delta MIITON$

////CKED

TINA TURNER THE MUSICAL

& IIIIIFT

GET UP STAND UP

COME FROM AWAY

MOULIN ROUGE

BACK TO THE FUTURE

London is home to some of the very best theatre and live music venues in the world including large capacity stage venues such as Wembley Arena, The O2 Arena, Royal Albert Hall, and Royal Opera House. The West End

– London's equivalent to New York City's Broadway – offers an ever-changing programme of stage shows to suit all tastes.

PAL ER MAJESTY'S T ROYAL OPERA SHAKESPEARE'S YOU SADLER'S

ATIONIAI THEATRE

BARBICAI

ENGLISH NATIONAL OPER

regent's park open air theatre

THEATRE ROYAL DRURY LAN

KIT KAT CLUB AT THE PLAYHOUS!

LYCEUN

APOLLO THEATRI

APOLLO VICTORIA THEATRE

DOMINION



DULWICH VILLAGE









Dulwich Village

Nestled just five miles south of the City of London, lies distinct and exclusive Dulwich Village. A beautiful neighbourhood village boasting a plethora of the very best schools, sports facilities, golf courses, The Dulwich Picture Gallery, idyllic park, impressive houses and a High Street with picturesque shops and pubs.

People of interest educated, or having resided in Dulwich Village include

- Ernest Shackleton, Polar Explorer
 - PG Wodehouse, Writer
- Margaret Thatcher, former UK Prime Minister
 - Sir Joseph Paxton, Architect
 - Sir John Soane, Architect
- Charles Dickens, Writer, famously ended the "Pickwick Papers"
 ith the title character retiring to Dulwich 'one of the most pleasant spots near London

1 MINUTE TO DULWICH PICTURE GALLERY • 15 MINUTES FROM LONDON BRIDGE • 40 MINUTES TO CLARIDGES



PEACEFUL CHARACTER









Dulwich's peaceful picturesque 'English village'

Peppered around this peaceful village are a variety of Victorian and Edwardian properties.

The attractive High Street boasts an eclectic mix of boutique shops and independent restaurants, alongside larger restaurant chains, situated in beautiful buildings that exude sophistication and exclusivity.

In addition to the world-renowned Dulwich Picture Gallery is nearby


Dulwich Park - a 29-hectare space with gardens, boating lake and pavilion - the perfect picnic spot on a beautiful day.

Why not also try your hand at cricket, croquet, hockey, squash or tennis at the Dulwich Sports Club - a fine example of traditional English sport or trip the light fantastic at the village's very own Gratton Dance Centre.

This picture-perfect village really does have something for everyone!



DULWICH HERITAGE









'Dreamy Dulwich' 'History of the Dulwich Estate'

The Elizabethan actor, Edward Alleyn (1566 - 1626) bought the 1500-acre estate and bequeathed it to support and educate 12 disadvantaged students.

It still supports various prestigious schools, an almshouse and a chapel to this day.

In 1967 the Leasehold Reform Act was introduced to stimulate house sales; a Scheme of Management was formed to scrutinise and manage new development and safeguard the unique character of the historic neighbourhood for future generations.



LEAFY DULWICH









Dulwich's peaceful, picturesque, English neighbourhood village

From the **12**th to the **16**th century the Manor of Dulwich was densely wooded. It was part of the Great North Wood which extended from New Cross to Croydon.

Three fragments remain in Dulwich: Sydenham Hill Wood and Cox's Walk, Dulwich Wood, and Dulwich Upper Wood.

In 1905 The Dulwich Estate set aside 127 acres of land to be protected as an area of

outstanding beauty. As well as **76** acres of Dulwich Park, it also has **40** acres of allotments, **69** acres of ancient wood and **12** playing fields.



WORLD CLASS EDUCATION

"...the choice is yours, with an array of independent and state nursery, primary and secondary schools"

PRIMARY SCHOOLS

Dulwich Prep London SE21 (3-13 yrs) INDEPENDENT 1.2 miles

Dulwich Village C of E Infants' School SE21 – Ofsted rated OUTSTANDING – STATE 0.1 miles

Dulwich Hamlet Junior School SE21 – Ofsted rated OUTSTANDING – STATE 0 mile

Rosendale Primary School SE21 – Ofsted rated OUTSTANDING - STATE 0.6 miles

Dulwich College Kindergarten and Infants' School – DUCKS SE21 (6mths-7yrs) – INDEPENDENT 1.7 miles

Herne Hill School SE24 (2-7yrs) INDEPENDENT 0.9 miles

Oakfield Prep School SE21 (2-11yrs) – INDEPENDENT 0.9 miles

Rosemead Prep School SE21 (2-11yrs) – INDEPENDENT 1.1 miles

Judith Kerr Primary School SE24 (3-11yrs) – STATE 0.5 miles

SECONDARY SCHOOLS

Alleyn's School SE21 (4-18yrs) – INDEPENDENT 0.5 miles

Dulwich College SE21 (4-18 yrs) – INDEPENDENT 0.8 miles

Charter School North Dulwich SE24 – Ofsted rated OUTSTANDING – STATE 0.5 miles

Charter School East Dulwich SE22 – Ofsted rated GOOD – STATE 0.9 miles

Harris Boys' Academy SE22 – Ofsted rated OUTSTANDING – STATE 1.8 miles

Harris Girls' Academy SE22 – Ofsted rated OUTSTANDING – STATE 2 miles

Harris City Academy SE19 – Ofsted rated OUTSTANDING – STATE 3.2 miles

Kingsdale Foundation School SE21 – Ofsted rated OUTSTANDING – STATE 1.5 miles

James Allen's Girls' School – JAGS SE21 (4-18yrs) – INDEPENDENT – 0.3 miles

Sydenham High School SE26 (4-18yrs) – INDEPENDENT 3 miles





Dave Mace

SOANE PLACE I DULWICH VILLAGE I LONDON I SE21

EAST MEETS WEST

A truly contemporary blend.

Large, first floor drawing rooms with floating bays, featuring bronze picture windows.

Enhanced daylight is evident throughout the homes.



GLASS
Glass is used extensively to create bright, light, and spacious interior spaces; maximising natural daylight to bring the outside in.
Additional glazed panels dramatically enhance the effect of the full-length bronzed picture windows of the formal drawing room dazzling the room with extra sunlight.
This ingenious glass detailing has been echoed around the full-height front doors, in the corridors and the staircases.



BRONZE
lusive bronze coloured contemporary detailing is featured throughout the design, a popular choice amongst the new architectural eliteral e
High quality architecture embodies an elegant combination of distinctive heritage with glamorous, individually designed, simple, functional and practical solutions.





REAL STONE

Crisp, cool, slabs of reconstituted Bath coloured stone dominate the protruding facia / facade, cleverly highlighting the classical Regency drawing room in its new form.

Real stone is echoed and incorporated throughout these luxury homes in the kitchen, bathroom, and the beautiful secluded private garden designs.



FLEXIBLE LIVING

The lower ground floor family room on plots 4-12 offers the ultimate in flexibility.

Easily adaptable from a cosy family room to a playroom, cinema room or, if desired, an additional bedroom with full shower room facilities at the same level.



HIGH TECH LUXURY LIVING


Cat 6 cabling is installed throughout each home creating a high-tech 'highway' and thus adding a great deal of comfort around 'future-proofing' your home. This network, coupled with an ultra-fast fibre network link, supports high-speed data transfer around your home for reliable data transfer for multiple current and future applications.

Alarm systems, panic buttons, front-door entry 'Ring' systems, Nest heating controls, control lighting to selected rooms and selected air conditioning, support the concept of high-tech luxury living.

SECURITY

Privacy and safety are fundamental to the modern family - and these homes are brimming with innovation
- from electronic security gates to underground car parking, panic buttons in the principal bedrooms, video ring doorbells
and state of the art alarm and sprinkler safety systems.

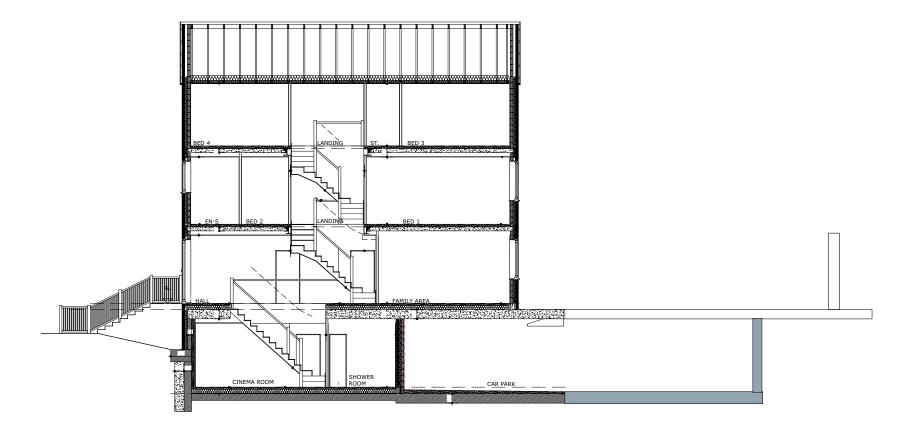




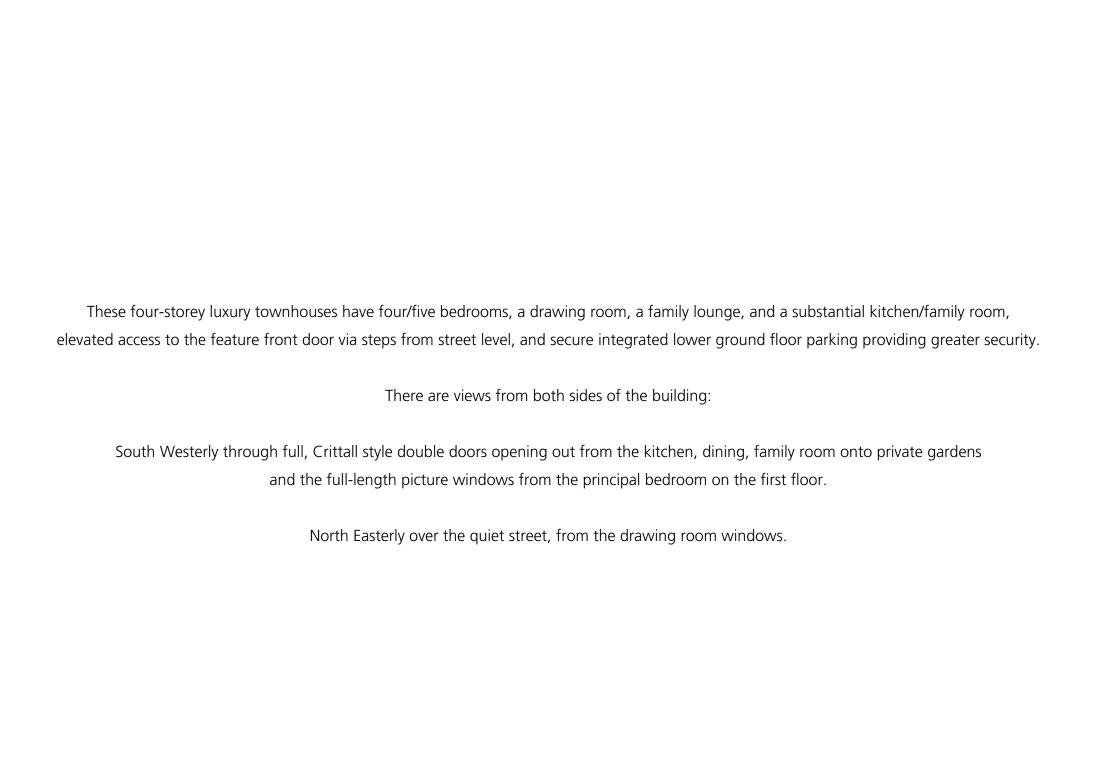
First floor


Second floor

TYPICAL SECTIONAL VIEW OF UNITS 4-11



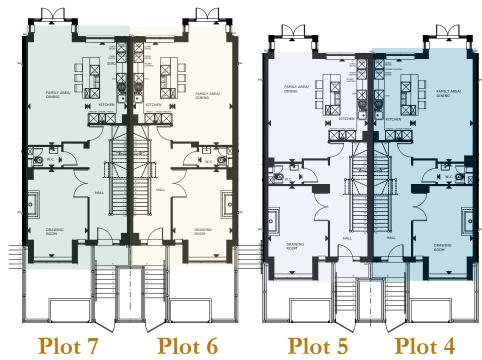






PLOTS 4 - 7 ROOM LAYOUTS





Lower Ground Floor

Plot 7

	III	IL
Family Lounge	6.88 x 3.42	22′7″ x 11′3″
Utility	2.12 x 2.15	7′0″ x 7′1″
Shower	2.36 x 2.50	7′9″ x 8′3″

Plot 5

	1111	11
Family Lounge	6.87 x 3.42	22′7″ x 11′3′
Utility	2.41 x 2.15	7′11″ x 7′1″
Shower	1.96 x 2.50	6'5" x 8'3"

Plot 6

	m	ft
Family Lounge	6.88 x 3.42	22′7″ x 11′3″
Utility	2.37 x 2.15	7′9″ x 7′1″
Shower	1.96 x 2.50	6′5″ x 8′3″

Plot 4

	m	ft
Family Lounge	5.81 x 3.42	19′8″ x 11′3′
Utility	1.96 x 2.15	6′5″ x 7′6″
Shower	2.36 x 2.29	7′9″ x 8′3″

Ground Floor

Plot 7

	m	ft
Family/Dining/ Kitchen	5.98 x 7.43	19′8″ x 24′5″
Drawing Room	3.61 x 5.29	11′10″ x 17′5″
W.C.	1.67 x 1.25	5′11" x 4′1"

Plot 5

Family/Dining/		
Kitchén	5.98 x 7.43	19'8" x 24'5"
Drawing Room	3.61 x 5.29	11′10″ x 17′5″
W.C.	1.68 x 1.25	5'6" x 4'1"

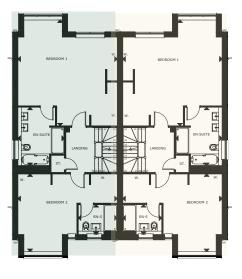
Plot 6

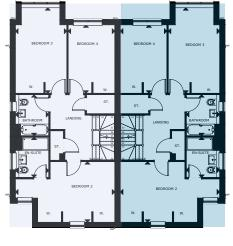
	m	ft
Family/Dining/ Kitchen Drawing Room W.C.	5.98 x 7.43 3.61 x 5.29 1.68 x 1.25	19'8" x 24'5" 11'10" x 17'5" 5'6" x 4'1"

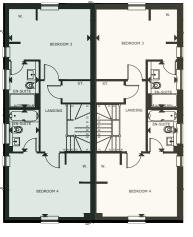
	m	ft
Family/Dining/ Kitchen	5.98 x 7.43	19′8″ x 24′5″
Drawing Room	3.61 x 5.29	11′10″ x 17′5
W.C.	1.62 x 1.25	5′4″ x 4′1″



PLOTS 4 - 7 ROOM LAYOUTS









Plot 7 P

Plot 6

Plot 5

Plot 4

Plot 7 Plot 6

Plot 5 Plot 4

First Floor

Plot 7

Plot 5

Bedroom 2

Bedroom 3

Bedroom 4

Bath

En-Suite

	m	ft
Bedroom 1	5.98 x 6.38	19'8" x 20'11
Bedroom 1 En-s	2.80 x 3.51	9'2" x 11'6"
Bedroom 2	5.98 x 4.68	19'8" x 15'4"
Bedroom 2 En-s	2.33 x 1.80	7′8″ x 5′11″

5.98 x 3.65

3.09 x 5.15

2.80 x 4.12 2.00 x 2.46

2.00 x 2.42

ft

19'8" x 12'0"

10'2" x 16'11"

6'7" x 8'1"

6'7" x 8'0"

Plot 6

	m	ft
Bedroom 1	5.98 x 6.38	19'8" x 20'11'
Bedroom 1 En-s	2.80 x 3.63	9'2" x 11'11"
Bedroom 2	5.98 x 4.68	19'8" x 15'4"
Bedroom 2 En-s	2.33 x 1.80	7′8″ x 5′11″

Plot 4

	m	ft
Bedroom 2	5.98 x 3.65	19'8" x 12'0"
Bedroom 3	3.09 x 5.15	10'2" x 16'11
Bedroom 4	2.80 x 4.12	9'2" x 13'6"
Bath	2.00 x 2.46	6′7″ x 8′1″
En-Suite	2.00 x 2.42	6′7″ x 8′0″

Second Floor

Plot 7

	m	ft
Bedroom 3	4.64 x 4.02	15′3″ x 13′2″
Bedroom 3 En-s	1.70 x 2.64	5′7″ x 8′8″
Bedroom 4	4.64 x 3.65	15'3" x 12'0"
Bedroom 4 En-s	1.70 x 2.41	5′7″ x 7′11″

Plot 6

11000		
	m	ft
Bedroom 3	4.64 x 4.02	15′3″ x 13′2″
Bedroom 3 En-s	1.70 x 2.64	5′7″ x 8′8″
Bedroom 4	4.64 x 3.65	15'3" x 12'0"
Bedroom 4 En-s	1.70 x 2.41	5′7″ x 7′11″

Plot 5

	m	ft
Bedroom 1	4.64 x 5.35	15′3″ x 17′7″
En-suite	2.04 x 3.69	6′9″ x 12′1″

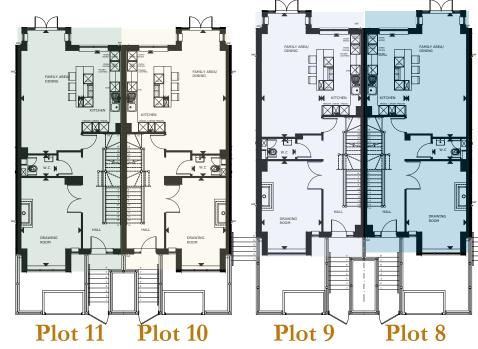
	III	IL
Bedroom 1	4.64 x 5.35	15′3″ x 17′7′
En-suite	2.04 x 3.69	6′9″ x 12′1″



PLOTS 8 - 11 ROOM LAYOUTS



Plot 11 Plot 10 Plot 9 Plot 8



Lower Ground Floor

Plot 11

	m	ft
Family Lounge	5.98 x 3.42	19′8″ x 11′3′
Utility	2.14 x 2.15	7′0″ x 7′1″
Shower	2.36 x 2.50	7′9″ x 8′3″

Plot 9

	m	ft
Family Lounge	6.88 x 3.42	22′7″ x 11′3
Utility	2.37 x 2.15	7′9″ x 7′1″
Shower	1.96 x 2.50	6′5″ x 8′3″

Plot 10

	m	ft
Family Lounge	6.87 x 3.42	22′7″ x 11′3″
Utility	2.41 x 2.15	7′11″ x 7′1″
Shower	1.96 x 2.50	6′5″ x 8′3″

Plot 8

Family Lounge 6.88 x 3.42 22'7" x	11′3′
Utility 2.12 x 2.15 7'0" x 7	1"
Shower 2.36 x 2.50 7'8" x 8	3"

Ground Floor

Plot 11

	m	ft
Family/Dining/ Kitchen	5.98 x 7.42	19′8″ x 24′5″
Drawing Room	3.61 x 5.29	11′10″ x 17′5″
W.C.	1.76 x 1.25	5′9″ x 4′1″

Plot 9

	111	11
Family/Dining/		
Kitchén	5.98 x 7.43	19'8" x 24'5"
Drawing Room	3.61 x 5.29	11′10″ x 17′5′
W.C.	1.80 x 1.25	5′11" x 4′1"

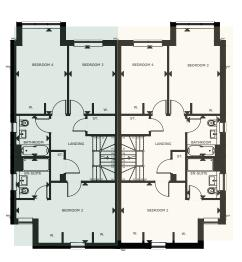
Plot 10

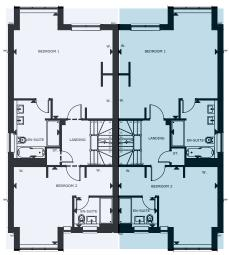
	m	ft
Family/Dining/ Kitchen	5.98 x 7.43	19′8″ x 24′5″
Drawing Room	3.61 x 5.29	11′10″ x 17′5″
W.C.	1.68 x 1.25	5′6″ x 4′1″

	III	IL
Family/Dining/		
Kitchén	5.98 x 7.43	19'8" x 24'5"
Drawing Room	3.61 x 5.29	11′10″ x 17′5′
W.C.	1.80 x 1.25	5′11" x 4′1"



PLOTS 8 - 11 ROOM LAYOUTS

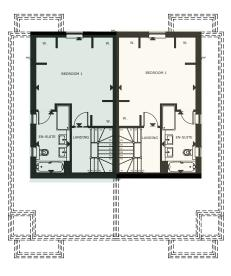




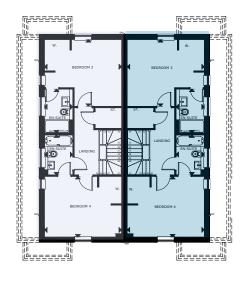
Plot 11 Plot 10

Plot 9

Plot 8



Plot 11 Plot 10



Plot 9 Plot 8

First Floor

Plot 11

	m	ft
Bedroom 2	5.98 x 3.65	19'8" x 12'0"
Bedroom 3	3.09 x 5.15	10'2" x 16'11"
Bedroom 4	2.80 x 4.12	9'2" x 13'6"
Bath	2.00 x 2.46	6′7″ x 8′1″
En-Suite	2.00 x 2.42	6′7″ x 8′0″

Plot 9

	m	ft
Bedroom 1	5.98 x 6.38	19'8" x 20'11
Bedroom 1 En-s	2.80 x 3.63	9'2" x 11'11"
Bedroom 2	5.98 x 4.68	19'8" x 15'4"
Bedroom 2 En-s	2.33 x 1.80	7′8″ x 5′11″

Plot 10

	m	ft
Bedroom 2	5.98 x 3.65	19'8" x 12'0"
Bedroom 3	3.09 x 5.15	10'2" x 16'11"
Bedroom 4	2.80 x 4.12	9'2" x 13'6"
Bath	2.00 x 2.46	6′7″ x 8′1″
En-Suite	2.00 x 2.42	6′7" x 8′0"

Plot 8

	m	ft
Bedroom 1	5.98 x 6.38	19'8" x 20'11
Bedroom 1 En-s	2.80 x 3.51	9'2" x 11'6"
Bedroom 2	5.98 x 4.68	19'8" x 15'4"
Bedroom 2 En-s	2.33 x 1.80	7′8″ x 5′11″

Second Floor

Plot 11

	m	ft
Bedroom 1	4.64 x 5.35	15′3″ x 17′7″
En-suite	2.04 x 3.69	6′9″ x 12′1″

Plot 9

	m	ft
Bedroom 3	4.64 x 4.02	15'3" x 13'2"
Bedroom 3 En-s	1.70 x 2.64	5′7″ x 8′8″
Bedroom 4	4.64 x 3.65	15′3″ x 12′0″
Bedroom 4 En-s	1.70 x 2.41	5′7″ x 7′11″

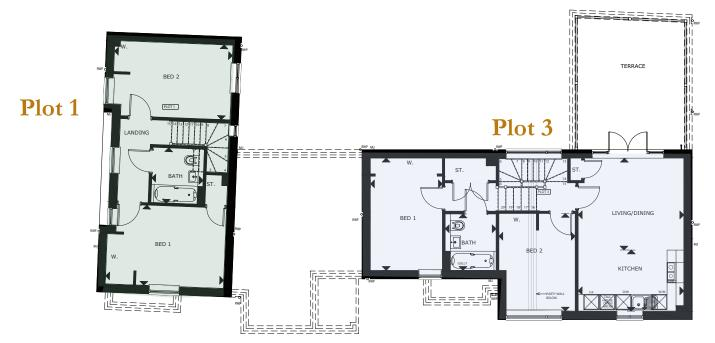
Plot 10

Dearcon 1 1.01 x 3.33 13 3 x 17 7		m	ft
LIT-Suite 2.04 x 3.03 0 3 x 12 1	Bedroom 1	4.64 x 5.35	15′3″ x 17′7″
	En-suite	2.04 x 3.69	6′9″ x 12′1″

	m	π
Bedroom 3	4.64 x 4.02	15′3″ x 13′2′
Bedroom 3 En-s	1.70 x 2.64	5′7″ x 8′8″
Bedroom 4	4.64 x 3.65	15′3″ x 12′0′
Bedroom 4 En-s	1.70 x 2.41	5′7″ x 7′11″







Plot 1 Ground Floor

	m	ft
Living	4.60 x 3.45	15′1″ x 11′4′
W.C.	1.86 x 1.45	6′1″ x 4′9″
Kitchen/Dining	4.60 x 2.93	15′1″ x 9′8″

First Floor

	m	ft
Bedroom 1	4.60 x 3.12	15′1″ x 10′3
Bedroom 2	4.60 x 2.91	15′1″ x 9′7″
Bath	2.00 x 2.16	6′7″ x 7′1″

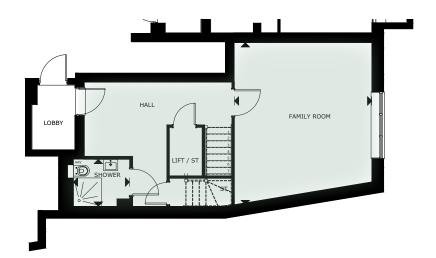
Plot 2 Ground Floor

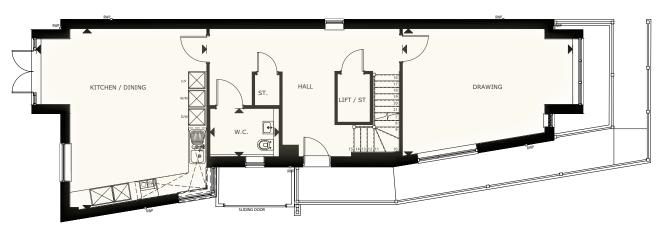
		m ft
Kitchen/Living		
/Dining	7.49 x 5.40	24′7″ x 17′9″
Bedroom 1	3.01 x 4.42	9′11″ x 14′6″
Bath	2.18 x 1.98	7′2″ x 6′6″

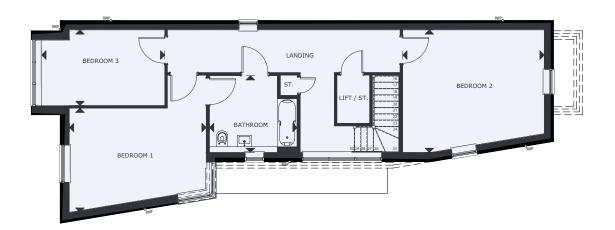
Plot 3 First Floor

	m	ft
Living/Dining	4.11 x 3.02	13'6" x 9'11"
Kitchen	4.11 x 2.38	13′6″ x 7′10″
Bedroom 1	2.80 x 4.37	9'2" x 14'4"
Bedroom 2	2.97 x 3.80	9′9″ x 12′6″
Bath	1.98 x 2.19	6′6″ x 7′3″









Lower Ground Floor

m

Family Lounge 4.84 x 5.71 15'11" x 8'9" Shower 1.98 x 1.65 6'6" x 5'5"

Ground Floor

m ft

Dressing Room 5.99 x 4.48 19'8" x 14'9" W.C. 2.43 x 1.69 8'0" x 5'7" Kitchen/Dining 6.01 x 6.38 19'9" x 20'11"

First Floor

m ft

Bedroom 1 4.82 x 3.67 15'10" x 12'1"

Bedroom 2 4.99 x 4.32 16'5" x 14'2"

Bedroom 3 4.34 x 2.66 14'3" x 8'9"

Bathroom 3.08 x 2.70 10'2" x 8'11"

THE FINER DETAILS

Each house has been designed to delight the eve with a stunning blend of classic and modern elegance seamlessly merging traditional features and contemporary fittings.

GENERAL





Traditionally built brick and block Engineered timber flooring to homes with all the benefits of modern construction techniques

Gas fired underfloor heating throughout each home via high efficiency condensing boiler

Acoustic separation between houses

Air conditioning to Family room, Principal bedroom, and bedroom two in plots 4-11, Family room and Principal bedroom in plot 12

Control lighting to selected rooms via an iOS / Android app

Individual room temperature control via iOS / Android app

Energy efficient downlighters to all rooms with pendant fittings in Family / Dining area, Kitchen and Principal bedroom where illustrated

Dimmer switches to Family area. Living room and Principal bedroom

Brushed chrome sockets and light switches throughout each property (with selected USB outlets)

'Ring' front doorbell connection via an iOS / Android app

The Principal bedroom Dressing room, where relevant, is comprehensively fitted with a bespoke range of furniture incorporating fitted drawers. shelves and hanging rails

Built in wardrobes to all other bedrooms

Porcelanosa ceramic flooring to Kitchen, Family room, Utility, and Cloakroom & bathrooms

Hallway, Drawing Room, Family Lounge and Lower Ground Floor Hallway

Glazed Crittall style doors to rear garden where illustrated

Crittall style glass panels to lower ground floor Family Lounge

Oak staircase with oak handrails and glass panel balustrades

Engineered timber painted front door with multi-point security locking

Contemporary architraves and skirtings throughout property

Contemporary style cornicing to ground floor, Principal bedroom and Bedroom two

Bronze coloured powder coated low maintenance aluminium double-glazed, windows with multi-point security locking

100% premium wool luxury carpet


"Dru" Maestro contemporary gas fireplace to Drawing room in plots 4-11

Two underground parking spaces allocated to plots 4-12 and one to plots 1-3, with provision of electric vehicle charging points in each plot

Full fire sprinkler system to plots 4-11 inclusive

Photo Voltaic Solar panels to all plots

Heat recovery to shower waste outlets on plots 4-11 for enhanced environmental efficiency



SECURITY AND HOME ENTERTAINMENT

Intruder alarm fitted with panic buttons to Principal bedroom and by front door

Keypad car park entry fob system to all plots via Lower Ground Floor to control electric gate


Security lighting to front and rear and lighting to garden area

Multipoint locking system to all external doors and windows

High level TV points and SkvO wiring

Hard-wired CAT 6 connectivity, with patch panels in plots 4-12, ethernet socket in all rooms to enable faster data transfer to Smart TV, Sky Box, PC etc (Smart TV, Sky Box, PC router and switch not included)

















Interiors from other Aquinna show homes

BESPOKE DESIGNER KITCHEN

Contemporary Leicht kitchen cabinets throughout and includes plinth lighting in plots 4-11 only

Independent bespoke island units with dedicated lighting (plots 4-11)

Provision for water softener in plot 1 and plots 4-11 only. (water softener to be added by customer post-occupation)

Co-ordinated SileStone work surfaces & splash back behind hob

Under slung stainless-steel sink with fluted drainer in SileStone work surface

Blanco food waste disposal unit

Quooker sink tap with three water functions, including steaming hot water

Electric induction hob with centrally positioned integrated extractor fan, by Miele, (plots 4-11)

Elica integrated extractor hood (plots 1-3)

Falmec over hob extractor hood (plot 12)

Two electric multi-function ovens, microwave, and integrated coffee machine and dishwasher by Miele (plots 4-11)

One multi-function oven, one combination microwave, 60/40 fridge freezer, dishwasher by Miele (plots 1, 2, 3 and 12)

Integrated full height fridge & freezer by Miele

Separate Utility room unit with washing machine and tumble dryer by Miele (except plots 1,2,3 and 12 – fitted with an integrated washer-dryer by Siemens)

Wine cooler by Caple (plots 4-12 only)

Hafele soft close integrated waste bins to plots 4-11



separate handset to principal

LED illuminated mirrors

4-11 only

En-suite and En-suite 2 in plots

(incorporating shaver points and

de-misting pads) to all Bathrooms

LUXURY BATHROOMS & EN-SUITES



Contemporary style white bathroom suite by Villeroy and Boch

Stand-alone seamless Villerov and Boch bath to Principal bedroom ensuite (plots 4-11 only)

Villeroy and Boch bath with tiled bath panels to Family bathrooms

Wall mounted Villeroy and Boch WC with concealed Geberit cistern in all Bathrooms

Villeroy and Boch vanity units to Bathrooms and En-suites (not Lower Ground Floor shower rooms)

Fully tiled walls to Bathrooms and 'Wet room' walk-in fully fitted En-suites, and half height tiling to shower area with glass wall Cloakrooms by Porcelanosa with enclosure, rain shower head and integrated mirrors to suit

Bespoke SileStone shelves

Chrome Hansgrohe mixer taps

Heated ladder style chrome towel rails to all Bathrooms and En-suites

Co-ordinated Porcelanosa ceramic floor tiles

Vanity units under basins to Cloakrooms

Fully landscaped garden including uplighters

External tap to rear

External power sockets to rear

EXTERNAL SPACE

Substantial paved patio area

Low maintenance bronze coloured aluminium rainwater goods





PREMIER Guarantee 10-year Premier Guarantee Warranty We operate under the Consumer Code for Home Builders





















Interiors from other Aquinna show homes





Dave Mace

Is it any wonder Aquinna Homes sought to extend their exclusive residential portfolio right into the heart of Dulwich.

It offers something special for everyone!







01494 739 400 WWW.AQUINNAHOMES.COM

Aquinna Homes plc is an experienced, award winning, and well funded homebuilder founded in 2004. We are committed to creating high quality aspirational homes in the very best locations throughout London and the South-East. Our portfolio includes luxurious city apartments, delightful village mews, signature buildings inspired by renowned architects and substantial family homes. You are in safe hands with our experienced team of professionals who take pride in creating beautiful homes of outstanding quality, each with the Aquinna hallmark of attention to detail.





SELLING AGENT



soaneplace@sequencenewhomes.co.uk

020 8022 4809 dulwich@knightfrank.com

Knight Frank Aquinna Homes plc, Award Winning Developers

Aquinna Homes plc

Best House Building Company
South East England



Disclaimer: Artist's perspectives, plans and diagrams used in this brochure are intended to be a general guide to the appearance of the development. However it is necessary from time to time for us to make architectural changes, therefore prospective purchasers are advised to check the latest plans with our sales consultants. Due to our policy of continual improvement, we reserve the right to vary the specification as and when it may become necessary. Whilst all statements contained in this brochure are believed to be correct, they are not regarded as statements or representations of fact and neither the Agents nor their clients guarantee their accuracy. The statements are not intended to form any part of an offer or a contract. The postcode shown may not be consistent with the new postal address. Winter 2022.