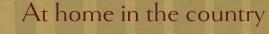


# The RESIDENCES

### ELCOT PARK



The Residences at Elcot Park perfectly balance the sanctuary of home with the luxurious amenities of a full-service boutique hotel.

Each residence can be tailored to your exact requirements and includes use of all the hotel's facilities, surrounded by the idyllic West Berkshire countryside.









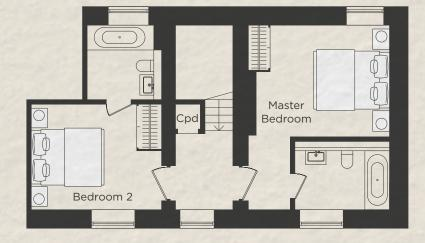


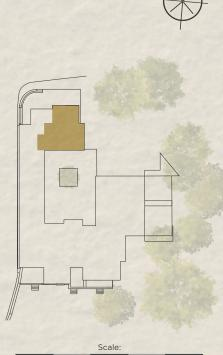


### Willow

#### **Ground Floor**

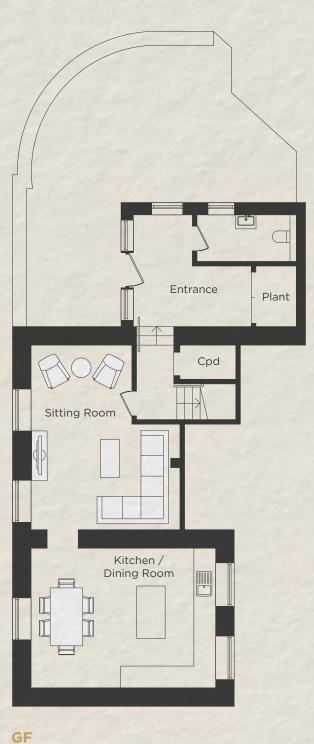
Sitting Room	6.25m x 4.40m	20'6 x 14'5
Kitchen / Dining Room	5.95m x 4.55m	19'6 x 14'11
Study	4.20m x 3.40m	13'9 x 11'2
First Floor		
Master Bedroom	4.55m x 3.60m	14'11 x 11'10
Bedroom 2	4.20m x 3.40m	13'9 x 11'2
TOTAL	99 sq m	1065 sq ft





GF

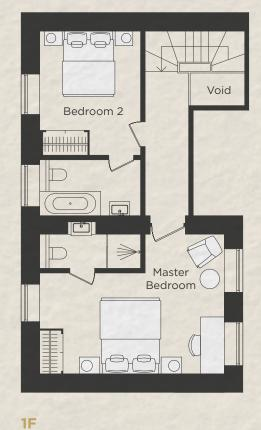
Floorplans shown are approximate measurements only. Exact layouts and sizes may vary. The dimensions are not intended to be used for carpet sizes, appliance sizes or items of furniture. Furniture layouts indicative only. Kitchen layout indicative only. Floorplans have been sized to f it the page, as a result this plan may not be at the same scale as plans on other brochures.



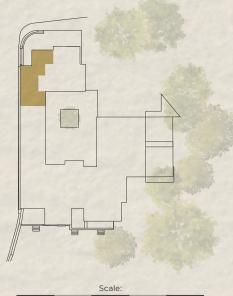
### Hazel

#### **Ground Floor**

Sitting Room	5.95m x 4.80m	19'6 x 15'9
Kitchen / Dining Room	5.95m x 4.50m	19'6 x 14'9
First Floor		
Master Bedroom	5.95m x 4.50m	19'6 x 14'9
Bedroom 2	4.00m x 3.25m	13'1 x 10'8
TOTAL	93.5 sq m	1006 sq ft







Floorplans shown are approximate measurements only. Exact layouts and sizes may vary. The dimensions are not intended to be used for carpet sizes, appliance sizes or items of furniture. Furniture layouts indicative only. Kitchen layout indicative only. Floorplans have been sized to f it the page, as a result this plan may not be at the same scale as plans on other brochures.



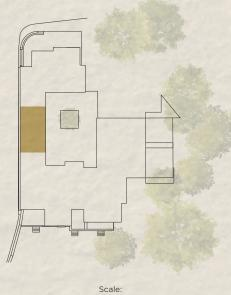


### Beech

#### **Ground Floor**

Sitting Room	5.95m x 4.85m	19'6 x 15'11
Kitchen / Dining Room	5.95m x 3.95m	19'6 x 13'0
First Floor		
Master Bedroom	4.85m x 4.20m	15'11 x 13'9
Bedroom 2	5.95m x 3.95m	19'6 x 13'0
TOTAL	82.5 sq m	888 sq ft





GF

Floorplans shown are approximate measurements only. Exact layouts and sizes may vary. The dimensions are not intended to be used for carpet sizes, appliance sizes or items of furniture. Furniture layouts indicative only. Kitchen layout indicative only. Floorplans have been sized to f it the page, as a result this plan may not be at the same scale as plans on other brochures.



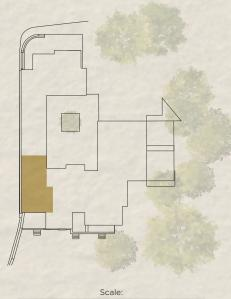


### Oak

#### **Ground Floor**

Sitting Room	5.95m x 4.55m	19'6 x 14'11
Kitchen / Dining Room	7.85m x 6.05m	25'9 x 19'10
First Floor		
Master Bedroom	4.35m x 4.15m	14'3 x 13'7
Bedroom 2	4.55m x 4.50m	14'11 x 14'9
Bedroom 3	5.95m x 3.45m	19'6 x 11'4
TOTAL	129.8 sq m	1397 sq ft





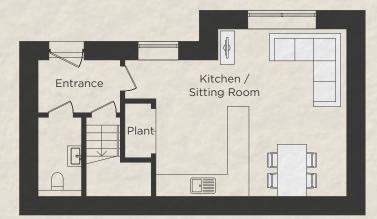
Floorplans shown are approximate measurements only. Exact layouts and sizes may vary. The dimensions are not intended to be used for carpet sizes, appliance sizes or items of furniture. Furniture layouts indicative only. Kitchen layout indicative only. Floorplans have been sized to f it the page, as a result this plan may not be at the same scale as plans on other brochures.

1F


### Elm

#### **Ground Floor**

Kitchen / Sitting Room	7.15m x 5.40m	23'5 x 17'9
First Floor		
Master Bedroom	4.75m x 3.55m	15'7 x 11'8
Bedroom 2	5.35m x 3.45m	17'7 x 11'4
Dressing Room	3.90m x 2.45m	12'10 x 8'0
TOTAL	70.3 sq m	756 sq ft







Ν

Floorplans shown are approximate measurements only. Exact layouts and sizes may vary. The dimensions are not intended to be used for carpet sizes, appliance sizes or items of furniture. Furniture layouts indicative only. Kitchen layout indicative only. Floorplans have been sized to f it the page, as a result this plan may not be at the same scale as plans on other brochures.

1F

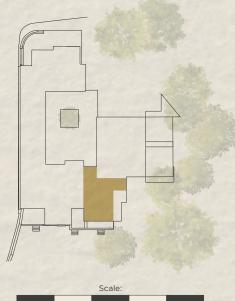


### Cedar

#### **Ground Floor**

TOTAL	67.2 sq m	723 sq ft
Dressing Room	2.90m x 2.70m	9'6 x 8'10
Bedroom 2	3.85m x 3.60m	12'8 x 11'10
Master Bedroom	4.10m x 3.75m	13'5 x 12'4
Kitchen / Dining / Sitting Room	7.35m x 4.85m	24'1 x 15'11





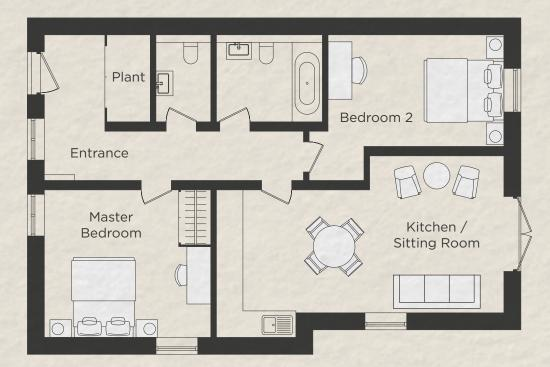
GF

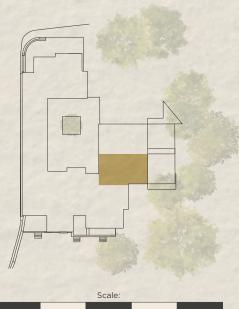
Floorplans shown are approximate measurements only. Exact layouts and sizes may vary. The dimensions are not intended to be used for carpet sizes, appliance sizes or items of furniture. Furniture layouts indicative only. Kitchen layout indicative only. Floorplans have been sized to f it the page, as a result this plan may not be at the same scale as plans on other brochures.

## Holly

#### **Ground Floor**

Kitchen / Sitting Room	7.60m x 3.90m	24'11 x 12'10
Master Bedroom	4.40m x 3.90m	14'5 x 12'10
Bedroom 2	4.65m x 2.95m	15'3 x 9'8
TOTAL	58.4 sq m	628 sq ft





Ν

GF

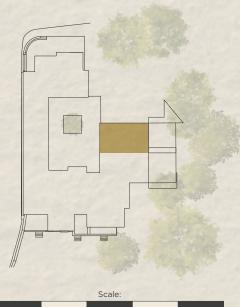
Floorplans shown are approximate measurements only. Exact layouts and sizes may vary. The dimensions are not intended to be used for carpet sizes, appliance sizes or items of furniture. Furniture layouts indicative only. Kitchen layout indicative only. Floorplans have been sized to f it the page, as a result this plan may not be at the same scale as plans on other brochures.

### Rowan

#### **Ground Floor**

TOTAL	57.6 sq m	620 sq ft
Bedroom 2	4.65m x 2.95m	15'3 x 9'8
Master Bedroom	4.40m x 3.25m	14'5 x 10'8
Kitchen / Sitting Room	7.60m x 4.15m	24'11 x 13'7





GF

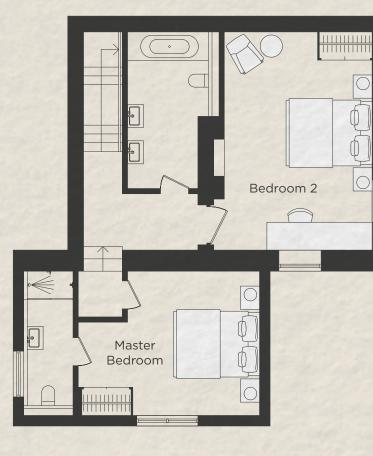
Floorplans shown are approximate measurements only. Exact layouts and sizes may vary. The dimensions are not intended to be used for carpet sizes, appliance sizes or items of furniture. Furniture layouts indicative only. Kitchen layout indicative only. Floorplans have been sized to f it the page, as a result this plan may not be at the same scale as plans on other brochures.


### Sycamore

#### **Ground Floor**

Sitting Room	6.95m x 6.05m	22'10 x 19'10
Kitchen / Dining Room	6.55m x 4.10m	21'6 x 13'5
First Floor		
Master Bedroom	5.15m x 4.10m	16'11 x 13'5
Bedroom 2	6.20m x 4.20m	20'4 x 13'9
TOTAL	100.2 sq m	1078 sq ft







Floorplans shown are approximate measurements only. Exact layouts and sizes may vary. The dimensions are not intended to be used for carpet sizes, appliance sizes or items of furniture. Furniture layouts indicative only. Kitchen layout indicative only. Floorplans have been sized to f it the page, as a result this plan may not be at the same scale as plans on other brochures.

1F

