

Chester Terrace, Regent's Park NW1




































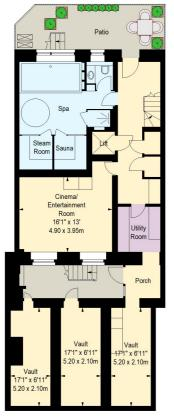
Chester Terrace, Regents Park, NW1

Approximate gross internal area

4350 sq ft / 404.12 sq m (Including Internal Vault & Excluding Outside Vaults) Outside Vaults 259 sq ft / 24.06 sq m



Key : CH - Ceiling Height









Bedroom 5

12'4" x 8'8"

3.75 x 2.65m

Bedroom 3 13'3" x 8'8"

4.05 x 2.65m

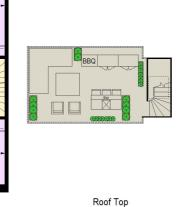
Bedroom 4

11'10" x 9'0"

3.60 x 2.74m

Bedroom 2

15'5" x 9'





Ground Floor First Floor Second Floor

The floor plan is not to scale and measurements and areas shown are approximate and therefore should be used for illustrative purposes only. The plan has been prepared in accordance with the RICS code of Measuring Practice and whilst we have confidence in the information produced, it must not be relied on. If there is any aspect of particular importance, you should carry out or commission your own inspection of the property.