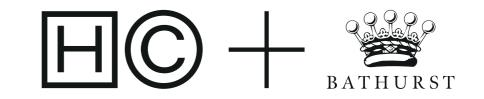


THE STEADINGS

CIRENCESTER



The Steadings, Cirencester







Welcome to The Steadings, Cirencester

The first phase of The Steadings, HarperCrewe's new neighbourhood of 1, 2, 3, 4 & 5 bedroom homes, offers you an opportunity to be part of a future-proof, design led community, with eco credentials that exceed the new Future Homes Standards now – and that will evolve with new technologies in the future.

Taking design inspiration from Cirencester's Cotswold heritage and working in collaboration with The Bathurst Estate, our new homes at The Steadings combine cutting edge eco-credentials with a neighbourhood focus on community, wellbeing and longevity.





Homes for the Future

HarperCrewe's commitment to achieving more sustainable ways of living at The Steadings starts by simply building better.

We've incorporated a range of green technologies and facilites in our new homes to enhance your day to day living for years to come;

- Air Source Heat Pumps
- Waste Water Heat Recovery
- Improved U Values; floors, walls, windows, doors
- System 3 Fans
- Electric Vehicle Charging Points
- Increased Air Tightness
- Bicycle Storage





What's good for the planet, is good for you.

With our green technologies addressing space heating, hot water demand and ventilation in a way that is much kinder to the planet, it also makes it easier on your outgoings. The reduced demand and efficient delivery of the kind of energy you need to be comfortable in your new home will save you stress and money.

The future-proofing at The Steadings isn't only about energy saving and the positive environmental elements we're factoring into this new neighbourhood.

The sustainable technologies we have built into our homes is part of the wider sustainability benefits that are being achieved at The Steadings, Cirencester.



What does that mean for the planet, and for you?

- An average saving of £555 per year on utility bills
- Less than a third of the carbon emissions of an older, second-hand home
- Access to products such as green mortgages, with lower interest rates






The Steadings Community Management Trust

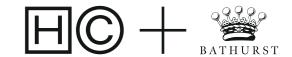
The Steadings Community Management Trust is an independent, not-for-profit organisation that safeguards the community land and facilities for those that live, work or enjoy time at The Steadings.

The Steadings Community Management Trust is there to not only look after the space, facilities and local community – it has been set up work with everyone that has a connection to The Steadings to ensure this neighbourhood evolves and thrives for years to come.

To find out more, visit steadingscmt.org.uk







The perfect place to put down roots

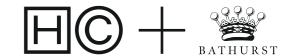
Known as the 'Capital of the Cotswolds', Cirencester's mix of rural English living and connections to cities, towns and great schools make both convenient and charming in equal measure.

Being located on the fringes of the Cotswolds is more than enough to entice most people to Cirencester – with the town's authentic community spirit adding to the lasting appeal. The beautiful surroundings make Cirencester ideal for anyone seeking out a slice of quintessential England to settle in.

While most of us love the idea of a waking up to a rural backdrop every morning, we often assume that comes with the cost of sacrificing the needs for modern living – but that isn't the case when it comes to Cirencester.

Living in Cirencester means you're only just over an hour away from the big cities of Bristol and Oxford, keeping you very well connected. Kemble train station is 6 miles away and provides services to Swindon, Cheltenham and London Paddington in around 90 minutes.





By car, Cheltenham Warwick, Bristol, Bath and Gloucester can be easily accessed – with Bristol Airport offering both domestic and international flights for travel further afield.

Shopping in the town includes a mix of well-known chain stores such as Boots, WH Smith and Argos alongside a buzzing collection of independent boutique shops. For eating out, the most popular choice in the town is Jesse's Bistro – awarded two AA Rosettes and serving food made with locally sourced ingredients.

For families with children, there's a choice of both 'Good' and 'Outstanding' Ofsted rated primary schools – with both Cirencester Kingshill School and Cirencester Deer Park School achieving a 'Good' Ofsted rating for secondary education.









Our Development Partner, The Bathurst Estate

Long considered one of the country's most beautiful privately owned parks, and with 300 years of stewardship, The Bathurst Estate upholds the highest sustainable principles. The estate provides green space, woods, bridleways and historic parkland for the community to explore and enjoy. Throughout the 15,000 acres of The Bathurst Estate, the vision of securing a sustainable and progressive future is of the utmost importance, keeping the area and its people thriving.

From creating green wildlife corridors to providing affordable housing, The Bathurst Estate's mission to ensure a safe, sustainable and beautiful environment continues moving forward.

Whether you're looking for a home with more space, a home that's more manageable – or you want a new home in Cirencester with more eco-credentials, you'll find it at The Steadings.



HC Studio Specification

We've made it simple for you to make your home your own. Select your finishes from our Studio HC Homestyles, which have been curated to reflect both the way you want to live in your new home and how you want it to look.

Choose from the finishes options in Country Contemporary, Urban or Natura homestyles for a professionally curated interior design look that's selected by you.

- Your choice of Symphony kitchen from their Gallery Range
- Blanco composite 1.5 bowl kitchen sin
- Warm white downlights to kitchen and bathrooms
- Your choice* of tiling and flooring to wet areas
- Hangrohe brassware with Coolstart technology
- Roca sanitaryware
- Merlyn shower screens and enclosures
- Fitted, mirrored wardrobes to bedroom 1
- Air Source Heat Pump
- System 3 fans
- Waste water heat recovery
- Electric vehicle charging point
- Bicycle storage
- Bespoke timber front door
- PIR external lighting
- AEG appliances*
- Quartz worksurfaces*



The Arkley



Kitchen 4.61m x 1.80m (15'1" x 5'11") Living/Dining 4.61m x 4.41m (15'1" x 14'5") Bedroom 3.81m x 3.91m (12'6" x 10'6")

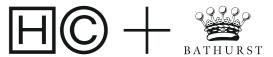
Total area: 762 sq ft

Please note, floorplans and dimensions are taken from architectural drawings and are for guidance only. Dimensions stated are within a tolerance of plus or minus 50mm.

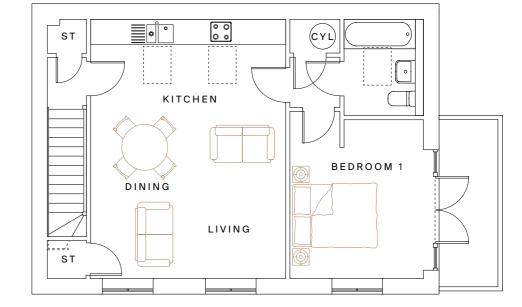
Overall dimensions are usually stated and there may be projections into these. Kitchen layouts are indicative only and may change. To confirm specific details on our homes please ask your Sales Advisor.

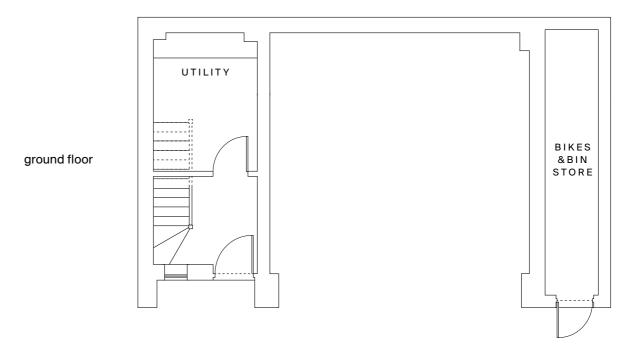
The Steadings

first floor



The Arkley 1 bedroom coach house





The Alperton



Kitchen/Living/Dining 6.26m x 4.62m (20'6" x 15'2") Bedroom 3.85m x 3.24m (12'7" x 10'7")

Total area: 698 sq ft

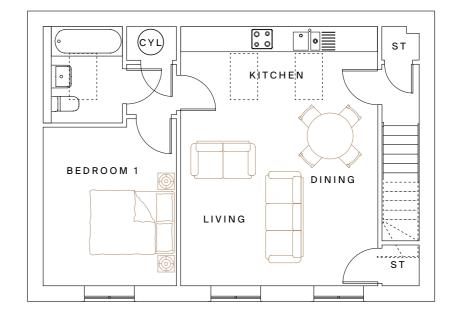
Please note, floorplans and dimensions are taken from architectural drawings and are for guidance only. Dimensions stated are within a tolerance of plus or minus 50mm. Overall dimensions are usually stated and there may be projections into these. Kitchen layouts are indicative only and may change. To confirm specific details on our homes please ask your Sales Advisor.

The Steadings

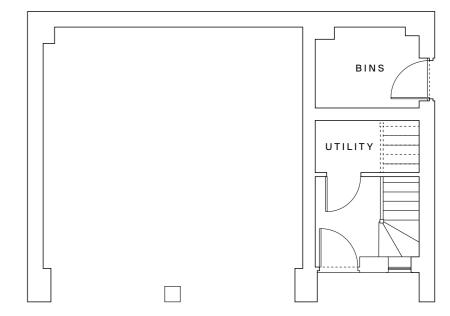


The Alperton 1 bedroom coach house

first floor



ground floor



 $\label{thm:continuous} \textbf{Garage allocation varies from plot to plot. Please ask your Sales Advisor for plot specific details.}$

The Chase



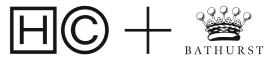
Kitchen/living 5.60m x 3.91m (18'4" x 12'10")

Bedroom 1 3.91m x 3.40m (12'10"x 11'2") Bedroom 2 4.35m x 2.85m (14'3" x 9'4")

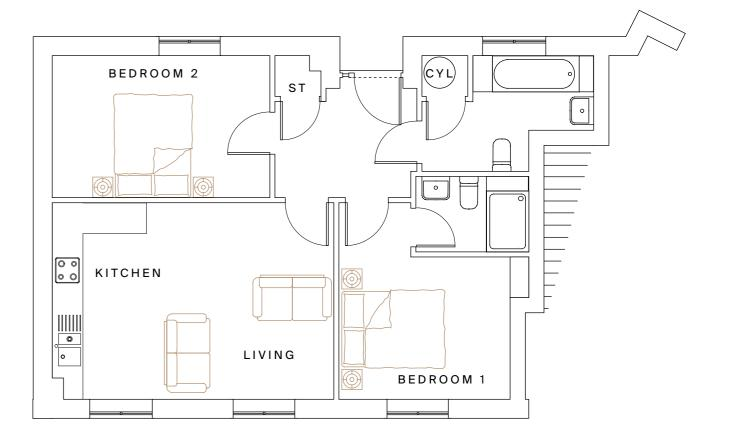
Total area: 694 sq ft

Please note, floorplans and dimensions are taken from architectural drawings and are for guidance only. Dimensions stated are within a tolerance of plus or minus 50mm. Overall dimensions are usually stated and there may be projections into these. Kitchen layouts are indicative only and may change. To confirm specific details on our homes please ask your Sales Advisor.

The Steadings



The Chase Plot 52 2 bedroom apartment



The Chase



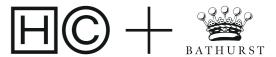
Kitchen/living/dining 7.15m x 3.66m (23'5" x 12'0")

Bedroom 1 5.26m x 3.098m (17'3" x 10'22) Bedroom 2 5.10m x 3.66m (16'9" x 12'0")

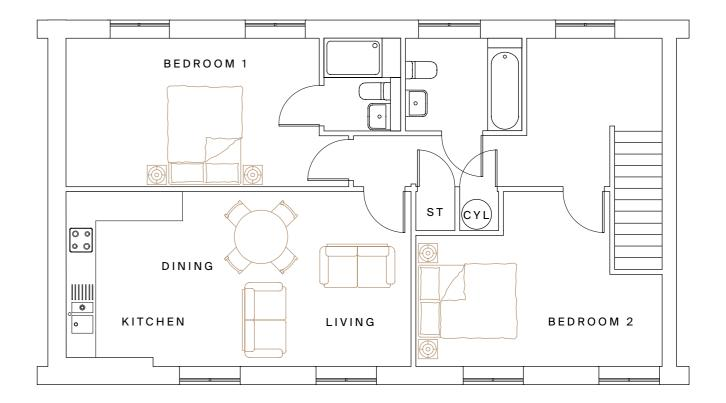
Total area: 958 sq ft

Please note, floorplans and dimensions are taken from architectural drawings and are for guidance only. Dimensions stated are within a tolerance of plus or minus 50mm. Overall dimensions are usually stated and there may be projections into these. Kitchen layouts are indicative only and may change. To confirm specific details on our homes please ask your Sales Advisor.

The Steadings



The Chase Plot 53 2 bedroom apartment



The Bayswater

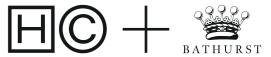


Kitchen/Living/Dining 6.03m x 4.38m (19'4" x 14'4") Bedroom 1 3.95m x 2.93m (12'11" x 9'7") Bedroom 2 3.43m x 2.96m (11'3" x 9'9")

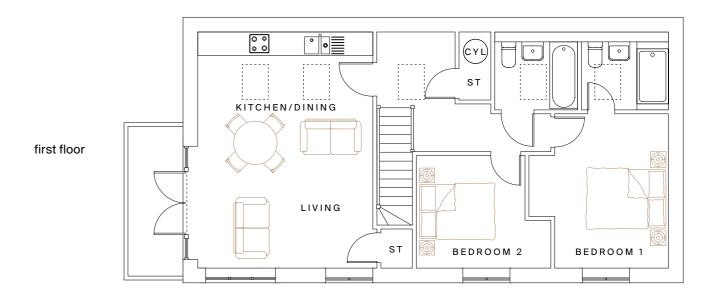
Total area: 906 sq ft

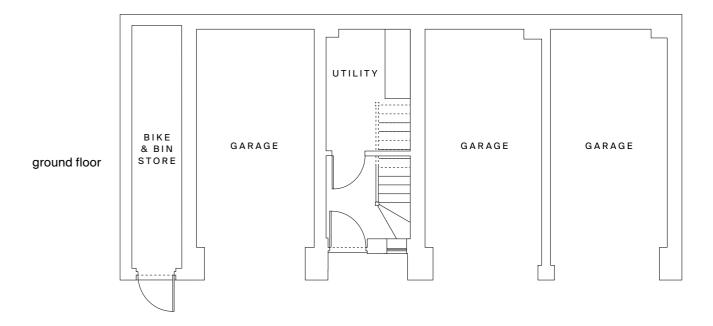
Please note, floorplans and dimensions are taken from architectural drawings and are for guidance only. Dimensions stated are within a tolerance of plus or minus 50mm. Overall dimensions are usually stated and there may be projections into these. Kitchen layouts are indicative only and may change. To confirm specific details on our homes please ask your Sales Advisor.

The Steadings



The Bayswater 2 bedroom coach house





The Belmont

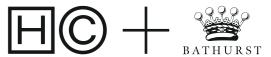


Kitchen/living/dining 6.03m x 4.35m (19'4" x 14'3") Bedroom 1 4.47m x 3.87m (14'8" x 12'8") Bedroom 2 3.87m x 3.14m (12'8" x 10'4")

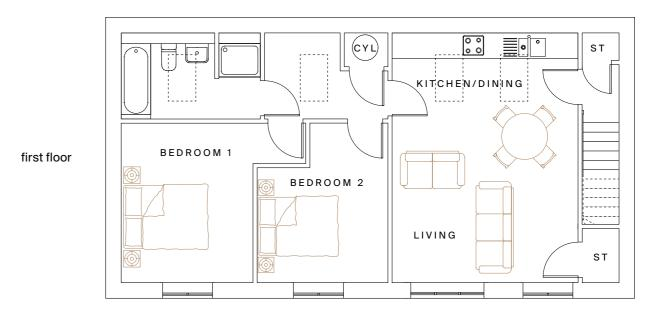
Total area: 864 sq ft

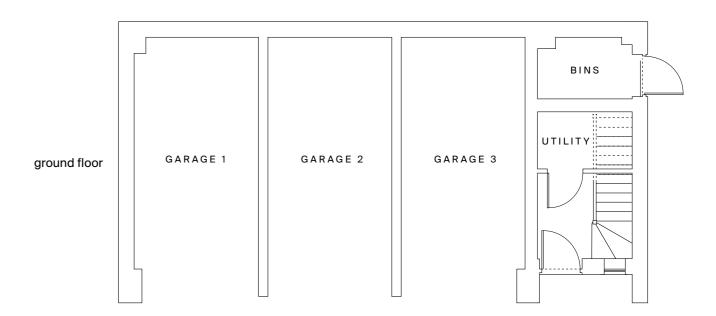
Please note, floorplans and dimensions are taken from architectural drawings and are for guidance only. Dimensions stated are within a tolerance of plus or minus 50mm. Overall dimensions are usually stated and there may be projections into these. Kitchen layouts are indicative only and may change. To confirm specific details on our homes please ask your Sales Advisor.

The Steadings



The Belmont 2 bedroom coach house





The Cann



Kitchen/dining 6.03m x 3.00m (19'9" x 9'10")

6.27m x 3.23m (20'7" x 10'7")

Total area: 1079 sq ft


4.87m x 3.97m (16'0" x 13'0")

Bedroom 1

Bedroom 2 5.17m x 2.74m (17'0" x 9'0")

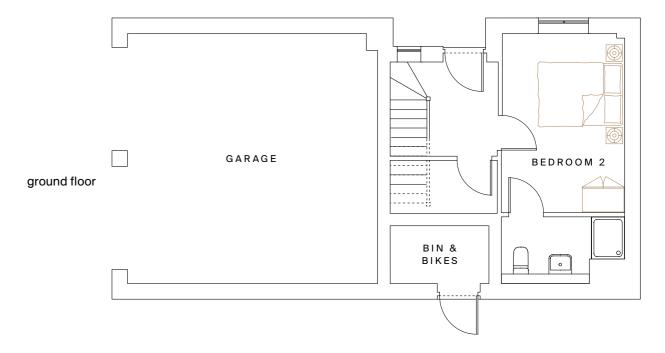
Please note, floorplans and dimensions are taken from architectural drawings and are for guidance only. Dimensions stated are within a tolerance of plus or minus 50mm. Overall dimensions are usually stated and there may be projections into these. Kitchen layouts are indicative only and may change. To confirm specific details on our homes please ask your Sales Advisor.

The Steadings



The Cann 2 bedroom coach house





The Collier



Kitchen/dining 4.23m x 3.20m (13'6" x 10'6")

Living 5.29m x 3.56m (17'4"x 11'8")

5.29m x 3.56m (17'4"x 11'

Total area: 762 sq ft

Please note, floorplans and dimensions are taken from architectural drawings and are for guidance only. Dimensions stated are within a tolerance of plus or minus 50mm. Overall dimensions are usually stated and there may be projections into these. Kitchen layouts are indicative only and may change. To confirm specific details on our homes please ask your Sales Advisor.

3.90m x 2.80m (12'6" x 9'2")

Bedroom 1

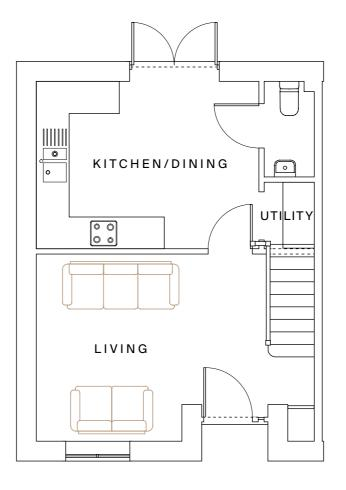
Bedroom 2

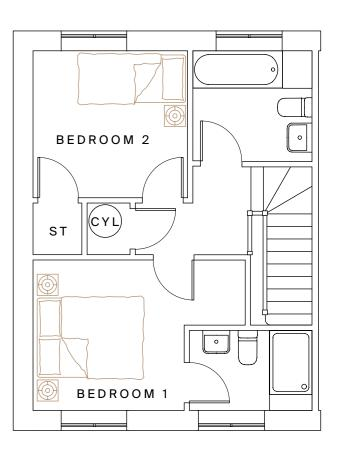
2.95m x 2.81m (9'8" x 9'3")

The Steadings



The Collier 2 bedroom home





ground floor first floor

The Crofton



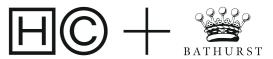
Kitchen/dining 5.13m x 3.11m (16'10" x 10'2") Bedroom 1 5.13m x 3.35m (16'10" x 11'9") Bedroom 2 5.13m x 2.86m (16'10" x 9'6")

Living 5.13m x 3.10m (16'10" x 10'2")

Total area: 899 sq ft

Please note, floorplans and dimensions are taken from architectural drawings and are for guidance only. Dimensions stated are within a tolerance of plus or minus 50mm. Overall dimensions are usually stated and there may be projections into these. Kitchen layouts are indicative only and may change. To confirm specific details on our homes please ask your Sales Advisor.

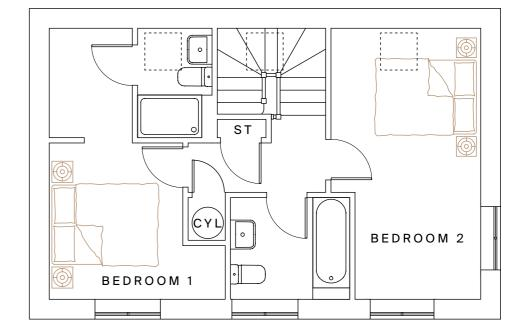
The Steadings

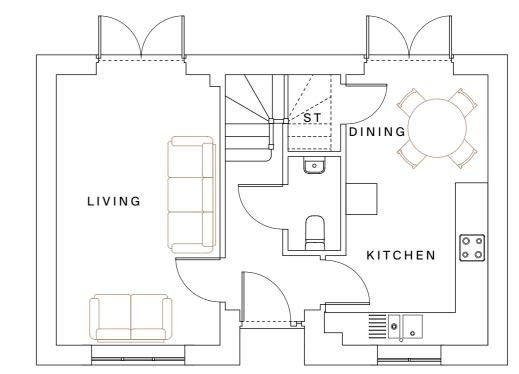


The Crofton 2 bedroom home

first floor

ground floor





The Dalston



Kitchen/dining 5.81m x 3.44m (19'1" x 11'3")

Living 5.81m x 3.78m (19'1" x 12'5")

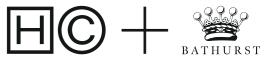
Bedroom 1 4.82m x 3.20m (15'10"x 10'6")

Bedroom 2 3.55m x 3.41m (11'8" x 11'2") Bedroom 3 3.96m x 2.54m (13'0" x 8'4")

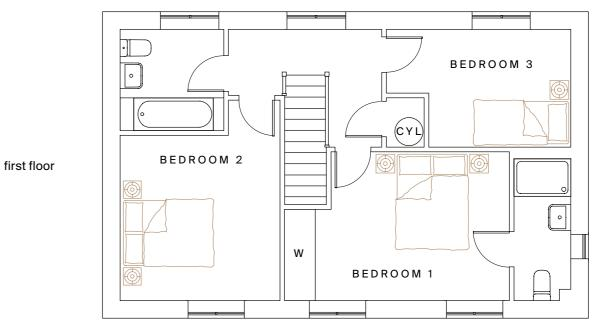
Total area: 1187 sq ft

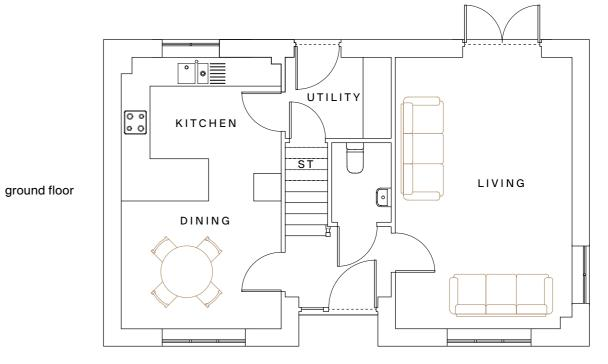
Please note, floorplans and dimensions are taken from architectural drawings and are for guidance only. Dimensions stated are within a tolerance of plus or minus 50mm. Overall dimensions are usually stated and there may be projections into these. Kitchen layouts are indicative only and may change. To confirm specific details on our homes please ask your Sales Advisor.

The Steadings



The Dalston 3 bedroom home





The Emerson



Kitchen/dining 5.40m x 3.54m (17'9"x 11'7")

Living 5.40m x 3.78m (17'9" x 12'5")

Bedroom 1 3.89m x 3.35m (12'9" x 11'0") Bedroom 2

3.14m x 2.75m (10'4" x 9'0")

Bedroom 3 2.75m x 2.19m (9'0" x 7'2")

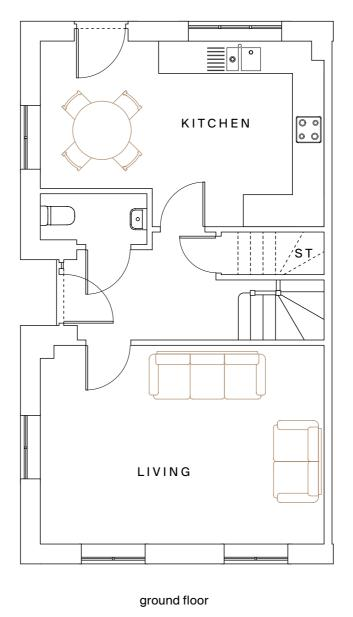
Total area: 1092 sq ft

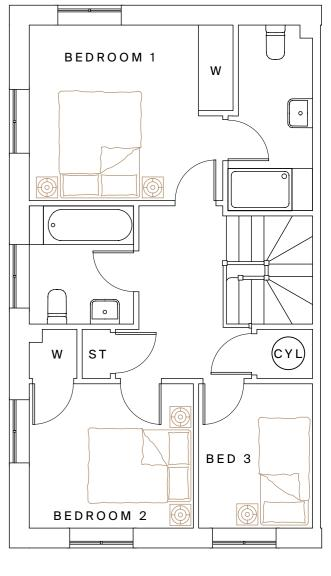
Please note, floorplans and dimensions are taken from architectural drawings and are for guidance only. Dimensions stated are within a tolerance of plus or minus 50mm. Overall dimensions are usually stated and there may be projections into these. Kitchen layouts are indicative only and may change. To confirm specific details on our homes please ask your Sales Advisor.

The Steadings



The Emerson 3 bedroom home





first floor

The Erith



Kitchen/dining 4.79m x 4.43m (15'9" x 14'6")

4.65m x 3.22m (15'3" x 10'7")

Bedroom 1 4.21m x 3.39m (13'8" x 11'1") Bedroom 2

3.35m x 3.10m (11'0" x 10'2")

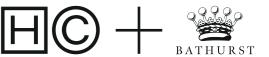
Total area: 1127 sq ft

Please note, floorplans and dimensions are taken from architectural drawings and are for guidance only. Dimensions stated are within a tolerance of plus or minus 50mm. Overall dimensions are usually stated and there may be projections into these. Kitchen layouts are indicative only and may change. To confirm specific details on our homes please ask your Sales Advisor.

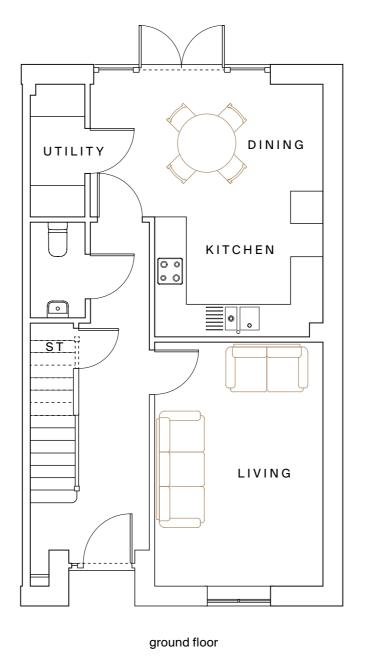
Bedroom 3

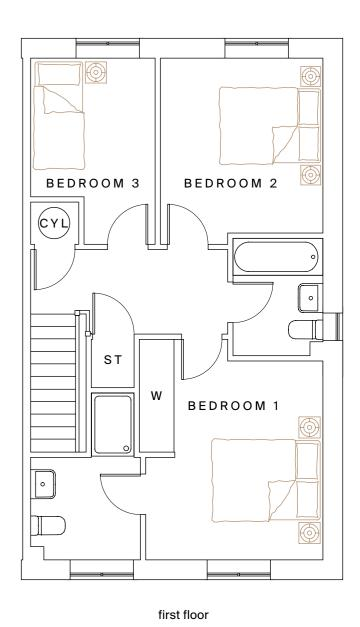
3.56m x 2.40m (11'8" x 7'10")

The Steadings



The Erith 3 bedroom home





The Farrington



Kitchen/dining 5.36m x 4.12m (17'7" x 13'6")

Living 5.86m x 3.43m (19'3" x 11'3")

Bedroom 1 5.31m x 4.58m (17'5" x 15'0") Bedroom 2


3.08m x 2.91m (10'1" x 6'6")

Bedroom 3 3.08m x 2.30m (10'1" x 7'7")

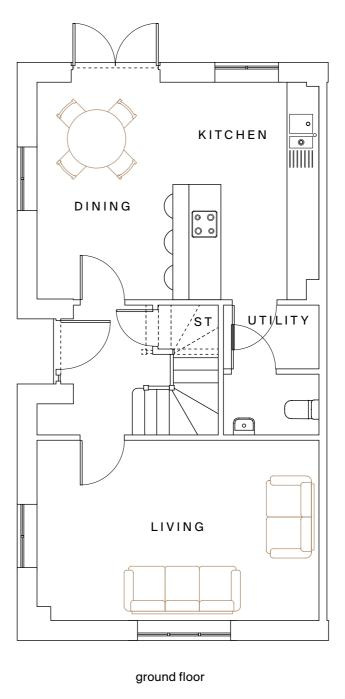
Total area: 1163 sq ft

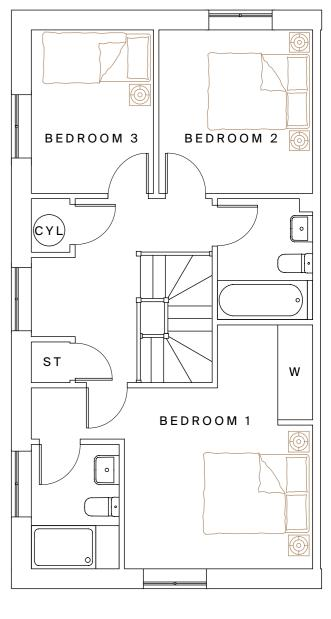
Please note, floorplans and dimensions are taken from architectural drawings and are for guidance only. Dimensions stated are within a tolerance of plus or minus 50mm. Overall dimensions are usually stated and there may be projections into these. Kitchen layouts are indicative only and may change. To confirm specific details on our homes please ask your Sales Advisor.

The Steadings



The Farringdon 3 bedroom home





first floor

The Fortis



Kitchen/dining 7.91m x 3.21m (25'11" x 10'6")

4.88m x 4.18m (16' x 13'8")

Total area: 1367 sq ft

Bedroom 1 4.99m x 3.25m (16'4" x 10'8")

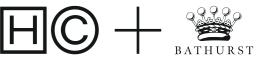
Bedroom 2 4.01m x 3.07m (13'2" x 10'1")

Bedroom 3

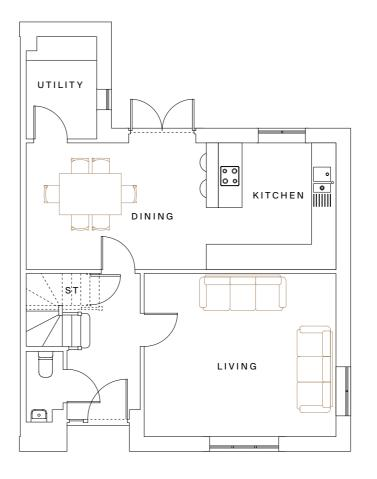
4.36m x 2.84m (14'4" x 9'4")

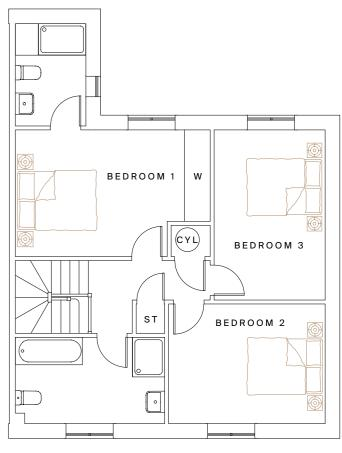
Please note, floorplans and dimensions are taken from architectural drawings and are for guidance only. Dimensions stated are within a tolerance of plus or minus 50mm. Overall dimensions are usually stated and there may be projections into these. Kitchen layouts are indicative only and may change. To confirm specific details on our homes please ask your Sales Advisor.

The Steadings



The Fortis 3 bedroom home





first floor ground floor

The Grove



Kitchen/dining 7.05m x 2.51m (23'2" x 8'3")

Living 4.43m x 4.12m (14'6" x 13'6") Bedroom 1 4.24m x 2.82m (13'11" x 9'3") Bedroom 2

3.99m x 2.56m (13'1" x 8'5")

Bedroom 3 3.00m x 2.56m (9'11" x 8'5")

Total area: 1055 sq ft

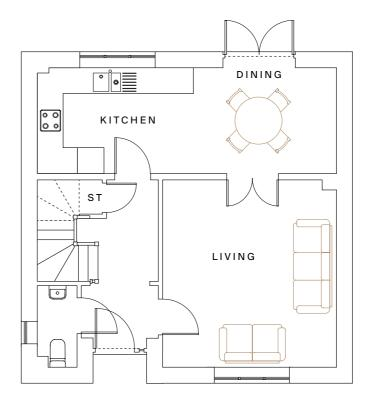
Please note, floorplans and dimensions are taken from architectural drawings and are for guidance only. Dimensions stated are within a tolerance of plus or minus 50mm.

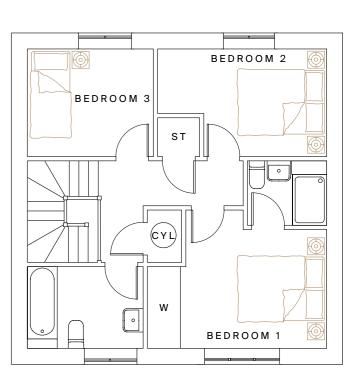
Overall dimensions are usually stated and there may be projections into these. Kitchen layouts are indicative only and may change. To confirm specific details on our homes please ask your Sales Advisor.

The Steadings



The Grove 3 bedroom home





ground floor first floor

The Gidea



Kitchen/dining 6.60m x 2.78m (21'8" x 9'1")

5.37m x 3.38m (17'4" x 11'1")

Study

3.38m x 1.92m (11'1" x 6'4")

Bedroom 1 4.47m x 3.42m (14'8" x 11'3")

Bedroom 4

3.09m x 2.95m (10'2" x 9'8")

Bedroom 2 3.74m x 3.59m (12'3" x 11'9")

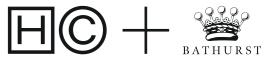
Bedroom 3

3.32m x 2.85m (10'11" x 9'4")

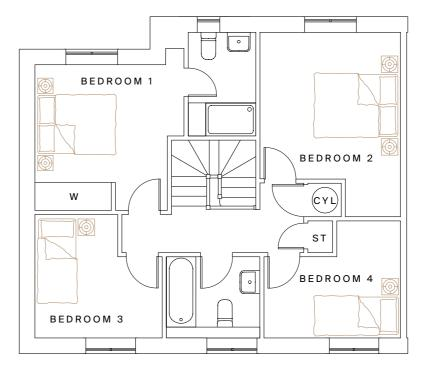
Total area: 1336 sq ft

Please note, floorplans and dimensions are taken from architectural drawings and are for guidance only. Dimensions stated are within a tolerance of plus or minus 50mm. Overall dimensions are usually stated and there may be projections into these. Kitchen layouts are indicative only and may change. To confirm specific details on our homes please ask your Sales Advisor.

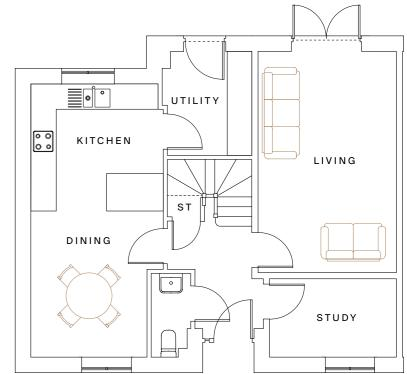
The Steadings



The Gidea 4 bedroom home



first floor



Garage allocation varies from plot to plot. Please ask your Sales Advisor for plot specific details.

ground floor

The Hale



Kitchen/sitting/dining 10.4m x 3.75m (34'1" x 12'4")

Living 4.78m x 4.01m (15'8" x 13'2")

Study

3.15m x 2.08m (10'4" x 6'10")

Bedroom 1 4.37m x 4.20m (14'4" x 13'9")

Bedroom 2

4.71m x 3.05m (15'5" x 10'0")

Bedroom 3

3.53m x 3.40m (11'7" x 11'2")

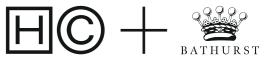
Total area: 1740 sq ft

Please note, floorplans and dimensions are taken from architectural drawings and are for guidance only. Dimensions stated are within a tolerance of plus or minus 50mm. Overall dimensions are usually stated and there may be projections into these. Kitchen layouts are indicative only and may change. To confirm specific details on our homes please ask your Sales Advisor.

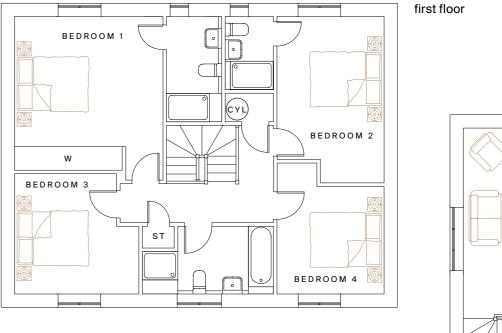
Bedroom 4

3.06m x 3.05m (10'0" x 10'0")

The Steadings



The Hale 4 bedroom home

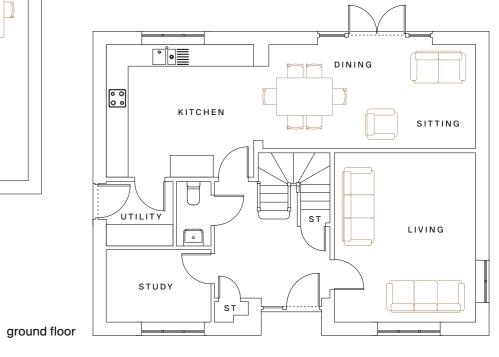




home office first floor



home office ground floor



The Hoxton



Kitchen/sitting 6.89m x 4.10m (22'7" x 13'5")

5.63m x 4.01m (18'6" x 13'2")

3.55m x 3.45m (11'8" x 11'4")

Study

4.12m x 2.82m (13'6" x 9'3")

Bedroom 1

4.92m x 3.53m (16'2" x 11'7")

Bedroom 2 4.92m x 3.40m (16'2" x 11'2") Bedroom 3

4.05m x 3.00m (13'4" x 9'11")

Bedroom 4

4.05m x 3.00m (13'4" x 9'11")

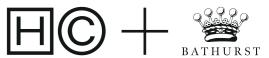
Bedroom 5

3.46m x 2.80m (11'4" x 9'2")

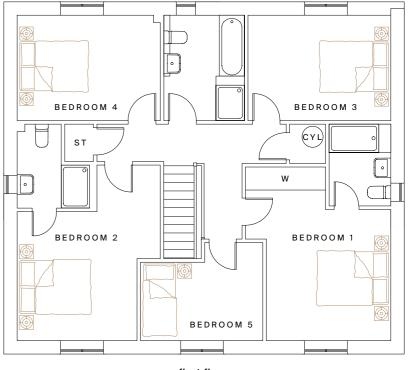
Total area: 2066 sq ft

Please note, floorplans and dimensions are taken from architectural drawings and are for guidance only. Dimensions stated are within a tolerance of plus or minus 50mm. Overall dimensions are usually stated and there may be projections into these. Kitchen layouts are indicative only and may change. To confirm specific details on our homes please ask your Sales Advisor.

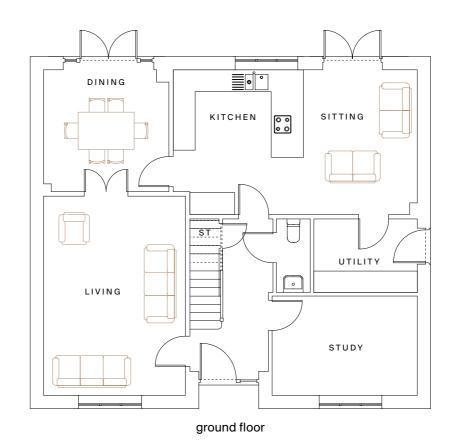
The Steadings



The Hoxton 5 bedroom home

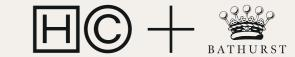


first floor



GARAGE GARAGE HOME OFFICE

home office / garage







Contact Us

To reserve your new home, talk to one of our Sales Advisors today. Call or email us using the contact details below to start your new home journey with HarperCrewe

01926 911 238 sales@harpercrewe.com