


EC ONE











LIGHT CAN BE SOLID, IT CAN SCATTER, HANG LIKE A CURTAIN OR BEAM INTO A SPACE.



LIGHT the WAY

A new *collection* of studio, one, two and three bed $\operatorname{City}\nolimits$ Road residences. A home for London's leading lights.

An 'ark' is a place of refuge; of safety and sanctuary. Reimagining this through a modern lens, The Arc fuses Art Moderne architecture with a bristling inner energy - the luminescent tunnel formed by the lobby's great, curving light arcs spiriting residents to a new way of living.



8	VISION
12	THE BUILDING
22	THE RESIDENCES
36	AMENITIES
52	AREA
70	FLOORPLANS
80	SPECIFICATION
82	TEAM & CONTACT

THE ARC

A new BEACON


Architecture with unmistakable character, yet governed *within* by a curation of light, space and energy. A shining *example* of modern Old Street living and a new beacon for City Road.





10

11



The BUILDING


A 22-storey tower *rising* from a red brick podium building echoing the industrial spirit of its unique location, and *home* to 100 brand new City Road residences.

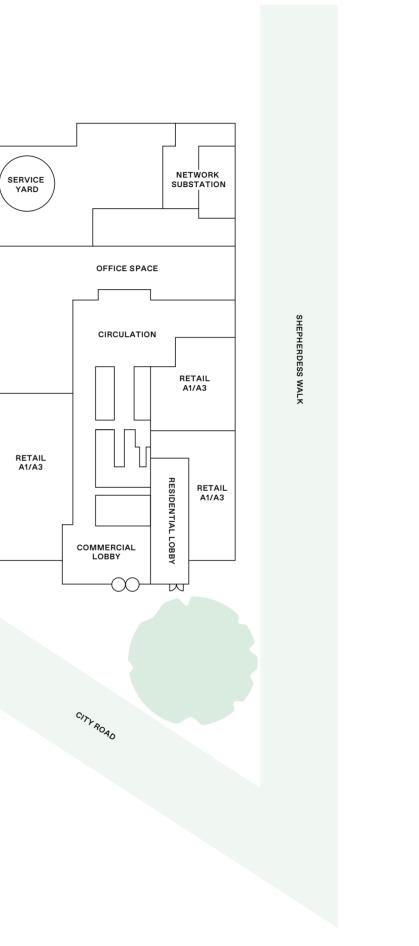
An expansive roof terrace and lounge dominate the 7th floor, while the lobby sits beside select retailers and an independent restaurant on the ground floor. Beneath lie the lifestyle gym and 332 secure cycle spaces.

THE BUILDING

Inspired by the skyscrapers of New York's historic skyline, The Arc's unmistakable, tiered form cuts a statuesque figure against the surrounding cityscape. The top 15 floors – home to the residences – enjoy far-reaching views across the capital. To the north, Hoxton gives way to Islington's canalside neighbourhoods, eastwards, the soft glow of Shoreditch's rooftop bars light up the night, looking south presents you with the City's iconic skyline, while west-facing residences enjoy enviable sunset views of the rest of London.

Just below, on the 7th floor, a vast outdoor terrace includes manicured landscaping, a variety of seating and an open-air events space for up to 50 people. It's an enormous outdoor space for residents to use how they wish.





THE GROUND FLOOR

The main entrance is bookended by two select retailers along Shepherdess Walk and an independent restaurant facing west onto Wellesley Terrace. Just outside, the tree dominating the public realm at the front of the building has been preserved, with seating added beneath for people to enjoy as a natural counterweight to the fast pace of the area.

WELLESLEY

TERF

ACE



Constantly striving to achieve greener and more sustainable ways of delivering their projects, Ghelamco have become pioneers in the creation of energy neutral concepts, meeting the highest ecological standards across their entire portfolio. Most recently, their Wronia 31 Warsaw building was formally recognised as the greenest building of Central and Eastern Europe (CEE) at the BREEAM Awards 2019. The Arc continues this tradition by targeting a BREEAM excellent rating, WELL certified gold and DGNB certification.

INC

LOW CARBON, RESPONSIBLE DESIGN

Cutting-edge technology means surplus energy from each apartment's underfloor heating and cooling system is freed up for use by another apartment. The result is an extremely efficient flow of energy ensuring nothing is wasted that doesn't need to be.

A fully electric building, The Arc's carbon emissions are 30% lower than its multi fuel-operated cousins. Combined with a low energy, heating and cooling flooring system, cutting-edge electric heat pumps and the highest possible grade insulation and glazing, it makes your carbon footprint one less thing to worry about.

LEADERS in SUSTAINABILITY

Market leaders in sustainable development, every one of Ghelamco's projects has been awarded *either* Outstanding or Excellent BREEAM certification.



BREEAM EXCELLENT CERTIFICATION

The world's leading sustainability assessment method for buildings which includes energy use, health & wellbeing, materials used and overall management.



A WELL certification officially recognises buildings that positively impact the health, engagement and productivity of all who live and work there.

WELL GOLD CERTIFICATION



DGNB CERTIFICATION

A globally recognised assessment which measures the sustainability of a building across its lifecycle.



Energy efficient design maximising heat loss and gain.



Combined Heat and Power system for efficient heating and cooling.

THE BUILDING






Water recycling for irrigation.




Underfloor heating and cooling.





Above THE LUMINESCENT, CURVING LIGHT ARCS OF THE LOBBY DRAW YOU INTO THE HEART OF THE ARC. Left THE LANDSCAPED TERRACE ON THE 7^{TH} FLOOR WITH THE TIERED TOWER ABOVE CONTAINING THE ARC'S RESIDENCES.






A HEIGHTENED EXPERIENCE of HOME

Living *spaces* that truly immerse you, with beautiful interior design courtesy of the award-winning Bowler James Brindley.

> While a classic, Art Moderne-inspired industrial charm rules the outside, inside, Bowler James Brindley have curated The Arc's interiors to make the experience of coming home one that gradually softens, drawing you into a place of sanctuary and reprieve.

Living spaces are composed of cool stones, soft woods and beautifully finished fixtures and fittings, conjuring the subtle interplay of light and materiality that brings each space to life and makes you feel a deeper resonance with where you live; where you call home.






OUTSIDE SPACE to RELAX and UNWIND

Private winter gardens, terraces and balconies minimise the separation between indoors and out - with the opportunity to spill out and entertain or escape and reconnect.


Discover a building governed by a curation of space and energy. A spectrum of light and colour guiding those who live here along new paths of discovery and heightening their senses.

Wide, floor-to-ceiling windows and open-aspect views from the balconies and winter gardens minimise the separation of indoors and out, making you feel a close connection with what's outside.





LARGE WINDOWS LET IN NATURAL LIGHT AND ADD THE FINAL TOUCHES, HIGHLIGHTING EDGES AND CASTING SHADOWS THAT SET OFF THE TEXTURES AND TONES OF THE INTERIORS.










THE POWER OF LIGHT AND SPACE HARNESSED TO COMPOSE ELEGANT LIVING SPACES, WITH CAREFULLY CHOSEN MATERIALS AND FINISHES THAT HEIGHTEN THE EXPERIENCE OF HOME.



LUXURIOUS BATHROOMS HONED BY A HARMONY OF MINIMALISM AND INTRICATE DETAILING. MARBLED WALLS SMOOTH TO THE TOUCH; SOFT FLOOR TILES WITH UNDER-FLOOR-HEATING WARM UNDERFOOT.




HOME is MORE than WHERE YOU LIVE

Amenities include a 7th floor terrace with seating, social spaces and *panoramic* views. Make the City and Shoreditch the backdrop to your evening.

37

Your lifestyle lives beyond your private apartment. Experience the amenities of the 7th and ground floors including a landscaped roof terrace, lounge, screening room, yoga studio, treatment room, lifestyle gym and independent ground floor restaurant. Safe, spacious and sociable spaces both indoors and out in the open air.





AN EXPANSIVE, INVITING OPEN-AIR TERRACE WITH $7^{\rm TH}$ FLOOR VIEWS OF THE CITY AND SHOREDITCH FOR CELEBRATION, INSPIRATION OR RELAXATION WITH UP TO 50 PEOPLE.

AMENITIES

24-HOUR CONCIERGE

The concierge isn't just a warm welcome for anyone arriving at The Arc. They're there to answer all enquiries, sign for parcels and guarantee you feel safe and secure at all times.


They also handle many other responsibilities that maintain the efficient running of the building. Available 24/7, they're charged with providing the highest possible quality of service and to make you and your guests feel at home the moment you arrive.

TRUSTED ESTATES MANAGER

Navana Property Group are instrumental in establishing The Arc as a home and new destination for City Road. Proactively enhancing your lifestyle and making the experience of living here as smooth as possible, they combine a highly visible on-site presence with a bespoke app portal which provides community-focused content such as 'what's on', event guides, local directories and a facility booking service.

They will also perform a full induction to your apartment and The Arc's communal areas when you move in, as well as ongoing building management and maintenance support.





41

SOCIALISE, WORK, RELAX AND PLAY

The lounge area is the primary social and work hub at The Arc. A variety of comfortable seating at its centre is encircled by an intricately designed statement light installation partitioning the wider room into two clear areas. Outlying this, an arrangement of desks let you work from home, while further comfortable seating and a pool table help you wind down at the end of the day.




ENTERTAIN OR UNWIND

Next door, the 13 seat screening room is an Next door, the 13 seat screening room is an intimate space beautifully designed and furnished by Bowler James Brindley to evoke a sense of sumptuous luxury and effortless sophistication. Whether airing an old favourite, getting together to watch a major sporting event, or even hosting presentations and talks, it's a space for residents to use how they wish to use how they wish.









RECONNECT, STRENGTHEN, REBALANCE AND ENERGISE

The yoga studio accommodates up to 13 people plus an instructor, should you choose to arrange a class. The full-height glass windows open out onto the terrace – imagine your daily routine accompanied by the most inspiring views in the open air – and there are also gym rings and rope climbing apparatus for a range of other exercises.

There's also a private treatment room for massages and any other beauty treatments, when you're in need of a little restoration and rejuvenation.

LOOSEN UP, TEE OFF AND LET OFF STEAM

The Arc's very own, state-of-the-art golf simulation room lets you work on your clubhead speed and refine your follow through without having to trek out to the countryside. Play virtual versions of world-famous courses and take advantage of tutorials designed by the professionals to improve your game.






BROWSE, SAMPLE AND WORK UP A SWEAT

Both the lobby and restaurant are bookended by select retailers, handpicked to add to an already rich community of brands. Whatever your style tribe, the latest must-have is never too far away.

Beneath lies the fully equipped lifestyle gym – a fitness suite for residents to use.



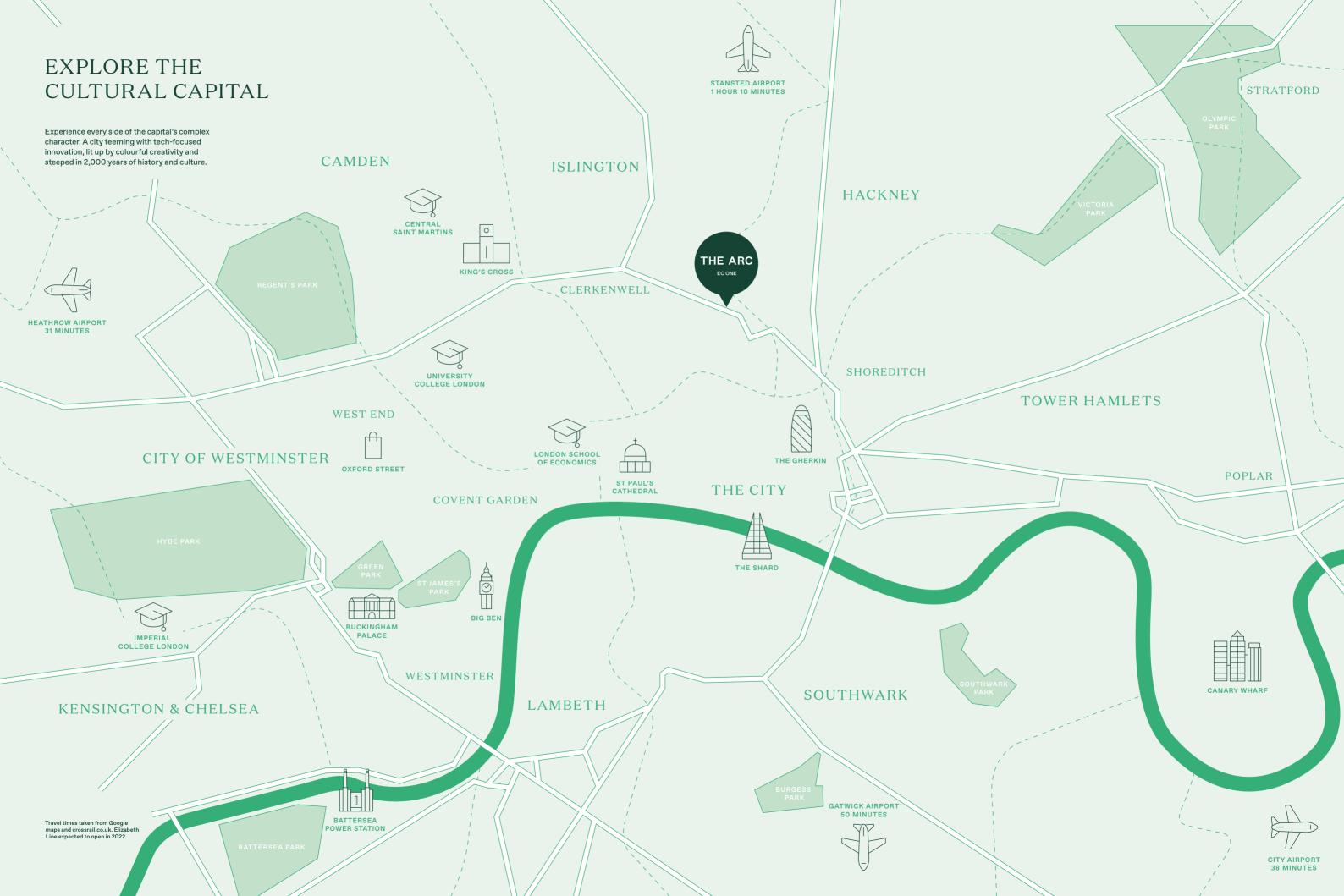


SHOREDITCH OLD st The CITY CLERKENWELL ISLINGTON

A neighbourhood at the *crossroads* of five dynamic *districts*. Discover a place where many different worlds intersect.

Living at The Arc means experiencing every side of the capital's complex character. A location teeming with Old Street's tech-focused innovation, lit up by Shoreditch's colourful creativity, and just a short walk from both Clerkenwell's charming, village-like atmosphere and the ancient boundaries of the Square Mile. The scuttling to and fro of hungry punters following their noses down Whitecross Street food market. The snap and crackle of celebration and frivolity in the activity bars, eateries and local haunts scattered up and down Curtain Road and Shoreditch High Street. The more sober sophistication of the City's fine dining experiences and reinvigorating health spas, members' clubs and cycle bars. Find your new scene wherever you choose to look.





THESE STREETS ARE MADE FOR WALKING

Living at The Arc gives you access to all you need to enrich your lifestyle and become part of an exciting community at the crossroads of five dynamic districts. From Clerkenwell's interior design boutiques to Shoreditch's creative concept bars and members' clubs, there's precious little this neighbourhood can't cater for. Just follow your feet.

EATING

01 Gloria 02 Leroy 03 Padella 04 BRAT 05 St John 06 Bar Douro (City) 07 Modern Pantry 08 Luca 09 The Breakfast Club (Angel) 10 Nobu 11 Passo 12 Lyle's 13 Sushi Samba

DRINKING

- 14 The Gibson
- 15 Nightjar 16 Serata Hall
- 17 Tonight Josephine
- 18 Bourne & Hollingsworth
- 19 Humble Grape (Islington)
- 20 The Eagle

COFFEE

- 21 Grind
- 22 Ozone
- 23 Look Mum, No Hands 24 The Narrowboat
- 25 Origin Coffee

OUTSIDE SPACES

26 The Canals 27 The Barbican Estate 28 Shoreditch Park 29 Bunhill Fields 30 St John's Square 31 Spa Fields

SHOPPING

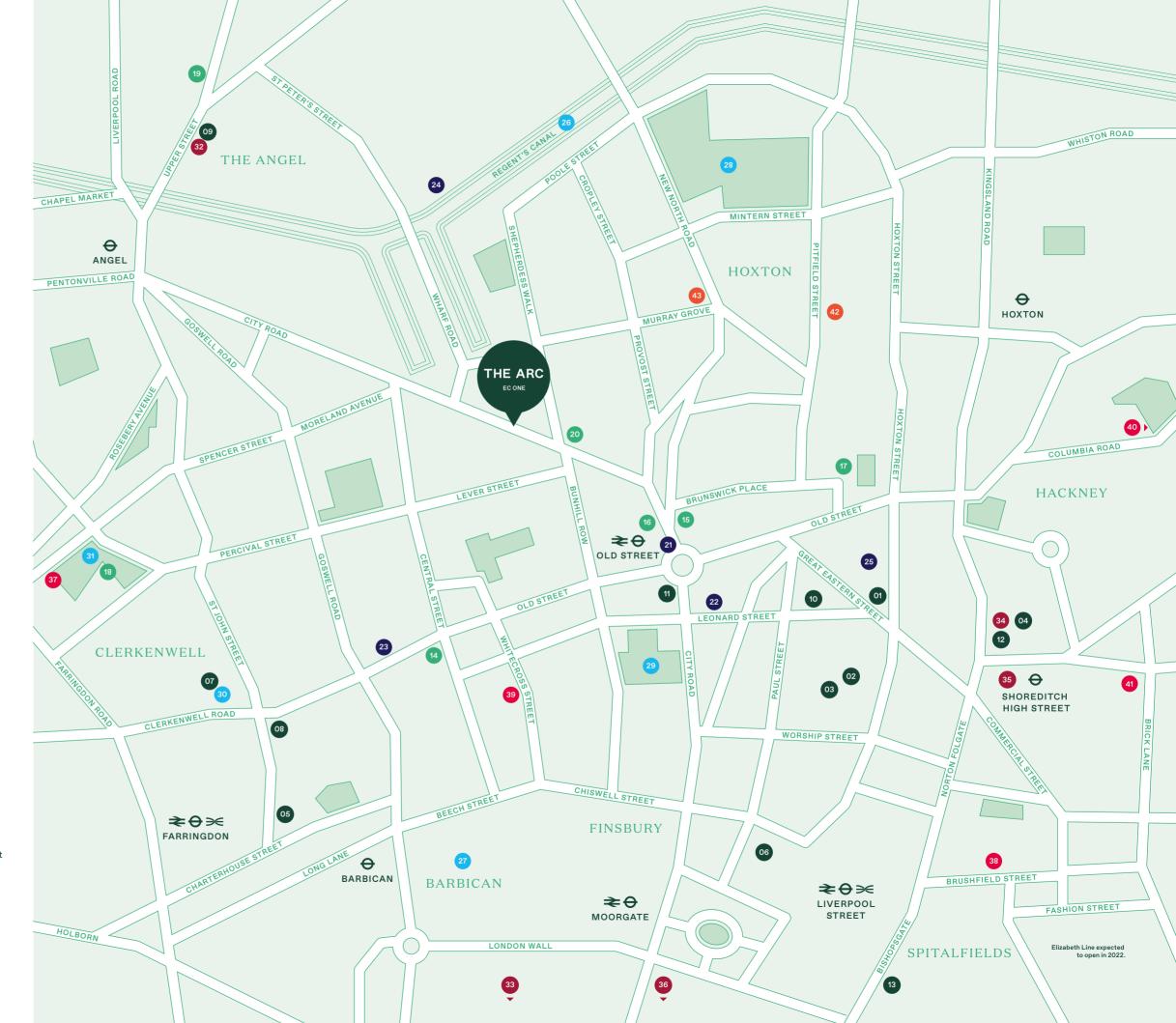
32 Camden Passage 33 One New Change 34 Redchurch Street/ Shoreditch High Street 35 Boxpark 36 The Royal Exchange

MARKETS

37 Exmouth Market 38 Spitalfields Market 39 Whitecross Street Market 40 Columbia Road Flower Market 41 Brick Lane Market

CAR CLUBS

42 Classic Car Club 43 Enterprise Car Club



LONDON'S FINEST **INSTITUTIONS OF** LEARNING

London is an intellectual powerhouse when it comes to higher education, with over 45 universities to its name – four of which are ranked in the top 50 in the world*. The Arc puts you within a 40 minute walk or tube of its most illustrious institutions, ideally placed to make the most of studying in this most learned of cities.

*According to QTS World University Rankings 2021.

TRAVEL TIMES (DOOR-TO-DOOR)

Central Saint Martins 36 minute walk/19 minute tube Old Street (Northern Line - Hammersmith & City, Metropolitan or Circle Line)

University College London 40 minute walk/26 minute tube Old Street (Northern Line)

London School of Economics 38 minute walk/30 minute tube Old Street (Northern Line)

Imperial College London 41 minute tube Old Street (Northern Line – Piccadilly Line)



University College London

Central Saint Martins



Imperial College London



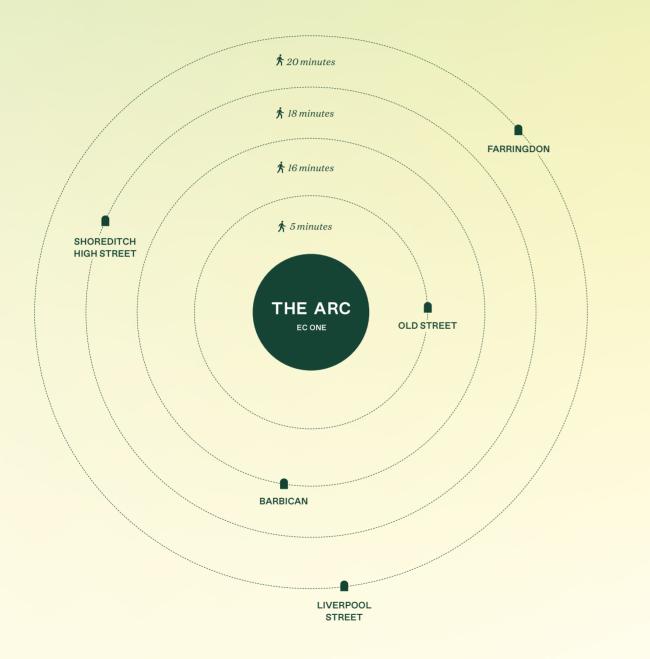
Tube and walking times are calculated from door-to-door and taken from citymapper. com and Google maps. All tube times calculated from Old Street Station.

London School of Economics



THE ARC

ALWAYS TRAVEL LIGHT



AREA

From Old Street Station (a quick 5 minute wander) you can also reach further afield – Bank's buttery stone buildings and Bond Street's luxury brand flagships just 3 minutes and 16 minutes away respectively. When travelling further still, both Heathrow (31 minutes) and Gatwick (50 minutes) are only a short ride away.



TRAVEL TIMES **Old Street Station**

Northern Line 5 minute walk

The Bower 5 minute walk

Shoreditch Grind 6 minute walk

Serata Hall 6 minute walk

The Canals 9 minute walk CLERKENWELL

Farringdon Station Circle/Hammersmith & City/ Metropolitan Lines 20 minute walk/11 minute tube

Barbican Station Circle/Hammersmith & City/ Metropolitan Lines 16 minute walk/9 minute tube

The Barbican Estate 16 minute walk/9 minute tube Old Street – Moorgate

St John's Square 16 minute walk

Exmouth Market 18 minute walk

Tube and walking times taken from citymapper.com, crossrail.co.uk and Google maps. Elizabeth Line expected to open in 2022. All tube times calculated from Old Street Station

THE CITY

Bank Station Northern/Central/Waterloo & City/ **Circle/District Lines** 23 minute walk/3 minute tube

St Paul's Cathedral 26 minute walk/14 minute tube Old Street - Bank - St Paul's

Broadgate Circle 18 minute walk/11 minute tube Old Street – Moorgate

The Royal Exchange 24 minute walk/10 minute tube Old Street – Bank

The Ned 24 minute walk/10 minute tube Old Street – Bank

SHOREDITCH

Liverpool Street Station Circle/Central/Hammersmith & City/ Metropolitan Lines 19 minute walk/9 minute tube

Shoreditch High Street Station Overground 18 minute walk

Boxpark Shoreditch 17 minute walk

Redchurch Street 18 minute walk

Spitalfields Market 21 minute walk

OLD st

01

0

01 Serata Hall 6 minute walk 02 Old Street Station 5 minute walk

03 STIK Mural 11 minute walk

London's undisputed tech hub vibrating with the fission of new ideas and creative energy. A place of hidden street food markets elbow-to-elbow with beautiful old warehouse buildings now the scene of burgeoning tech talent and entrepreneurial zeal.

04 Shoreditch Grind 6 minute walk 05 Marks and Spencer


6 minute walk

03



02







CLERKENWELL

ldling westward sees bustling thoroughfares give way to quieter, more understated streets – the domain of this quaint quarter's interior design gurus, great artistic minds and beguiling, village-like character.



01





01 Luca 16 minute walk 02 Vitra 13 minute walk 03 Spa Fields 16 minute walk 04 The Barbican Estate 16 minute walk

> 05 Exmouth Market 18 minute walk

AREA









SHOREDITCH

This is London's playground, where it entertains, shops for boutique fashion and blurs the lines of work and play. An unpasteurised place shunning the irksome weight of uniformity in order to adopt true individuality.







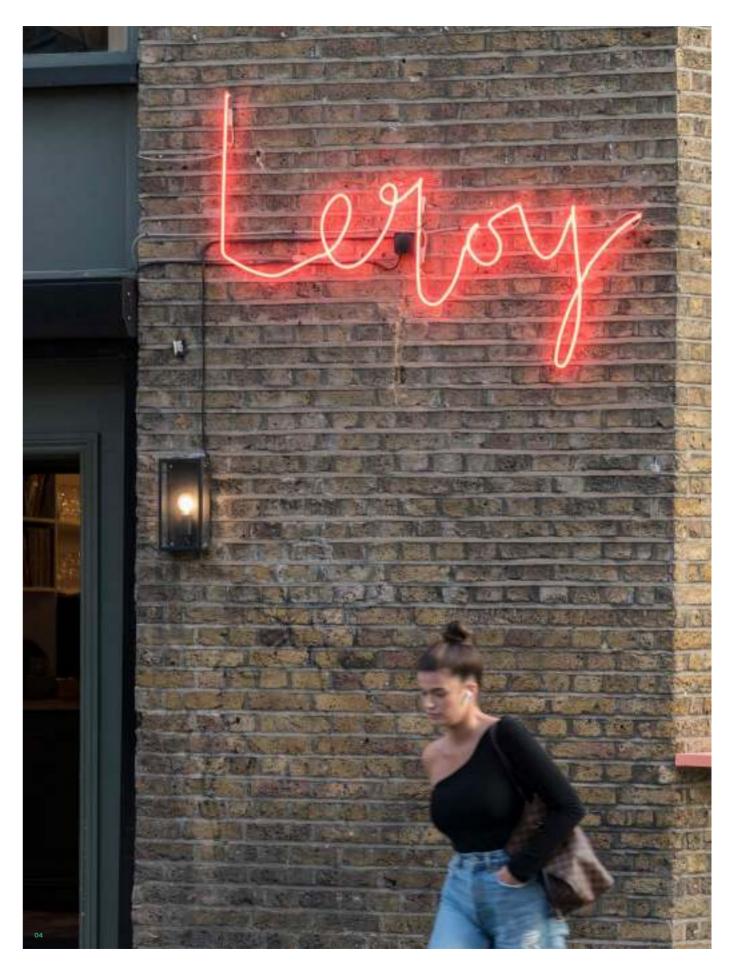




- 03 Oat Coffee 15 minute walk

01 Gloria

04 Leroy 13 minute walk



03







THE CITY

02

The dusty coat of pinstripes and sober City sophistication was shed long ago, wearing instead a new cultural fabric of reinvigorating health spas, protein shake-touting cycle bars and slick new members' clubs free from the staleness of their stuffier cousins.

ISLINGTON

At the other end of City Road, Islington's sleepy towpaths and chocolate box independents dotted all along Camden Passage feel incongruous to its Zone 1 location, gifting it an out-of-town charm unmatched anywhere else in the capital.



01 Leadenhall Market 29 minute walk 02 30 St Mary Axe (The Gherkin) 29 minute walk 03 The Royal Exchange

24 minute walk

04 Camden Passage 18 minute walk 05 The Canals 9 minute walk 06 City Road Basin 5 minute walk









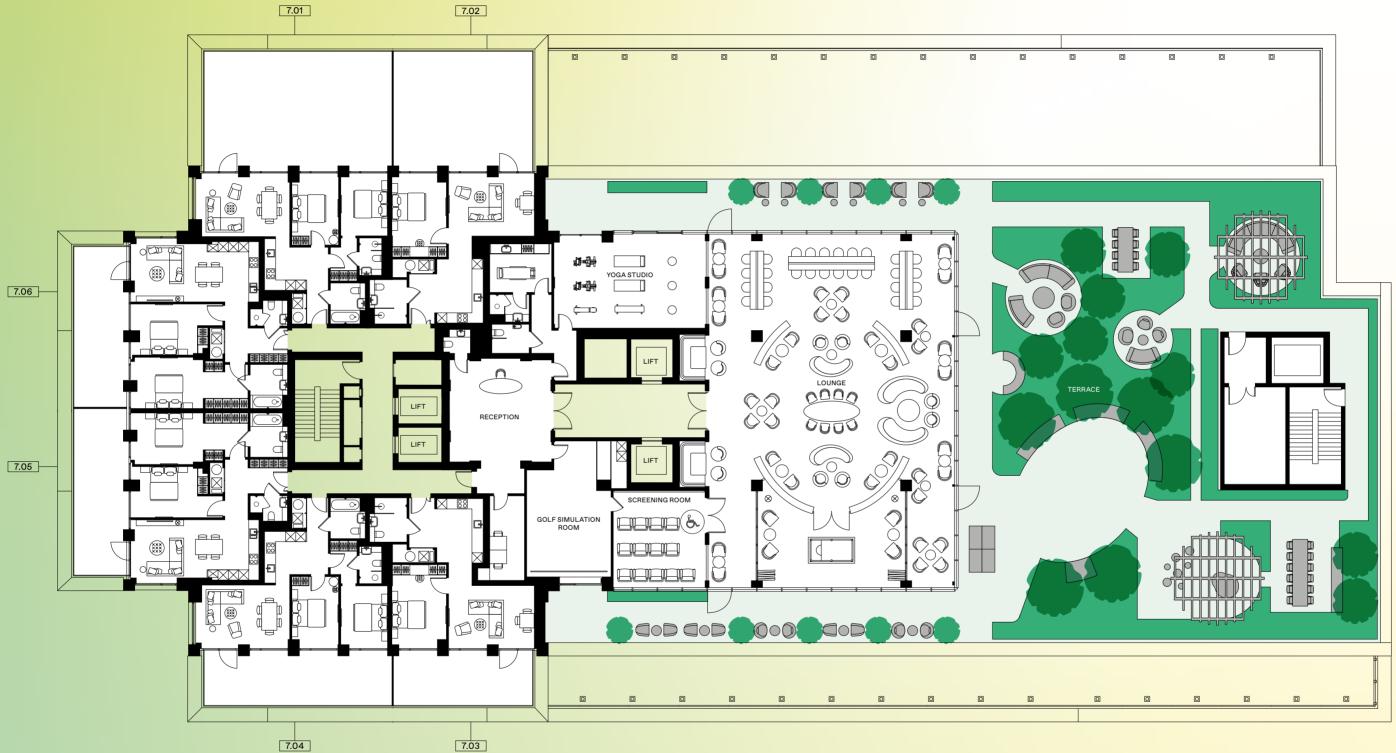


FLOORPLANS

Generous *living* spaces with high ceilings and large windows that pull light into every corner.

7[™] FLOOR

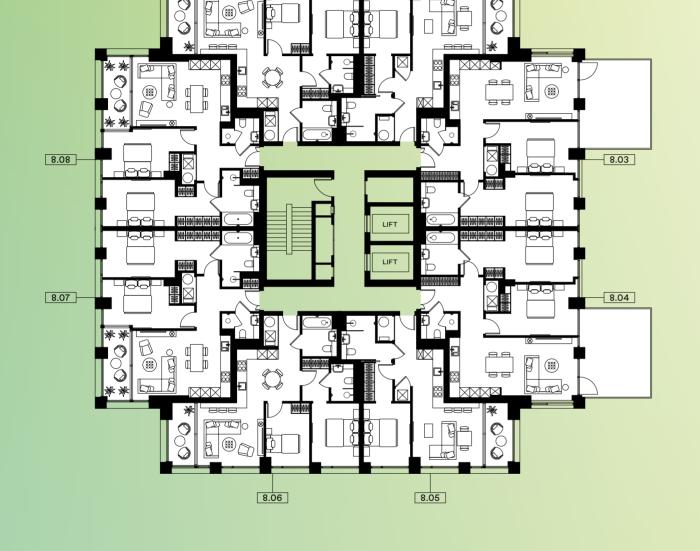
THE ARC

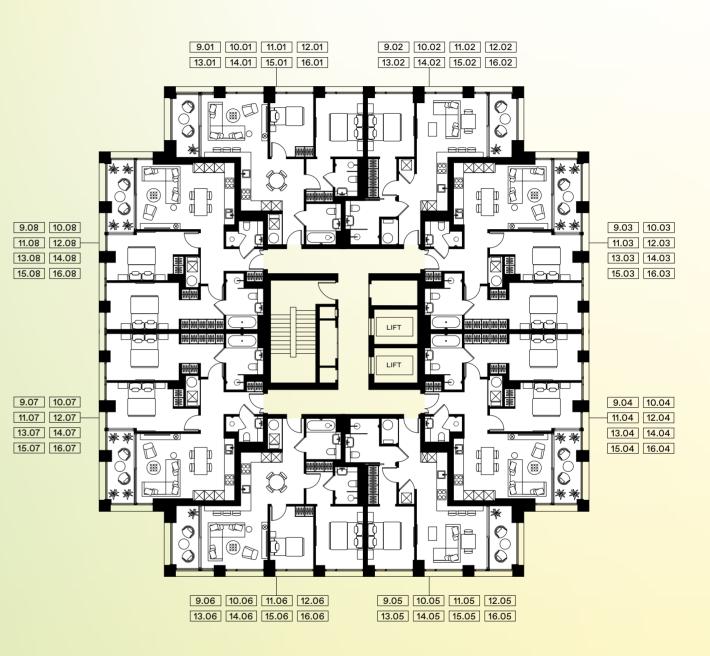


Apartment 7.01 Two bedroom	Apartment 7.02 One bedroom	Apartment 7.03 One bedroom
Two bedroom	One bedroom	One bedroom
Total internal area	Total internal area	Total internal area
72 sq m/771 sq ft	61 sq m/656 sq ft	61 sq m/656 sq ft
Apartment 7.04	Apartment 7.05	Apartment 7.06
Two bedroom	Two bedroom	Two bedroom
Total internal area	Total internal area	Total internal area
72 sg m/771 sg ft	85 sg m/915 sg ft	85 sq m/915 sq ft



Floorplans are not to scale and are indicative only. Location of windows, doors, bathroom fittings, kitchen units and appliances may differ. Dimensions given are approximate and should not be used to order carpets or furniture. Balcony and terrace locations may differ from those illustrated.





Apartment 8.01	
Two bedroom	
Total internal area 65 sq m/704 sq ft	

Apartment 8.05 One bedroom

Total internal area 50 sq m/543 sq ft

Apartment 8.02 Apartment 8.03 Two bedroom One bedroom Total internal area Total internal area 50 sq m/543 sq ft 85 sq m/915 sq ft Apartment 8.06 Apartment 8.07 Two bedroom Two bedroom

Total internal area

77 sq m/833 sq ft

Total internal area

65 sq m/704 sq ft

Apartment 8.04 Two bedroom Total internal area 85 sq m/915 sq ft

Apartment 8.08 Two bedroom Total internal area 77 sq m/833 sq ft

Floorplans are not to scale and are indicative only. Location of windows, doors bathroom fittings, kitchen Dathroom mittings, kitchen units and appliances may differ. Dimensions given are approximate and should not be used to order carpets or furniture. Balcony and terrace locations may differ from those illustrated.

 $() _{N}$

UNRISE

Apartment 9.01-16.01	Apartment 9.02-16.02	Apartment 9.03-16.03
Two bedroom	One bedroom	Two bedroom
Total internal area	Total internal area	Total internal area
65 sq m/704 sq ft	50 sq m/543 sq ft	77 sq m/833 sq ft
Apartment 9.05-16.05	Apartment 9.06–16.06	Apartment 9.07–16.07
One bedroom	Two bedroom	Two bedroom
Total internal area	Total internal area	Total internal area
50 sq m/543 sq ft	65 sq m/704 sq ft	77 sq m/833 sq ft

8TH FLOOR

8.02

8.01

Apartment 9.04-16.04 Two bedroom

Total internal area 77 sq m/833 sq ft


Apartment 9.08–16.08 Two bedroom

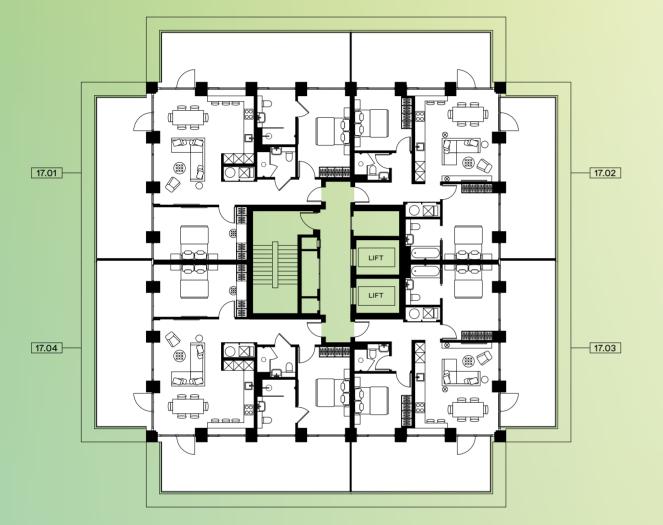
Total internal area 77 sq m/833 sq ft



Floorplans are not to scale and are indicative only. Location of windows, doors, bathroom fittings, kitchen Datinoom nittings, kitchen units and appliances may differ. Dimensions given are approximate and should not be used to order carpets or furniture. Balcony and terrace locations may differ from those illustrated.

Apartment 18.01, 19.01 One bedroom	Apartment 18.02, 19.02 Studio	Apartment 18.03, 19.03 One bedroom
Total internal area	Total internal area	Total internal area
58 sq m/625 sq ft	41 sq m/439 sq ft	58 sq m/625 sq ft
Apartment 18.04, 19.04	Apartment 18.05, 19.05	Apartment 18.06, 19.06
One bedroom	Studio	One bedroom
Total internal area	Total internal area	Total internal area
58 sq m/625 sq ft	41 sq m/439 sq ft	58 sq m/625 sq ft





Apartment 17.02 Apartment 17.01 Two bedroom Two bedroom Total internal area Total internal area 92 sq m/987 sq ft 74 sq m/795 sq ft Apartment 17.03 Apartment 17.04

Two bedroom

Two bedroom Total internal area 74 sq m/795 sq ft

Total internal area 92 sq m/987 sq ft

76

Floorplans are not to scale

(∋) N

SUNRISE

Floorplans are not to scale and are indicative only. Location of windows, doors, bathroom fittings, kitchen units and appliances may differ. Dimensions given are approximate and should not be used to order carpets or furniture. Balcony and terrace locations may differ from those illustrated.



17TH FLOOR

18.05 19.05

77



Floorplans are not to scale Floorplans are not to scale and are indicative only. Location of windows, doors, bathroom fittings, kitchen units and appliances may differ. Dimensions given are approximate and should not be used to order carpets or furniture. Balcony and terrace locations may differ from those illustrated.

Apartment 20.01 Two bedroom Total internal area 81 sq m/873 sq ft Apartment 20.03 Two bedroom

Total internal area 81 sq m/873 sq ft

Apartment 20.02 Two bedroom Total internal area 82 sq m/888 sq ft

Apartment 20.04 Two bedroom Total internal area

82 sq m/888 sq ft



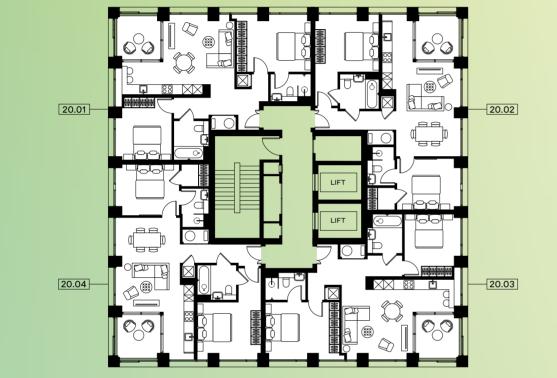
Floorplans are not to scale Floorplans are not to scale and are indicative only. Location of windows, doors, bathroom fittings, kitchen units and appliances may differ. Dimensions given are approximate and should not be used to order carpets or furniture. Balcony and terrace locations may differ from those illustrated.

Apartment 21.01

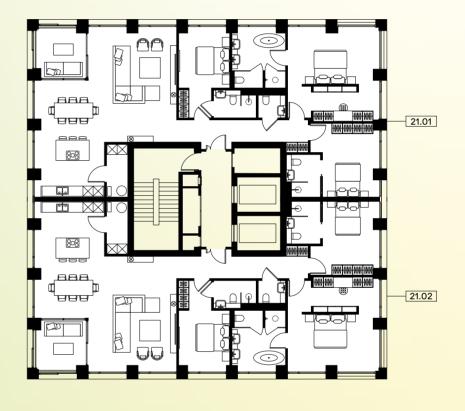
Three bedroom Total internal area 171 sq m/1,837 sq ft

Apartment 21.02 Three bedroom

Total internal area 171 sq m/1,837 sq ft



78



79

THE ARC



Floorplans are not to scale Floorplans are not to scale and are indicative only. Location of windows, doors, bathroom fittings, kitchen units and appliances may differ. Dimensions given are approximate and should not be used to order carpets or furniture. Balcony and terrace locations may differ from those illustrated.

BEDROOM

LIVING ROOM

Painted walls

LED ceiling lights

• Provisions for curtains

INTERIOR FINISHES

Hardwood oak timber flooring

• Provisions for pendant lighting

• Brushed metal sockets and TV points

• Timber skirting and architraves in satin finish

SPECIFICATION

The highest quality materials and furnishings composed by award-winning interior designers to create homes of effortless elegance.

80

KITCHEN

- Bespoke kitchen units, natural timber effect wall units and gloss lacquered finish to base units
- Low energy concealed LED under unit lighting Under-mounted stainless steel sink with mixer tap
- Composite stone worktop
- Marble effect large format splashback
- Fully integrated AEG appliances:
- Multi-function electric oven
- Microwave
- Extractor hood Induction hob
- Downdraft to three bed apartment island
- Fridge/freezer
- Dishwasher
- Washer/dryer
- Wine fridge

BATHROOM & EN-SUITE

- Marble effect porcelain and ceramic brick tiles to wall areas
- Concrete effect floor tiles
- · Walk-in shower with concrete effect tile flooring
- Chrome mixer tan
- Marble effect composite stone vanity counter top with white porcelain basin
- Storage cupboard with metallic finish below
- Vanity unit with mirror-face and metallic finish. complete with integrated shelving, demister pad and shaver socket
- Metal framed shower screens. Reeded glass to select apartments
- Chrome rain shower with chrome wall mounted hand shower
- Wall hung WC with concealed cistern
- White enamel under-mounted bath with marble effect composite stone surround
- Heated towel rail

· LED downlights to living rooms, kitchens,

- bathrooms and dressing areas • Provisions for feature pendant lighting to
- selected locations
- 5 amp lighting and 13 amp power circuits brushed metal sockets or similar high quality fixtures





DEDROOM		
Hardwood oak timber floors	 Hot and cold underfloor heating and cooling throughout all apartments 	
• Bespoke fitted wardrobes with shelf, hanging rail		
and concealed LED light	 Mechanical fresh air supply to living rooms 	
LED spot lights	and bedrooms	
 Provision for pendant lighting 		
 Provisions for curtains 	TV & DATA	
 Brushed metal sockets 		
 Timber skirting and architraves in satin finish 	 Sky Q connections to living room 	
3	 High speed internet connectivity 	

· Phone lines to master bedroom and living room

SAFETY & SECURITY

- All apartments fitted with sprinkler systems
- Highly secure 3 point door locking system in all apartments with key access
- 24-hour concierge
- CCTV throughout all communal areas

LIFTS

• Two high speed lifts x 1,000kg @3m/s

LEASE

- 999 years
- High guality engineered oak flooring throughout the living room, kitchen and bedrooms
- Full height timber entrance door
- Full height painted timber doors throughout
- Double glazing to all window aspects
- Contemporary brass ironmongery throughout
- 2.7m typical floor to ceiling height

LIGHTING & ELECTRICALS

- Signature bathroom wall lights over vanity units





HEATING & COOLING

GHELAMCO

A family business started by Paul Gheysens in 1985, Ghelamco is now a multi award-winning major European real estate business; and still 100% family owned. Over the past three decades they've helped transform neighbourhoods with pioneering work right across the continent. Unwavering in their mission to always look for ways to make projects greener, smarter and more comfortable. their vision is to create cities that unleash a positive human energy.

BOWLER JAMES BRINDLEY

Built on an ethos of collaboration, flexibility and belief in the power of their vision to imbue their spaces with deeper meaning. Bowler James Brindley have earned a deserved place in the pantheon of London's interior design elite. With a portfolio stretching right across the built environment, they've brought their innate eccentricity, quirkiness and sense of understated refinement to a wide range of projects.

ALLFORD HALL MONAGHAN MORRIS

An award-winning architectural practice founded on a firm belief in the ability of outstanding architecture to last through time. Committed to the design of buildings of economy, elegance and delight, their aim is to make a positive and lasting contribution to the built environment through architectural design while testing the boundaries of its application.

9 grant 2 associates

A pioneering international landscape architecture practice, Grant Associates have harnessed a desire to reconnect people with nature and protect biodiversity (as well as their 23 years of experience working in the built environment) to reimagine the public piazza at the front of The Arc, creating a new landscaped space for City Road.

Marketing Suite 204 City Road, London, EC1V 2PH

BUILT on **COLLABORATION**

From unrivalled interior design minds to globally revered architectural talent, Ghelamco have *partnered* with the best to achieve the highest standards of quality and craftsmanship.

82

THEARC-LONDON.COM

DISCLAIMER: The information in this brochure is intended as a guide only and does not constitute an offer or contract or form part of any specification or contract. The brochure has been prepared using preliminary plans and specifications before completion of the development. Computer generated images reflect the artists' interpretation of the project and all CGI, photos and plans are for illustrative purposes only. Design, specifications, layout, materials, finishes and any brands shown or stated are subject to change without notice and may vary in the completed development. Journey times, measurements and dimensions are compositioned and active to the project and any completed development. Journey times, measurements and dimensions are compositioned and active to the project measurements and the size of the provided to give the provided to give a state. approximate and actual net internal areas may be different once constructed. Any items ordered to size should use measurements taken from the completed property. No representation or warranty is given in this brochure and no agents have been authorised to make or give any representations or warranties (whether written or oral) in respect of the development. All sales and lettings are subject to contract.

