### **RESIDENTIAL RESEARCH**

# UK RESIDENTIAL MARKET UPDATE



# LOOKING TO THE FUTURE

House prices ticked up in February in both the wider UK market and in prime central London. Meanwhile, the Office for Budget Responsibility laid out its outlook for the market in the years to come.

# Key facts March 2017

**Average UK house prices rose by 0.4% in February,** taking the annual increase to 4.5%

Prime Central London prices rose by 0.1% in February, taking the annual change to -6.6%, amid recovering transaction levels

Prime Country home prices were broadly flat in 2016, but with areas of outperformance, for example, Winchester (5.8%) and Exeter (5.2%)

UK households' sentiment on house prices held steady in March



GRÁINNE GILMORE
Head of UK Residential Research

"The House Price Sentiment Index remained in positive territory in March, meaning households perceived the value of their home rose over the course of the month, and that they expect the value of their home to continue to rise in the next 12 months."

#### Follow Gráinne at @ggilmorekf

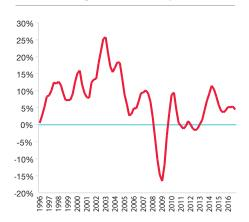
For the latest news, views and analysis on the world of prime property, visit our blog or follow <u>@KFIntelligence</u>

# Economic and housing market overview

This month's <u>Budget</u> made little mention of housing. This was perhaps less surprising given the recent <u>Government Housing White Paper</u>, which laid out the Government's ideas on how to address the pressing issue of boosting supply across the country. The likelihood is that the outcome of this White Paper, which is essentially a consultation document, will be shared at the Budget in the Autumn.

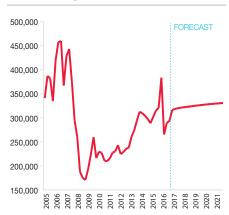
However, the recent Budget did highlight some of the assumptions the Office for Budget Responsibility (OBR) is making about the future direction of travel in the housing market, which in turn serve as the basis for policy decisions. The OBR

# Annual change in UK house prices



Source: Knight Frank Research/Nationwide

## **OBR** housing transaction forecasts



Source: Knight Frank Research/HMRC/OBR

expects that average UK price growth will slow to around 4% next year and will then remain at this level for the next three years.

At present, price growth is at around 4.5% in February according to the Nationwide. The ONS measure of house prices shows 6.4% growth in the year to January.

In terms of transactions, the OBR expects a gradual rise in the number of property sales in the coming years, but does not see the market returning to pre-crisis levels of activity by 2021.

Meanwhile, during the month, house price sentiment remained broadly steady, with both the current and future readings above 50. This means that households across the UK perceive that the value of their home rose during the month, and that they expect

# Change in curent and future HPSI



Source: Knight Frank Research / IHS Markit

#### **UK RESIDENTIAL MARKET UPDATE MARCH 2017**

its value to rise over the next 12 months. The higher the index reading, the stronger the rise. As the chart below shows, while the index is steady above 50, it remains on page one the readings seen before the vote to leave the EU in June last year.

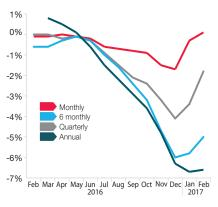
# Prime market update

Values in <u>prime central London</u> (PCL) fell by 6.6% over the year to February 2017, as the market continued to adjust to stamp duty increases.

This process appears to have led to a rise in transaction levels, as prices begin to align with buyer expectations. Knight Frank sales volumes in PCL, for example, were higher in the six months to February 2017 than over the equivalent period in each of the previous two years.

Furthermore, a marginal price rise of 0.1% was recorded in February, suggesting that the rate of annual price falls has begun to

# Prime growth in prime central London Feb 2017




Source: Knight Frank Research

slow. This reinforces our expectation that growth will be flat in 2017.

Amid increased levels of demand the Knight Frank 2017 Wealth Report confirmed that London remains a key global city.

In the prime country market, values remained broadly stable in 2016, falling by 0.4% on the year. But the picture is highly localised, with prime markets in cities including Winchester (5.8%) and Exeter (5.2%) outperforming.

# How much does \$1m buy?



Source: Knight Frank Research

#### Rental market

Average rents rose by 2.1% across the UK in the year to February 2017, according to the ONS. Regionally, the

South East (3.3%) saw the biggest rise in rents annually, followed by the East of England (2.8%).

In the prime market, for existing properties, rents in London declined by 5.1% over the year to February. A rise in stock levels, as higher purchase taxes dampen the sales market, has been weighing on rental growth. However transaction activity remains strong amid continuing demand for rental property.



# RESIDENTIAL RESEARCH

#### Gráinne Gilmore

Head of UK Residential Research +44 20 7861 5102 grainne.gilmore@knightfrank.com

## PRESS OFFICE

## Jamie Obertelli

+44 20 7861 1104 jamie.obertelli@knightfrank.com



#### Important Notice

© Knight Frank LLP 2017 - This report is published for general information only and not to be relied upon in any way. Although high standards have been used in the preparation of the information, analysis, views and projections presented in this report, no responsibility or liability whatsoever can be accepted by Knight Frank LLP for any loss or damage resultant from any use of, reliance on or reference to the contents of this document. As a general report, this material does not necessarily represent the view of Knight Frank LLP in relation to particular properties or projects. Reproduction of this report in whole or in part is not allowed without prior written approval of Knight Frank LLP to the form and content within which it appears. Knight Frank LLP is a limited liability partnership registered in England with registered number OC305934. Our registered office is 55 Baker Street, London, W1U 8AN, where you may look at a list of members' names.

## London price growth

Annual, 2016

