

Price growth in Elmbridge has more closely tracked London than the rest of the UK over the last decade, buoyed by its broad appeal to young families and professionals

Elmbridge is well-positioned to take advantage of buyers moving from London. As the River Thames winds from central London into the Home Counties, it is one of the first ports of call for those seeking change of pace, as well as more land and square feet for their money.

The local authority shares a long boundary with Greater London, with Richmond-upon-Thames to the north and the Kingston-upon-Thames to the east. Regular trains into central London take between 25 and 40 minutes.

Internal migration statistics underline its appeal to city-based workers. The latest available data shows that in 2015 Elmbridge was the fifth most popular local authority in England for people moving out of London.

This steady flow of demand from the capital means that the area's property market has been relatively resilient to recent political and economic headwinds, with price growth in Elmbridge more closely matching that in London than the wider UK market over the last decade, as figure 4 shows.

More recently higher stamp duty costs have put pressure on prices, something which is especially the case for properties valued above £2 million. Agents note that this has led to asking price adjustments in a number of cases.

That said, the market remains busy – especially where properties are competitively priced – with transactions rising slightly in 2016 compared with the previous year (figure 5).

The signs are that this growth has the potential to continue through 2017. Knight Frank figures show a year-on-year pick-up

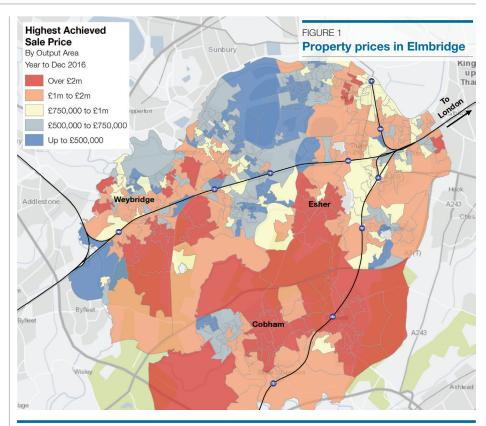
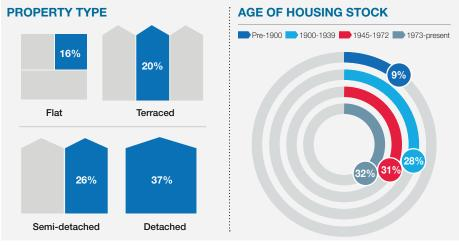


FIGURE 2 Elmbridge fact sheet: as a proportion of total housing stock



Source: Knight Frank Research

ELMBRIDGE MARKET INSIGHT 2017

in new buyer registrations and viewings between January and March.

Additionally, the recent fall in the value of sterling, following the UK's vote to leave the EU, has stimulated demand from overseas. Many such buyers are drawn to the quality of schooling in the area which includes the ACS international school in Cobham, amongst a high volume of other private schools.

Some 37% of properties in Elmbridge are detached, which underlines the area's appeal to families. Five and six-bedroom houses in the towns of Cobham, Esher and Weybridge are among the most sought after and prices can range from £400 to £600 per square foot.

In terms of capital values, our analysis shows that the Elmbridge is home to the highest number of properties valued above £1 million in the UK outside of London.

In the super-prime market, larger houses located on private estates including St Georges Hill and the Crown Estate mean it also has one of the highest proportions of £5 million-plus properties in the UK, behind only the London boroughs of Kensington and Chelsea, Westminster and Camden.

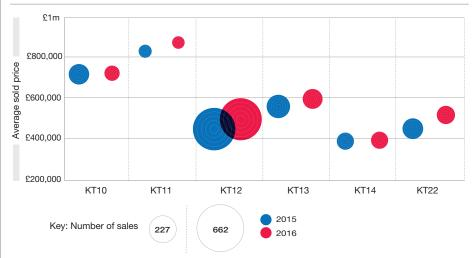
Elmbridge's strong track record of house price growth and the appeal and convenience of town centre living make it well positioned to benefit again this year. The primary drivers of the market are also unchanged with good local schooling and excellent transport links back to the capital and internationally remaining a key draw.

Furthermore, interest rates continue to be at record low levels with buyers, especially those with access to high levels of equity, able to take advantage of competitive fixed-term mortgage deals – which will continue to underpin sales.

FIGURE 3

Average sold prices and sales volumes by neighbourhood

Note: Variations in average sold prices between different time periods do not necessarily indicate price growth

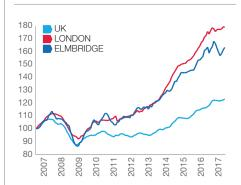


Source: Knight Frank Research

FIGURE 4

Elmbridge: Long-run price growth

Indexed 100 = Jan 2007

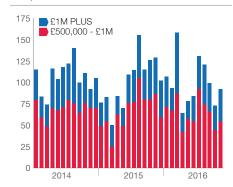


Source: Knight Frank Research

FIGURE 5

Elmbridge: Monthly sales volumes

£500.000+



Source: Knight Frank Research

Elmbridge in numbers

- The highest number of properties valued above £1m outside of London (9th overall including London Boroughs)
- The highest number of properties valued between £1m & £2m outside of London (11th overall)
- The highest number of properties valued between £2m & £5m outside of London (7th overall)
- The highest proportion of properties valued above £5m outside of London (4th overall)

Source: Knight Frank Research

RESIDENTIAL RESEARCH

Oliver Knight
Associate
+44 20 7861 5134
oliver.knight@knightfrank.com

KNIGHT FRANK SALES



COBHAM
Charles Davenport
Partner, Office Head
charles.davenport@
knightfrank.com
+44 19 3259 1602



ESHER
Alex Herman
Partner, Office Head
alex.herman@
knightfrank.com
+44 13 7246 0891



WEYBRIDGE

Adam Burlison

Partner, Office Head
adam.burlison@
knightfrank.com
+44 19 3254 8001



Important Notice

© Knight Frank LLP 2017 – This report is published for general information only and not to be relied upon in any way. Although high standards have been used in the preparation of the information, analysis, views and projections presented in this report, no responsibility or liability whatsoever can be accepted by Knight Frank LLP for any loss or damage resultant from any use of, reliance on or reference to the contents of this document. As a general report, this material does not necessarily represent the view of Knight Frank LLP in relation to particular properties or projects. Reproduction of this report in whole or in part is not allowed without prior written approval of Knight Frank LLP to the form and content within which it appears. Knight Frank LLP is a limited liability partnership registered in England with registered number OC305934. Our registered office is 55 Baker Street, London, W1U 8AN, where you may look at a list of members' names.