This report analyses the performance of single-unit rental properties in the existing home market in London between £250 and £5,000+ per week.

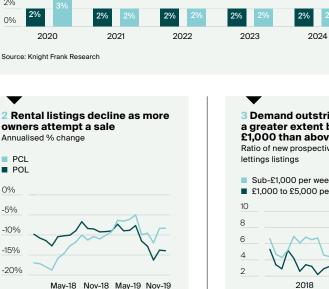
Prime London Lettings Index

Knight

PRIME CENTRAL LONDON INDEX ANNUAL CHANGE QUARTERLY CHANGE MONTHLY CHANGE **PRIME CENTRAL** 0.2% -0.1% 165.6 0.7% LONDON PRIME OUTER PRIME OUTER LONDON INDEX ANNUAL CHANGE QUARTERLY CHANGE MONTHLY CHANGE 171.2 0.4% -0.2% -0.1% LONDON Figure 1 - Knight Frank forecasts 1 Knight Frank five-year forecast cumulative rental value growth of 11% Annual % change in prime outer London and 10% in PCL PCL POL over the next five years. Increased private investment and public spending are 12% likely to stimulate tenant demand as the 10% economy strengthens but there will also 8% be downwards pressure on supply as 6% more meaningful house price inflation 4% returns to the sales market, prompting 2% more owners to sell. We expect this lack of 2% 2% 0% supply to have a more marked impact in 2020-2024 2020 2021 2022 2023 2024 lower-value lettings markets. cumulative growth Source: Knight Frank Research

Figure 2 — The number of new rental listings in prime central London declined 8% in the year to November compared to the previous 12 months. The decline in prime outer London was 14% over the same period. We would expect this trend to accelerate in 2020 in response to an anticipated bounce in the sales market.

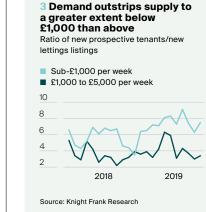
Figure 3 — The number of new prospective tenants per new rental listing was 7.5 in November for properties valued at less than £1,000 per week in PCL and POL, which is greater than a figure of 3.4 for properties valued between £1,000 and £4,000 per week, suggesting greater upwards pressure on rental values.



Source: Knight Frank Research

0%

December 2019



MACRO DATA

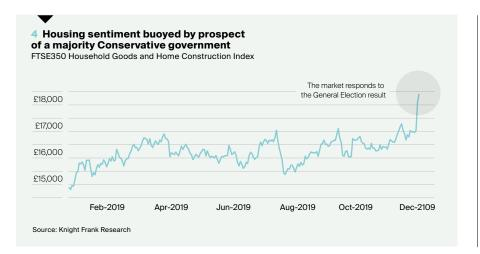


Figure 4 — Stock markets responded positively in the days following the General Election. Housebuilders were among the stocks that rose most sharply after the result became clear, underlining the anticipated positive impact on trading volumes in the property market from more political clarity. Shares in the Household Goods and Home Construction Index were 24% higher in mid-December than they were at the start of 2019.

PRIME CENTRAL LONDON PRICE GROWTH BY PRICE BAND, TIME PERIOD AND PROPERTY TYPE

	£250 - £500 PW	£500 - £750 PW	£750 - £1,000 PW	£1,000 - £1,500 PW	£1,500 - £2,000 PW	£2,000 + PW	FLAT	HOUSE
1 MONTH	0.4%	0.3%	-0.2%	-0.2%	-0.6%	-0.2%	0.0%	-0.3%
3 MONTHS	1.7%	1.2%	-0.2%	-0.3%	-0.7%	0.0%	0.2%	0.0%
6 MONTHS	2.7%	2.5%	0.0%	0.2%	-0.7%	0.3%	0.8%	0.5%
1 YEAR	4.2%	3.2%	0.2%	-0.5%	-2.3%	0.1%	1.1%	-0.2%
YTD	4.2%	3.2%	0.2%	-0.5%	-2.3%	0.1%	1.1%	-0.2%

PRIME OUTER LONDON PRICE GROWTH BY PRICE BAND, TIME PERIOD AND PROPERTY TYPE

	£250 - £500 PW	£500 - £750 PW	£750 - £1,000 PW	£1,000 - £1,500 PW	£1,500 - £2,000 PW	£2,000 + PW	FLAT	HOUSE
1 MONTH	0.0%	0.0%	0.1%	-0.2%	-0.1%	-0.7%	0.0%	-0.2%
3 MONTHS	0.0%	0.2%	0.0%	-0.6%	-0.1%	-0.8%	0.1%	-0.5%
6 MONTHS	0.6%	0.3%	0.4%	-0.7%	0.0%	-0.4%	0.4%	-0.3%
1 YEAR	1.5%	0.0%	0.4%	-0.5%	-0.6%	0.7%	0.6%	0.1%
YTD	1.5%	0.0%	0.4%	-0.5%	-0.6%	0.7%	0.6%	0.1%

Please get in touch with us

If you are a landlord or a tenant and would like some help or information, we would love to hear from you. Clientservices@knightfrank.com +44 20 3869 4758



Tom Bill

Head of London Residential Research +44 20 7861 1492 tom.bill@knightfrank.com

Gary Hall



Partner, Head of Lettings +44 20 7480 4474 gary.hall@knightfrank.com

Knight Frank Research Reports are available at knightfrank.com/research



Knight Frank Research provides strategic advice, consultancy services and forecasting to a wide range of clients worldwide including developers, investors, funding organisations, corporate institutions and the public sector. All our clients recognise the need for expert independent advice customised to their specific needs. Important Notice: © Knight Frank LLP 2018 This report is published for general information only and not to be relied upon in any way. Although high standards have been used in the preparation of the information, analysis, views and projections presented in this report, no responsibility or liability whatsoever can be accepted by Knight Frank LLP for any loss or damage resultant from any use of, reliance on or reference to the contents of this document. As a general report, this material does not necessarily represent the view of Knight Frank LLP in relation to particular properties or projects. Reproduction of this report in whole or in part is not allowed without prior written approval of Knight Frank LLP to the form and content within which it appears. Knight Frank LLP is a limited liability partnership registered in England with registered number OC305934. Our registered office is 55 Baker Street, London, W1U 8AN, where you may look at a list of members' names.