Cardiff Office Market

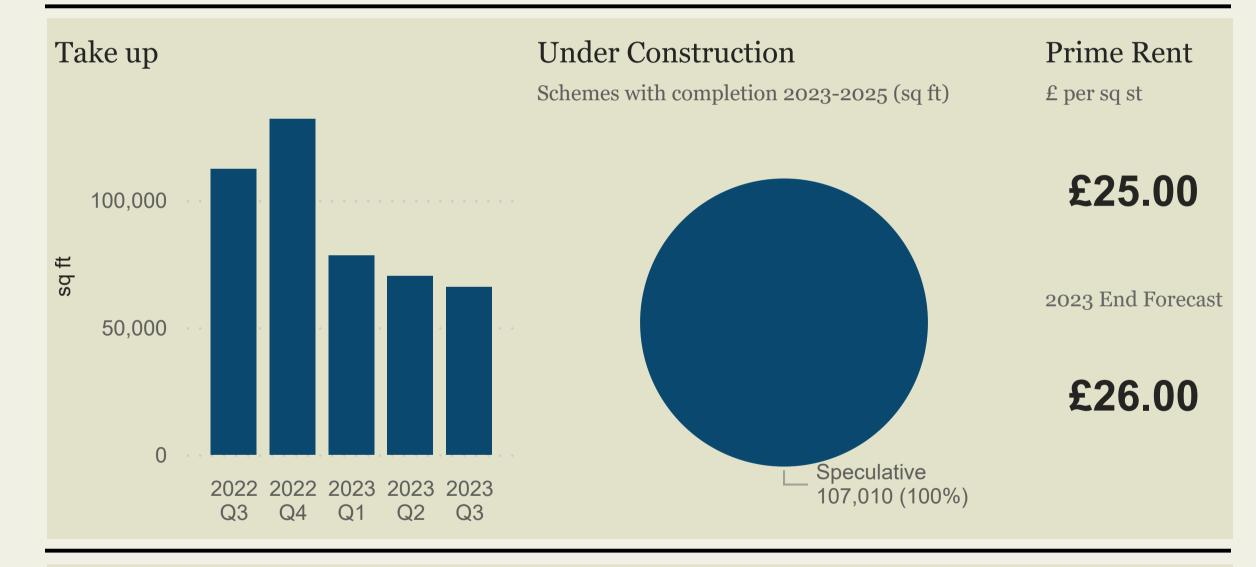
Q3 2023

Updated Quarterly, our dashboards provide a concise synopsis of activity in the UK regional office markets



Occupational

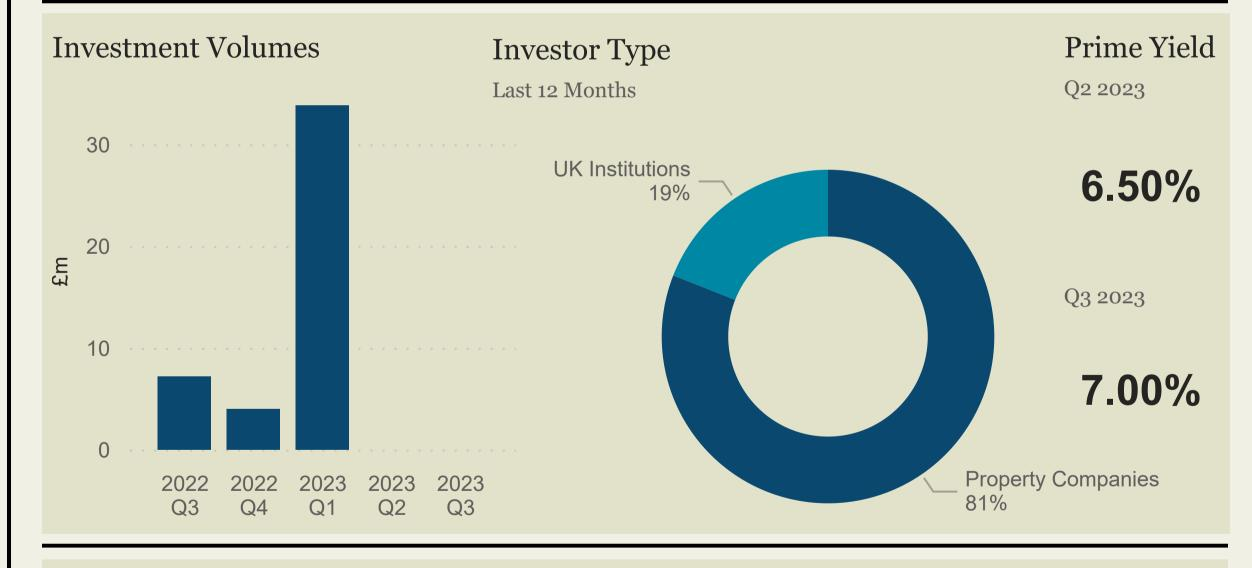
Demand Supply Grade A Number of Most Active Sector Take up Vacancy Rate Availability Deals sq ft sq ft Construction 17 12.8% 65,937 294,820 & Engineering



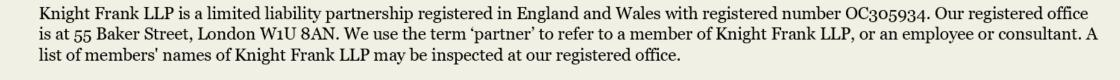


Investment

Activity			Yields		
Volumes £m	Qtr vs 10-Year Average	Number of Deals	Prime City Centre	Prime OOT	Forecast Total Return
£0	-	0	7.00%	8.00%	0.8% (PA 2023-2027)



Headline Building Price Purchaser Vendor
Transaction - - - - - -





Mark Sutton

+44 29 2044 0135

Partner, Cardiff Commercial

mark.sutton@knightfrank.com