Leeds Office Market

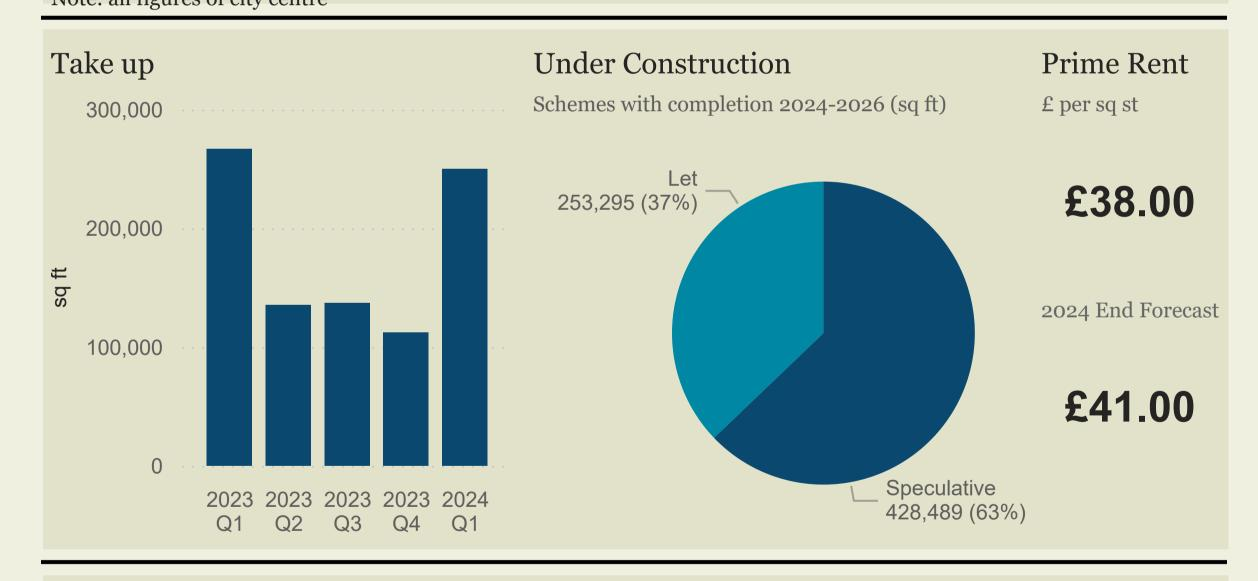
Q1 2024

Updated Quarterly, our dashboards provide a concise synopsis of activity in the UK regional office markets



Occupational

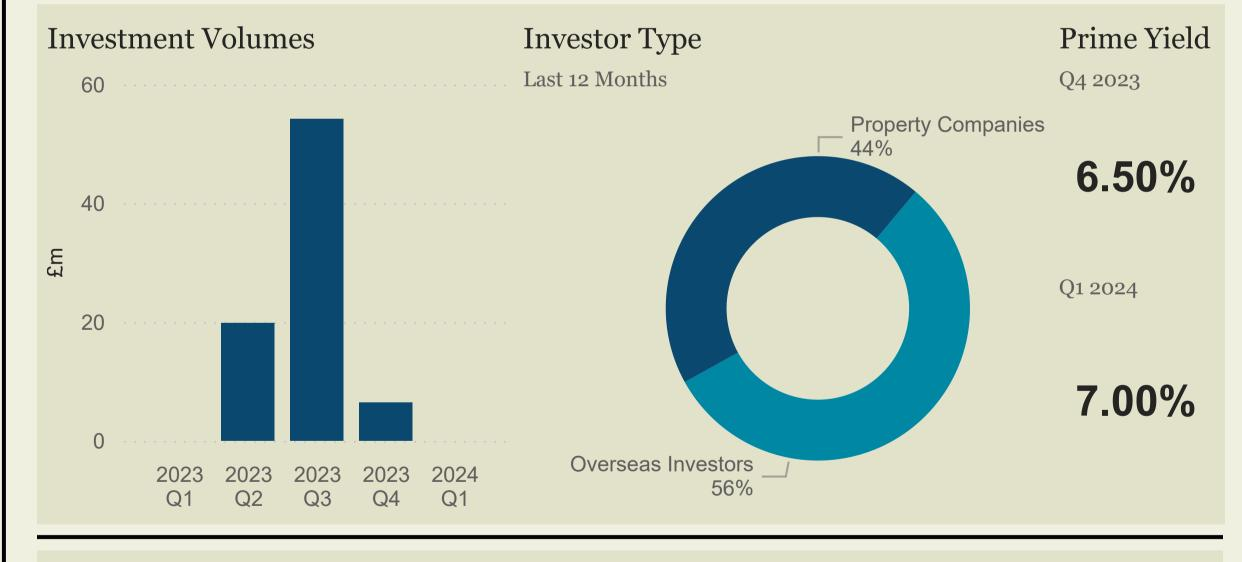
Demand		Supply		
Take up	Number of Deals	Most Active Sector	Grade A Availability	Vacancy Rate
249,984 Note: all figures of cit	30	Professional Services	sq ft 179,589	5.15%



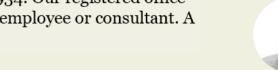
Headline	Building	Occupier	Rent (per sq ft)	Size (sq ft)
Transaction	West Village	QBE	£34.00	37,865

Investment

Activity			Yields		
Volumes £m	Qtr vs 10-Year Average	Number of Deals	Prime City Centre	Prime OOT	Forecast Total Return
£0.00	-	0	7.00%	7.75%	6.7% (PA 2024-2028)



Building Headline Price Purchaser Vendor Transaction



Henrie Westlake

+44 113 297 2413

Partner, Leeds, Commercial

henrie.westlake@knightfrank.com







