Leeds Office Market

Q2 2024

Demand

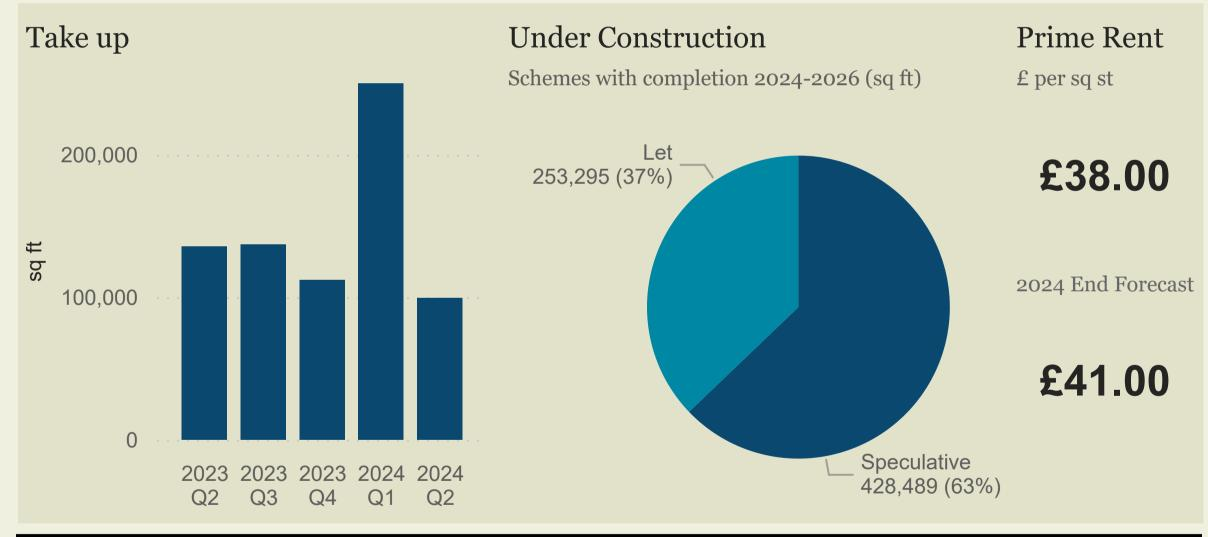
Updated Quarterly, our dashboards provide a concise synopsis of activity in the UK regional office markets

Sunnly



Occupational

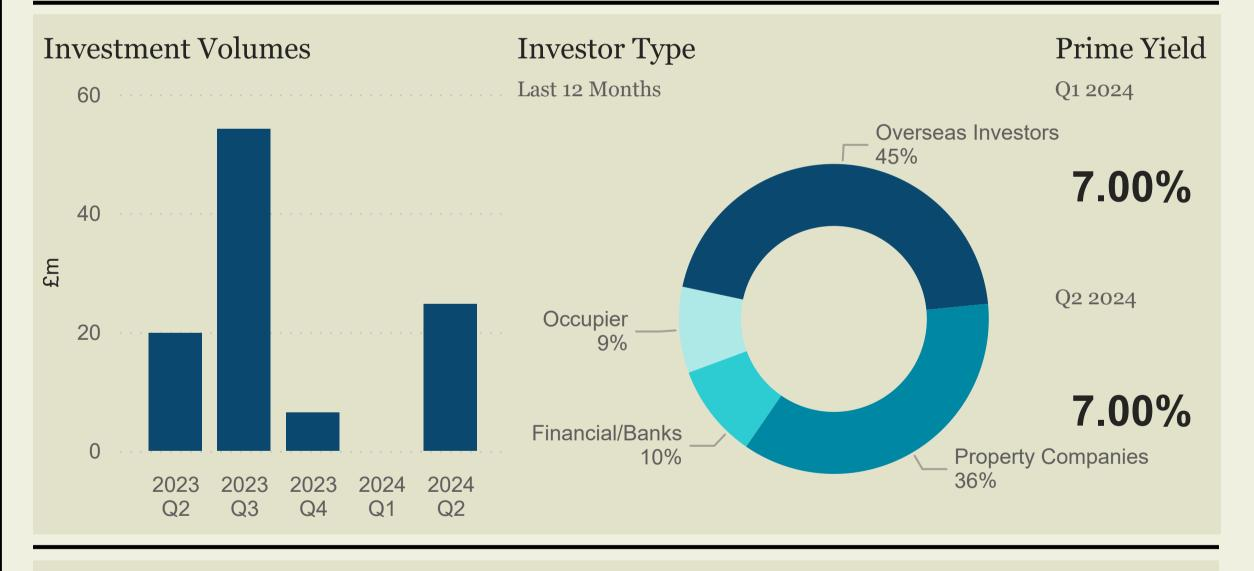
Demand			Supply	
Take up	Number of Deals	Most Active Sector	Grade A Availability	Vacancy Rate
99,348 Note: all figures of cit	23 v centre	Professional Services	sq ft 192,841	6.8%



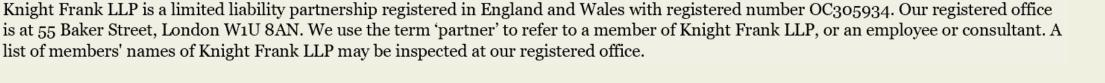
Headline Building Occupier Size (sq ft) Transaction	Tansaction	Joseph's Well	Leeds Teaching Hospitals NHS Trust	43,731
	Headline Transaction	Building	Occupier	Size (sq ft)

Investment

Activity			YIEIGS	Yields		
Volumes £m	Qtr vs 10-Year Average	Number of Deals	Prime City Centre	Prime OOT	Forecast Total Return	
£24.75	-57%	4	7.00%	7.75%	4.8% (PA 2024-2028)	



Headline Building Price Purchaser Vendor
Transaction
7 Park Row £8.35m Firefly Capital CBRE IM





Henrie Westlake

+44 113 297 2413

Partner, Leeds, Commercial

henrie.westlake@knightfrank.com



