



Availability currently 40% below the historical average

- Total vacant stock remained steady with a modest decline of 2.2% to record 371,863 sq m over the quarter, whilst on an annual basis vacancy has declined by 8.4%. Limited supply and strong tenant demand from 3PL and transport operators have been the key contributors.
- The Outer West and South West precincts continue to dominate vacant stock, accounting
 for 43% and 28% respectively of total available stock. The limited space available in the
 Inner West and South Sydney regions is due to constrained land supply and owners opting
 for residential re-developments.
- Absorption levels remained in line with the historical average with 147,609 sq m leased over the quarter and 552,395 sq m on an annual basis. Prime stock accounted for 79% of take up over the past 12 months, partly due to new developments and speculative stock coming to the market.
- The speculative market remains robust with 100,333 sq m leased over the past 12 months. With over 100,000 sq m of speculative developments earmarked for progression over the next 12 months we anticipate this to be well received by the market.



MARCO MASCITELLI Research Analyst

TABLE 1

Sydney Industrial Available Space 5,000m²+ as at April 2018

Precinct	Available Space m ²	No. of Buildings	Av Asking Rent \$/m² net	Change Past Qtr (m²)	Change Past Year (m²)	Buildir Prime %	ng Quality Secondary %
Outer West	159,547	17	105	3,230	-30,763	69	31
South West	105,800	11	110	-7,859	17,510	83	17
Inner West	85,294	9	122	-4,520	-3,302	72	28
South	21,222	3	177	908	-17,484	100	0
Total	371,863	40	116	-8,241	-34,039	76	24

FIGURE 1

April 2018 Available Space
'000sqm available space by quality

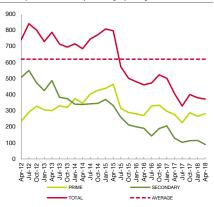


FIGURE 2

Speculative Stock

000m² - April 2012 to April 2018

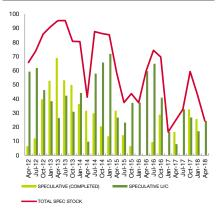


FIGURE 3

Sydney Industrial Take-up

'000sqm Est Take-up buildings (Excl D&C)



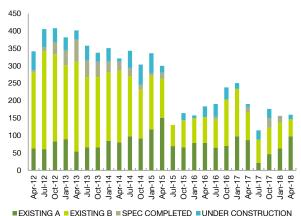
Source: Knight Frank Research
Source: Knight Frank Research
Source: Knight Frank Research

Outer West

- Vacant space currently totals 159,547 sq m, representing 43% of the total vacant stock.
- Over 50,000 sq m of speculative stock is anticipated to come online over the next six months, including Dexus' Quarry at Greystanes (c35,000sq m)
- Take-up in the precinct represented 49% of the total Sydney market take-up with 72,529 sq m leased. Mirvac's WH3 at Calibre Estate (20,000 sq m) leased to Pet Circle was the largest deal of the guarter.

FIGURE 4 **Outer West Available Space**

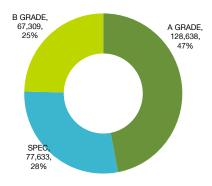
'000sqm space by type



■ EXISTING A ■ EXISTING B ■ SPEC COMPLETED ■ UNDER CONSTRUCTION

Source: Knight Frank Research

FIGURE 5 **Outer West Annual Take-up** 12 months to April 2018



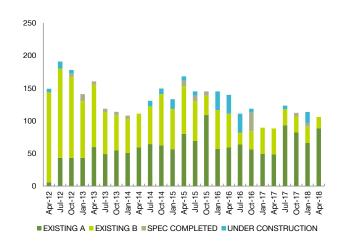
Source: Knight Frank Research

South West

- Available space decreased by 6.9% to measure 105,800 sq m, 20% below the historical average.
- Prime vacant stock dominates the precinct accounting for 83% of the available space.
- Take-up for the period totalled 42,072 sq m taking annual take-up to 134,305 sq m. Speculative take-up for the quarter represented over 50% of absorption for the period with 22,7000 sq m leased over three assets.
- Stockland's development at Ingleburn Logistics Park will see 36,850 sq m of speculative space added to the market in the next quarter.

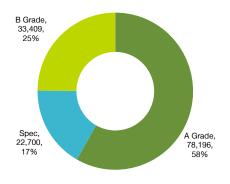
FIGURE 6 **South West Available Space**

'000sqm space by type



Source: Knight Frank Research

FIGURE 7 South West Annual Take-up 12 months to April 2018



Source: Knight Frank Research

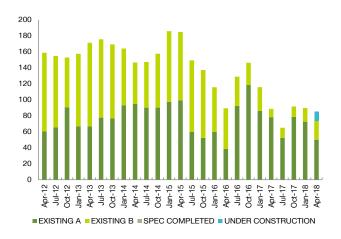




Inner West

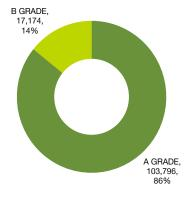
- Vacancy remains steady with 85,294 sq m available, well below the series average of 147,738 sq m.
- The first major speculative development in recent years is currently under construction at Charter Halls Building 4, 2 Hume Highway, Chullora comprising of 11,205 sq m.
- Take-up over the past 12 months has been concentrated with prime assets accounting for 86% of total take up or 103,796 sq m.
- Everfast recently leased 16,051 sq m at 457 Waterloo Road, Chullora making it the largest lease deal of the year.

FIGURE 8
Inner West Available Space
'000sqm space by type



Source: Knight Frank Research

FIGURE 9
Inner West Annual Take-up
12 months to April 2018

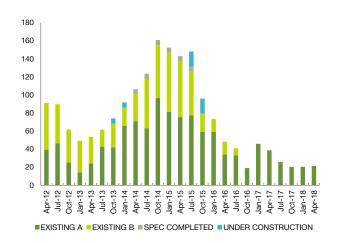


Source: Knight Frank Research

South

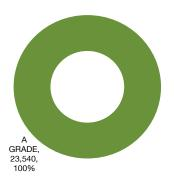
- Availability has remained steady over the past 12 months with a modest 21,222 sq m available across three buildings.
- Goodman's Unit 3, 1-3 Burrows Road, Alexandria (6,058 sq m) the only new asset to become available this quarter
- Whilst leasing activity has been subdued with only 23,540 sq m absorbed over the past 12 months this has been due to the lack of stock rather than the lack of demand.

FIGURE 10 **South Available Space**'000sqm space by type



Source: Knight Frank Research

FIGURE 11 **South Annual Take-up** 12 months to April 2018



Source: Knight Frank Research



RESEARCH & CONSULTING

Ben Burston

Group Director +61 2 9036 6756 Ben.Burston@au.knightfrank.com

Marco Mascitelli

Research Analyst +61 2 9036 6656 Marco.Mascitelli@au.knightfrank.com

Alex Pham

Associate Director +61 2 9036 6631 Alex.Pham@au.knightfrank.com

INDUSTRIAL

Matthew Lee

Senior Director—Head of NSW Industrial +61 2 9761 1874 Matthew.Lee@au.knightfrank.com

Peta Antoniou

Director - Industrial Sales and Leasing +61 2 9036 6749 Peta.Antoniou@au.knightfrank.com

Mark Silva

Director - Head of South Sydney Industrial +61 2 9036 6889 Mark.Silva@au.knightfrank.com

Terry Hassan

Director—Industrial Sales and Leasing +61 2 9733 0178 Terry.Hassan@au.knightfrank.com

NATIONAL

Tim Armstrong

Head of Industrial, Australia +61 2 9761 1871 Tim.Armstrong@au.knightfrank.com

Greg Russell

Head of Industrial Investments, Australia +61 7 3246 8804 Greg.Russell@au.knightfrank.com

VALUATIONS

Lachlan Graham

Divisional Director +61 2 9028 1132 Lachlan.Graham@au.knightfrank.com

Methodology:

This analysis collects and tabulates data detailing vacancies within industrial properties across all of the Brisbane Industrial Property Market. The analysis only includes building vacancies which meet the following criteria. 1. The sample data includes buildings with a minimum floor area of 3,000sqm. 2. Buildings are categorized into the below three types of leasing options. A) Existing Buildings – existing buildings for lease. B) Speculative Buildings – buildings for lease which have been speculatively constructed and although have reached practical completion, still remain vacant. C) Spec. Under Construction – buildings for lease which are being speculatively constructed and will be available for occupation within 12 months.

Knight Frank Research provides strategic advice, consultancy services and forecasting to a wide range of clients worldwide including developers, investors, funding organisations, corporate institutions and the public sector. All our clients recognise the need for expert independent advice customised to their specific needs.

RECENT MARKET-LEADING RESEARCH PUBLICATIONS



Sydney CBD Office Market Overview



Brisbane Investment Environment March 2018



Student Housing 2018



Active Capital 2017

Knight Frank Research Reports are available at KnightFrank.com.au/Research

Important Notice

March 2018

© Knight Frank Australia Pty Ltd 2018 – This report is published for general information only and not to be relied upon in any way. Although high standards have been used in the preparation of the information, analysis, views and projections presented in this report, no responsibility or liability whatsoever can be accepted by Knight Frank Australia Pty Ltd for any loss or damage resultant from any use of, reliance on or reference to the contents of this document. As a general report, this material does not necessarily represent the view of Knight Frank Australia Pty Ltd in relation to particular properties or projects. Reproduction of this report in whole or in part is not allowed without prior written approval of Knight Frank Australia Pty Ltd to the form and content within which it appears.



