



FOREWORD

With the result of the EU referendum surprising most, the UK, as we move into the second half of the year, finds itself in uncharted territory. The initial market shock will pass quickly; we will learn of the full impact much further ahead. For now, the UK's decision to leave the EU will undoubtedly lead to a prolonged period of uncertainty.

Amid the turmoil, it is useful to remember that concern stemming from the prospect of a Brexit has been a factor in property decisions all year. Yet, some significant leasing and investment transactions have still completed. Speculative development schemes have been progressed. Fundamentally, the South East office market has being performing well despite the threat.

On the occupier side, interest in the South East has been strong, especially for new and good quality space. This has meant that total take-up in H1 is well ahead of both the equivalent period in 2015 and the long-term average at mid-year. Principally, large-scale regeneration, led by infrastructure improvement, has continued to widen the appeal of the region to potential occupiers. This 'place-making' investment will continue regardless of Brexit.

The number of office investment deals completed in 2016 has been low, clearly affected by concern over the EU referendum. Nonetheless, the £563m sale of Green Park in Q2, which follows the £330m purchase of the SEGRO office portfolio in Q1, demonstrates a continued appetite for investment opportunities in the South East. Interestingly, foreign buyers bought both. With the value of sterling falling sharply following the EU referendum, the favourable relative price of assets could provide a stimulus for further overseas interest.

In the coming months, both occupier and investor sentiment will become clearer. The suspension of open-ended fund redemptions has been the first real example of a negative effect post the vote. Whilst this situation has since stabilised, it is too early to discount further market volatility. Realisation, of course, is very different to threat.



EMMA GOODFORD

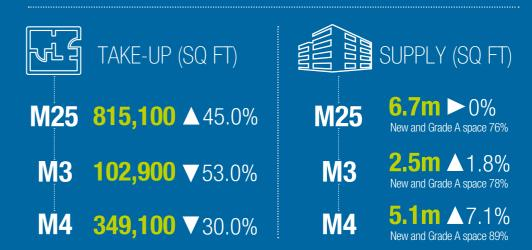
Partner, Head of National Offices

MARKET IN BRIEF Q2 2016

SOUTH EAST TAKE-UP

882,000sq ft

V 9%*



SOUTH EAST TRANSACTION VOLUME £986m





5.25% rime Net Initial Yield S



£563m Sale price of Green Park Largest transaction since 2013



19% Buyers from the UK





"Whilst Brexit will cause a short term market shock, opportunities will doubtless be created for both occupiers and landlords."

EMMA GOODFORD

Partner, Head of National Offices

OCCUPIER MARKET

South East take-up at mid-year is 15% higher than recorded for the same period of 2015. Despite several large development schemes completing availability has stayed 19%-29% below the long-term average.

Demand and Take-up

Following a dip in occupier activity in Q1 2016, office take-up in the M25 increased by 45% in Q2 to 815,100 sq ft. The 148,275 sq ft letting to Ocado at Hatfield Business Park supported the rise, with the deal representing the largest lease taken in the M25 catchment since 2012. The increase in Q2 meant that at mid-year, total take-up for 2016 reached 1.4m sq ft, the highest recorded for an H1 period since 2008.

In the M4, total take-up fell by 30% in Q2 to 349,100 sq ft. Nonetheless, this combined with a strong first quarter meant that take-up at mid-year reached 845,600 sq ft, 76% higher than recorded over the equivalent period in 2015. Most notably, the largest transaction in the M4 during Q2 was the 85,000 sq ft lease

taken by technology firm Amadeus at Heathrow Business Park. This meant that the technology sector represents 36% of M4 take-up in H1 2016.

In the M3, take-up fell by 52.6% guarteron-quarter with 102,900 sq ft let in Q2. As a result, M3 take-up at mid-vear is 44% less than registered during the first six months of 2015. The largest transaction of Q2 was the letting of 20,400 sq ft to Pharmaceutical firm Mallinckrodt at Lotus Park in Staines. Interestingly, activity in Staines represents 23% of all take-up in the M3 region in 2016, continuing the upturn in occupier activity noted in 2015. The completion of 261,000 sq ft of new space in the past two years has supported the rise, thus serving to highlight the draw of new quality space to occupiers.

Availability

Despite 181,700 sq ft of new speculative space reaching practical completion during Q2, availability in the M25 was unchanged at 6.7m sq ft. This meant that supply remains 29% below the 10-year average and 9% lower than at the same point in 2015.

In the M4, the completion of 416,600 sq ft of new speculative space meant that the vacancy rate increased to 7.2% during Q2. Nonetheless, overall supply levels are 19% below the 10-year average.

Similarly, overall availability in the M3 recorded a small increase (1.8%) in Q2 to reach 2.5m sq ft at quarter end. Availability in the M3 catchment remains 23% below the 10-year average.

Across the markets (M25, M3, M4) a total of 3.2m sq ft of speculative space is set for delivery by the end of 2017. The majority (1.9m sq ft) is expected to reach practical completion before the end of 2016.

Comparison to the 10-year average

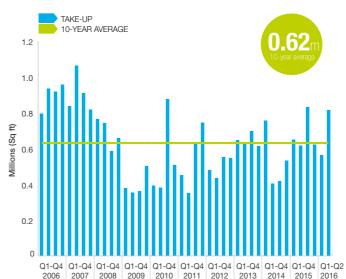


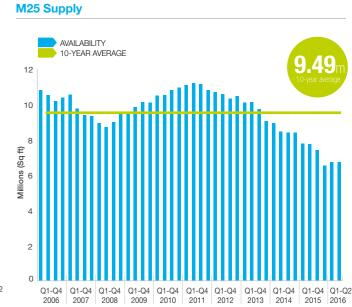


FIGURE 2









Key leasing transactions Q2 2016

ADDRESS	OCCUPIER	SIZE (SQ FT)	RENT (PSF)
1 & 2 Hatfield Business Park, Hatfield	Ocado	148,275	£21.20
World Business Centre, Heathrow	Amadeus	85,000	£28.25
8 Bedford Park, Croydon	Superdrug	51,975	£26.50
Red Central, Redhill	Black & Veatch	22,300	£23.50
3 Lotus Park (2nd flr), Staines	Mallinckrodt	20,400	£34.50

Source for all charts: Knight Frank Research



DEMAND



Active named demand



TMT
Represented 22%
of take-up in H1 2016

Pharmaceutical & Healthcare Represented 8% of take-up in H1 2016

Public Sector
Represented 2%
of take-up in H1 2016

Construction & Engineering
Represented 11%
of take-up in H1 2016

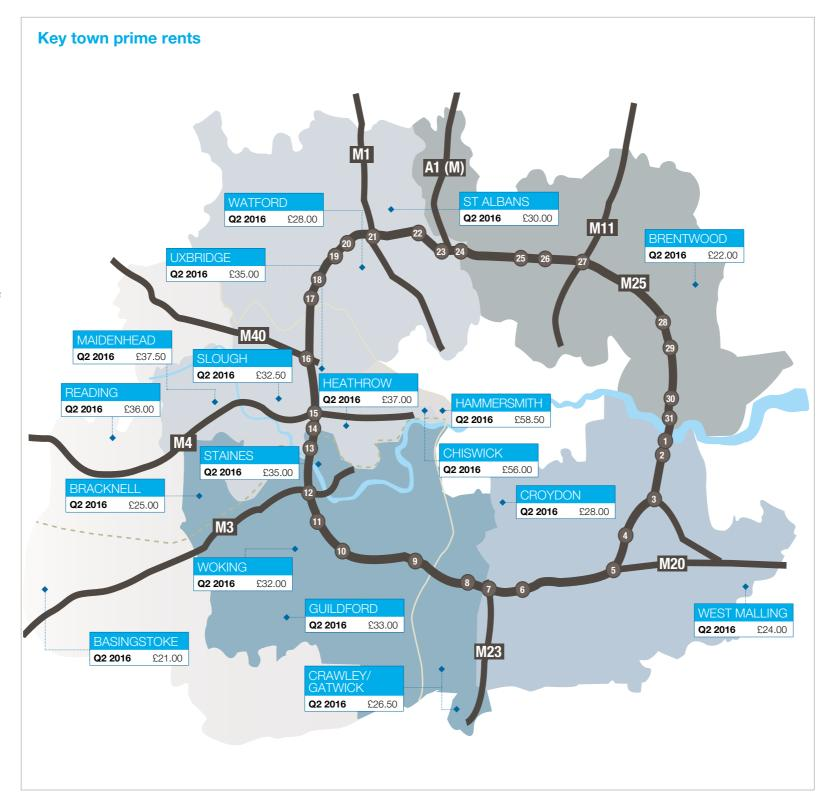
Manufacturing & FMCGs
Represented 3%
of take-up in H1 2016

Energy & Utilities
Represented 1%
of take-up in H1 2016

Other
Represented 3%
of take-up in H1 2016



Source for all charts: Knight Frank Research



DEVELOPMENT



*Pre-let and speculative

Speculative completions in the South East





Speculative Development (sq ft) Due to complete before the end of 2017



M3 0.6m



Rent assumes a new building let on a 10-year lease.





"We expect to see a continued flight to quality and long income opportunities as the market once again focusses on property fundamentals."

TIM SMITHER
Partner, Head of National
Offices Investment

INVESTMENT MARKET

With a 'wait and see' mentality prevailing ahead of the EU referendum, activity in the M25 office investment market in Q2 was muted.

Investment volumes increased, principally due to the sale of Green Park to Mapletree, which accounted for circa 57% of the quarter's transaction volumes. As such, Q2 turnover was twice that of Q1 at £986m. However, excluding this significant transaction, volumes were 16% down on the 10-year quarterly average, primarily because of 'Brexit' concerns.


Tellingly, the total number of transactions in Q2 was well below the long-term average of 25 per quarter, with only 15 transactions completing. Notably, the acquisition of Green Park, the landmark office park in Reading, by Singaporean sovereign wealth fund Mapletree is the second largest transaction on record in the market. The transaction demonstrates continued overseas interest in the M25 market.

Conversely, the majority of UK investors have assumed a more cautious outlook, explaining the below average number of transactions for this quarter.

The decision by a number of fund managers, following the vote, to close their open-ended funds has been well documented and its publicity has fuelled negative sentiment. With the situation now settling, and some transactions concluding, buyers are looking to take advantage of pricing corrections.

Demand remains strongest from overseas investors, benefiting from the falling value of the pound, particularly US Dollar denominated funds. Long income remains particularly attractive due to the continued low interest rate environment and as such, we expect pricing to remain robust for longer leases, especially to strong covenants.

As post-Brexit transactions complete and subsequently provide more clarity on pricing, we expect an increase in stock levels in H2. As such, investment volumes are set to improve and will exceed £2bn for the year, ahead of the long-term average for the market.



Change 12 months (Q2 2015 - Q2 2016)

24%
Transaction volume

37% Mean lot size 25bps Prime NIY



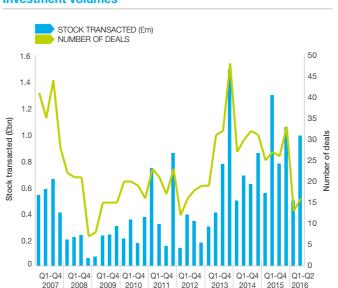
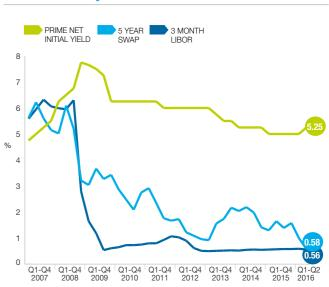


FIGURE 4 Prime net initial yield & finance



Key investment transactions Q2 2016

BUILDING	SIZE (SQ FT)	PRICE	NET INITIAL YIELD	VENDOR	PURCHASER
Green Park, Reading	1,400,000	£563.00	Undisclosed	Oxford Properties	Mapletree
184 Shepherds Bush Road, Hammersmith	118,845	£97.15	4.60%	Precis Holdings	Alduwaliya
3M Headquarters, Bracknell	184,330	£77.00	6.94%	Aprirose	Greenridge
200 Hammersmith Road, Hammersmith	66,280	£59.15	4.69%	BP Pension Fund	Royal London
King's Court, Woking	81,954	£41.75	5.75%	Lamron Estates / SJR Properties	Royal London

Source for all charts: Knight Frank Research



EAST MEETS WEST



Stretching 60 miles and scheduled to stop at 40 stations, the Elizabeth line will transform travel across London and the South East. The line will drive growth in the local economies it serves, boosting employment and supporting property development across the spectrum.

READING



UNDER CONSTRUCTION KEY DEAL 2016 **593,117** sq ft





Thales 111.000 sq ft at Green Park



OPINION

The transformation of Reading continues at pace. The town, already the largest office market on the Elizabeth line outside of Central London, will see just short of 600,000 sq ft of new office space delivered over the next 24 months. This will complement the on-going major infrastructure and amenity improvements adding further to the appeal of the town. With organisations continuing to move functions away from Central London, Reading looks set to benefit.

MAIDENHEAD



UNDER CONSTRUCTION KEY DEAL 2016

TAKE-UP **63,609** sq ft 10-YR HALF YEARLY AVERAGE **56,592** sq ft



AVAILABILITY

525,541 sq ft

Maidenhead has led the way with the best rent achieved along the Elizabeth line outside of Greater London. The town desperately needs The Landings development to progress in the town centre to make the town more attractive to London occupiers. Having said that, Maersk have decided to relocate additional employees from Central London on the back of the Elizabeth line offer. An injection of good quality retail, amenity and housing would boost the appeal of the town further.

SLOUGH



UNDER CONSTRUCTION KEY DEAL 2016 **377,273** sq ft



TAKE-UP **131,730** sq ft 10-YR HAI F YFARI Y AVFRAGE **66,545** sq ft



AVAILABILITY **441,592** sq ft

Thames Motor Group

OPINION

Slough is experiencing a transformation similar to that of Reading. The town has never really had a 'town centre' office offer and the developments close to the station will significantly change the town. New office developments, amenity improvements and crucially a journey time of 33 minutes to Bond Street will increase occupier interest. The presence of a high number of digital infrastructure companies on Slough Trading Estate will be particularly attractive to creative industry occupiers.

HEATHROW



UNDER CONSTRUCTION KEY DEAL 2016 **336,530** sq ft



TAKE-UP **103,964** sq ft 10-YR HAI F YFARI Y AVFRAGE **91,351**sq ft



AVAILABILITY **521,007** sq ft

85,000 sq ft pre-let at World

Amadeus

Business Centre

The Pearce Building

OPINION

The Elizabeth line will significantly improve links between Heathrow and a number of central London stations. Bath Road and Stockley Park make up the main areas of the Heathrow market with the latter, due to its proximity to the airport, attracting significant interest from foreign companies. A number of high quality development schemes are underway which should draw additional occupier attention.

CONTACTS

National Offices



EMMA GOODFORD Partner **Head of National Offices** +44 20 7861 1144 emma.goodford@knightfrank.com



RYAN DEAN **Partner National Offices** +44 20 7861 1672 ryan.dean@knightfrank.com



ASHLEY DREWETT Partner **National Offices** +44 20 7861 1156 ashley.drewett@knightfrank.com



RODDY ABRAM Partner **National Offices** roddy.abram@knightfrank.com



WILL FOSTER Partner **National Offices** +44 20 7861 1293 will.foster@knightfrank.com

Capital Markets



TIM SMITHER Partner **Head of National** Offices Investment +44 20 7861 1277 tim.smither@knightfrank.com



SIMON RICKARDS Partner +44 20 7861 1158 simon.rickards@knightfrank.com



RICHARD CLAXTON Partner +44 20 7861 1221 richard.claxton@knightfrank.com

Research



DR LEE ELLIOTT Partner **Head of Commercial** Research +44 20 7861 5008 lee.elliott@knightfrank.com




DARREN MANSFIELD **Associate** +44 20 7861 1246 darren.mansfield@knightfrank.com

TECHNICAL NOTE

- Knight Frank defines the M4 market as extending from Hammersmith, west to Newbury, incorporating Uxbridge and High Wycombe to the north and Staines and Bracknell to the south. Reading is also included. Existing built office stock in the M4 market totals 72m sq ft.
- The M3 market incorporates the main South West London boroughs and encompasses Leatherhead, Guildford and Basingstoke extending north to the M4 boundary described above. Farnborough and Camberley are also included. Existing built office stock in the M3 market totals 42.0m sq ft.
- The figures in this report relate to the availability of built, up-and-ready office/B1 accommodation within the M25 market. Vacant premises and leased space which is being actively marketed are included.
- The market definition used, shown in the map on page 3, is based on Local Authority District boundaries.
- All floorspace figures are given on a net internal area basis (as defined by the RICS).
- A minimum 10,000 sq ft (net) cut-off has been employed throughout. Major and minor refurbishment have been
 treated as new and second-hand respectively. Data is presented on a centre and quadrant basis. Classification by
 centre relates to the locational details contained within the marketing material for available properties. Classification
 in this manner is clearly somewhat arbitrary. Vacancy rate data is based on a total M25 stock measure of 132m sq ft
 (net), an M4 market stock of 72m sq ft (net) and an M3 market stock of 42.0m sq ft (net).
- Second-hand floorspace has been sub-divided into A and B grade accommodation, reflecting high and low quality respectively. Whilst subjective, this categorisation is based on an assessment of each property's age, specification, location and overall attractiveness.
- The South East is defined as the market area shown in the map on pages 6 & 7.
- Pre-let = The letting of proposed schemes not yet under construction and those let during the construction process.
- All data presented is correct as at June 30th 2016.
- Front Cover: 5 The Square, Stockley Park

Knight Frank Commercial Research provides strategic advice, consultancy services and forecasting to a wide range of clients worldwide including developers, investors, funding organisations, corporate institutions and the public sector. All our clients recognise the need for expert independent advice customised to their specific needs.

RECENT MARKET-LEADING RESEARCH PUBLICATIONS



Global Cities The 2016 Report



Central London Quarterly Q2 2016



Specialist Property Report 2016



Important Notice

© Knight Frank LLP 2016 - This report is published for general information only and not to be relied upon in any way. Although high standards have been used in the preparation of the information, analysis, views and projections presented in this report, no responsibility or liability whatsoever can be accepted by Knight Frank LLP for any loss or damage resultant from any use of, reliance on or reference to the contents of this document. As a general report, this material does not necessarily represent the view of Knight Frank LLP in relation to particular properties or projects. Reproduction of this report in whole or in part is not allowed without prior written approval of Knight Frank LLP to the form and content within which it appears. Knight Frank LLP is a limited liability partnership registered in England with registered number OC305934. Our registered office is 55 Baker Street, London, W1U 8AN, where you may look at a list of members' names.



